

# Full wwPDB X-ray Structure Validation Report (i)

#### Apr 2, 2025 – 05:58 AM EDT

PDB ID : 8Z8Q / pdb 00008z8q

Title : Crystal structure of 2'-dG riboswitch

Authors: Liao, W.; Ren, Y.; Huang, L.

Deposited on : 2024-04-22

Resolution : 3.01 Å(reported)

This is a Full wwPDB X-ray Structure Validation Report for a publicly released PDB entry.

We welcome your comments at validation@mail.wwpdb.org
A user guide is available at
https://www.wwpdb.org/validation/2017/XrayValidationReportHelp
with specific help available everywhere you see the (i) symbol.

The types of validation reports are described at http://www.wwpdb.org/validation/2017/FAQs#types.

The following versions of software and data (see references (1)) were used in the production of this report:

Mol Probity : 4.02b-467

Mogul : 2022.3.0, CSD as543be (2022)

Xtriage (Phenix) : 2.0rc1

EDS : FAILED

buster-report : 1.1.7 (2018)

Percentile statistics : 20231227.v01 (using entries in the PDB archive December 27th 2023)

Ideal geometry (proteins) : Engh & Huber (2001) Ideal geometry (DNA, RNA) : Parkinson et al. (1996)

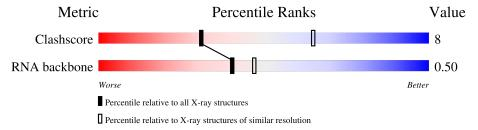
Validation Pipeline (wwPDB-VP) : 2.42

# 1 Overall quality at a glance (i)

The following experimental techniques were used to determine the structure: X- $RAY\ DIFFRACTION$ 

The reported resolution of this entry is 3.01 Å.

Percentile scores (ranging between 0-100) for global validation metrics of the entry are shown in the following graphic. The table shows the number of entries on which the scores are based.



| Metric       | Whole archive $(\# \mathrm{Entries})$ | $\begin{array}{c} {\rm Similar\ resolution} \\ (\#{\rm Entries},{\rm resolution\ range}(\mathring{\rm A})) \end{array}$ |
|--------------|---------------------------------------|---|
| Clashscore   | 180529                                | 3300 (3.04-3.00)  |
| RNA backbone | 3690                                  | 1049 (3.24-2.80)  |

The table below summarises the geometric issues observed across the polymeric chains and their fit to the electron density. The red, orange, yellow and green segments of the lower bar indicate the fraction of residues that contain outliers for >=3, 2, 1 and 0 types of geometric quality criteria respectively. A grey segment represents the fraction of residues that are not modelled. The numeric value for each fraction is indicated below the corresponding segment, with a dot representing fractions <=5%

Note EDS failed to run properly.

| Mol | Chain | Length | Quality of chain |     |       |  |
|-----|-------|--------|------------------|-----|-------|--|
| 1   | A     | 71     | 48%              | 35% | 14% • |  |
| 1   | В     | 71     | 52%              | 37% | 8% •  |  |



## 2 Entry composition (i)

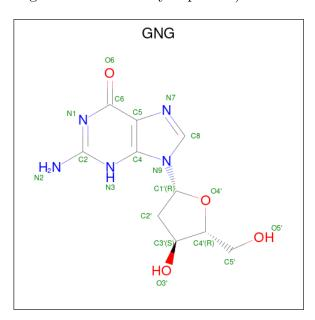
There are 2 unique types of molecules in this entry. The entry contains 2960 atoms, of which 0 are hydrogens and 0 are deuteriums.

In the tables below, the ZeroOcc column contains the number of atoms modelled with zero occupancy, the AltConf column contains the number of residues with at least one atom in alternate conformation and the Trace column contains the number of residues modelled with at most 2 atoms.

• Molecule 1 is a RNA chain called RNA (71-MER).

| Mol | Chain | Residues | Atoms |     |     | ZeroOcc | AltConf | Trace |   |   |
|-----|-------|----------|-------|-----|-----|---------|---------|-------|---|---|
| 1   | Λ     | 60       | Total | С   | N   | О       | Р       | 0     | 0 | 0 |
| 1   | A     | 69       | 1461  | 656 | 254 | 482     | 69      | U     | U | U |
| 1   | D     | 69       | Total | С   | N   | О       | Р       | 0     | 0 | 0 |
| 1   | D     | 09       | 1461  | 656 | 254 | 482     | 69      | 0     | 0 | U |

• Molecule 2 is 2'-DEOXY-GUANOSINE (CCD ID: GNG) (formula:  $C_{10}H_{13}N_5O_4$ ) (labeled as "Ligand of Interest" by depositor).



| Mol | Chain | Residues | Atoms                    | ZeroOcc | AltConf |
|-----|-------|----------|--------------------------|---------|---------|
| 2   | A     | 1        | Total C N O<br>19 10 5 4 | 0       | 0       |
| 2   | В     | 1        | Total C N O<br>19 10 5 4 | 0       | 0       |

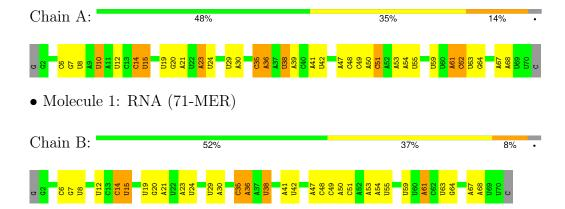


# 3 Residue-property plots (i)

These plots are drawn for all protein, RNA, DNA and oligosaccharide chains in the entry. The first graphic for a chain summarises the proportions of the various outlier classes displayed in the second graphic. The second graphic shows the sequence view annotated by issues in geometry. Residues are color-coded according to the number of geometric quality criteria for which they contain at least one outlier: green = 0, yellow = 1, orange = 2 and red = 3 or more. Stretches of 2 or more consecutive residues without any outlier are shown as a green connector. Residues present in the sample, but not in the model, are shown in grey.

Note EDS failed to run properly.

• Molecule 1: RNA (71-MER)





## 4 Data and refinement statistics (i)

EDS failed to run properly - this section is therefore incomplete.

| Property                                | Value   | Source    |
|---|---|-----------|
| Space group                             | P 1   | Depositor |
| Cell constants                          | 44.73Å $51.27$ Å $52.48$ Å                        | Depositor |
| a, b, c, $\alpha$ , $\beta$ , $\gamma$  | $113.83^{\circ}$ $114.99^{\circ}$ $90.05^{\circ}$ | Depositor |
| Resolution (Å)                          | 27.34 - 3.01                                      | Depositor |
| % Data completeness                     | 93.6 (27.34-3.01)                                 | Depositor |
| (in resolution range)                   |   | •         |
| $R_{merge}$                             | (Not available)                                   | Depositor |
| $R_{sym}$                               | (Not available)                                   | Depositor |
| $< I/\sigma(I) > 1$                     | 1.78  (at  3.00Å)                                 | Xtriage   |
| Refinement program                      | PHENIX 1.20.1_4487, PHENIX 1.20.1_4487            | Depositor |
| $R, R_{free}$                           | 0.317 , $0.327$                                   | Depositor |
| Wilson B-factor $(Å^2)$                 | 40.0  | Xtriage   |
| Anisotropy                              | 1.525   | Xtriage   |
| L-test for twinning <sup>2</sup>        |   |           |
| Estimated twinning fraction             | 0.370  for h,-k,-h-l                              | Xtriage   |
| Total number of atoms                   | 2960  | wwPDB-VP  |
| Average B, all atoms $(\mathring{A}^2)$ | 110.0   | wwPDB-VP  |

Xtriage's analysis on translational NCS is as follows: The largest off-origin peak in the Patterson function is 17.92% of the height of the origin peak. No significant pseudotranslation is detected.

<sup>&</sup>lt;sup>2</sup>Theoretical values of <|L|>,  $< L^2>$  for acentric reflections are 0.5, 0.333 respectively for untwinned datasets, and 0.375, 0.2 for perfectly twinned datasets.



 $<sup>^1 {\</sup>rm Intensities}$  estimated from amplitudes.

## 5 Model quality (i)

## 5.1 Standard geometry (i)

Bond lengths and bond angles in the following residue types are not validated in this section: GNG

The Z score for a bond length (or angle) is the number of standard deviations the observed value is removed from the expected value. A bond length (or angle) with |Z| > 5 is considered an outlier worth inspection. RMSZ is the root-mean-square of all Z scores of the bond lengths (or angles).

| Mol   | Chain | Bond | Bond lengths |      | ond angles    |
|-------|-------|------|--------------|------|---------------|
| IVIOI | Chain | RMSZ | # Z  > 5     | RMSZ | # Z  > 5      |
| 1     | A     | 0.29 | 0/1633       | 0.96 | 7/2539 (0.3%) |
| 1     | В     | 0.26 | 0/1633       | 0.86 | 0/2539        |
| All   | All   | 0.27 | 0/3266       | 0.91 | 7/5078 (0.1%) |

There are no bond length outliers.

All (7) bond angle outliers are listed below:

| Mol | Chain | Res | Type | Atoms     | $\mathbf{Z}$ | $Observed(^o)$ | $Ideal(^{o})$ |
|-----|-------|-----|------|-----------|--------------|----------------|---------------|
| 1   | A     | 10  | U    | N1-C2-O2  | 8.21         | 128.55         | 122.80        |
| 1   | A     | 62  | С    | N3-C4-C5  | -7.33        | 118.97         | 121.90        |
| 1   | A     | 62  | С    | C5-C4-N4  | 7.15         | 125.21         | 120.20        |
| 1   | A     | 62  | С    | C2-N3-C4  | 6.67         | 123.24         | 119.90        |
| 1   | A     | 10  | U    | N3-C2-O2  | -6.18        | 117.87         | 122.20        |
| 1   | A     | 10  | U    | C2-N1-C1' | 5.56         | 124.37         | 117.70        |
| 1   | A     | 62  | С    | C6-N1-C1' | 5.28         | 127.13         | 120.80        |

There are no chirality outliers.

There are no planarity outliers.

### 5.2 Too-close contacts (i)

In the following table, the Non-H and H(model) columns list the number of non-hydrogen atoms and hydrogen atoms in the chain respectively. The H(added) column lists the number of hydrogen atoms added and optimized by MolProbity. The Clashes column lists the number of clashes within the asymmetric unit, whereas Symm-Clashes lists symmetry-related clashes.

| Mol | Chain | Non-H | H(model) | H(added) | Clashes | Symm-Clashes |
|-----|-------|-------|----------|----------|---------|--------------|
| 1   | A     | 1461  | 0        | 736      | 20      | 1            |
| 1   | В     | 1461  | 0        | 737      | 17      | 1            |

Continued on next page...



Continued from previous page...

| Mol | Chain | Non-H | H(model) | H(added) | Clashes | Symm-Clashes |
|-----|-------|-------|----------|----------|---------|--------------|
| 2   | A     | 19    | 0        | 13       | 4       | 0            |
| 2   | В     | 19    | 0        | 13       | 1       | 0            |
| All | All   | 2960  | 0        | 1499     | 36      | 2            |

The all-atom clashscore is defined as the number of clashes found per 1000 atoms (including hydrogen atoms). The all-atom clashscore for this structure is 8.

All (36) close contacts within the same asymmetric unit are listed below, sorted by their clash magnitude.

| Content   | Atom-1       | Atom-2           | Interatomic  | Clash       |
|---|--------------|------------------|--|-------------|
| 1:B:29:U:H2'         1:B:30:A:C8         2.34         0.61           1:A:63:U:H2'         1:A:64:G:H8         1.65         0.60           1:A:10:U:C2         2:A:101:GNG:C8         2.81         0.59           1:B:20:G:H2'         1:B:21:A:C8         2.38         0.59           1:A:48:C:H2'         1:A:49:C:C6         2.37         0.59           1:A:20:G:H2'         1:A:21:A:C8         2.39         0.57           1:A:29:U:H2'         1:A:30:A:C8         2.38         0.57           1:B:48:C:H2'         1:B:49:C:C6         2.41         0.55           1:B:67:A:H2'         1:B:68:A:C8         2.41         0.54           1:A:62:C:N3         2:A:101:GNG:N1         2.56         0.54           1:A:62:C:N3         2:A:101:GNG:N1         2.56         0.54           1:A:63:A:OP2         1:A:51:C:N4         2.30         0.53           1:A:67:A:H2'         1:A:68:A:H8         1.74         0.53           1:B:67:A:H2'         1:B:68:A:H8         1.74         0.52           1:B:63:U:H2'         1:B:64:G:C8         2.44         0.51           1:B:21:A:H61         1:B:53:A:H2'         1.75         0.51           1:A:38:U:H3         2:A:101:GNG:HN21         1         |              |                  | $\operatorname{distance}\left(\mathrm{\AA}\right)$ | overlap (Å) |
| 1:A:63:U:H2'         1:A:64:G:H8         1.65         0.60           1:A:10:U:C2         2:A:101:GNG:C8         2.81         0.59           1:B:20:G:H2'         1:B:21:A:C8         2.38         0.59           1:A:48:C:H2'         1:A:49:C:C6         2.37         0.59           1:A:20:G:H2'         1:A:21:A:C8         2.39         0.57           1:A:29:U:H2'         1:A:30:A:C8         2.38         0.57           1:B:48:C:H2'         1:B:49:C:C6         2.41         0.55           1:B:67:A:H2'         1:B:68:A:C8         2.41         0.54           1:A:62:C:N3         2:A:101:GNG:N1         2.56         0.54           1:A:62:C:N3         2:A:101:GNG:N1         2.56         0.54           1:A:62:A:H2'         1:A:68:A:H8         1.74         0.53           1:A:67:A:H2'         1:A:68:A:H8         1.74         0.53           1:B:67:A:H2'         1:B:68:A:H8         1.74         0.52           1:B:63:U:H2'         1:B:64:G:C8         2.44         0.51           1:B:21:A:H61         1:B:53:A:H2'         1.75         0.51           1:A:38:U:H3         2:A:101:GNG:HN21         1.60         0.50           1:B:47:A:H2'         1:A:64:G:C8         2         |              | 1:B:64:G:H8      |  |             |
| 1:A:10:U:C2       2:A:101:GNG:C8       2.81       0.59         1:B:20:G:H2'       1:B:21:A:C8       2.38       0.59         1:A:48:C:H2'       1:A:49:C:C6       2.37       0.59         1:A:20:G:H2'       1:A:21:A:C8       2.39       0.57         1:A:29:U:H2'       1:A:30:A:C8       2.38       0.57         1:B:48:C:H2'       1:B:49:C:C6       2.41       0.55         1:B:67:A:H2'       1:B:68:A:C8       2.41       0.54         1:A:62:C:N3       2:A:101:GNG:N1       2.56       0.54         1:A:62:C:N3       2:A:101:GNG:N1       2.56       0.54         1:A:67:A:H2'       1:A:68:A:H8       1.74       0.53         1:B:67:A:H2'       1:B:68:A:H8       1.74       0.52         1:A:67:A:H2'       1:B:68:A:H8       1.74       0.52         1:B:63:U:H2'       1:B:64:G:C8       2.45       0.52         1:B:63:U:H2'       1:B:64:G:C8       2.44       0.51         1:A:21:A:H61       1:A:53:A:H2'       1.76       0.51         1:A:38:U:H3       2:A:101:GNG:HN21       1.60       0.50         1:B:47:A:H2'       1:B:64:G:C8       2.47       0.48         1:B:38:U:O2       2:B:101:GNG:N2       2.46   | 1:B:29:U:H2' | 1:B:30:A:C8      | 2.34   | 0.61        |
| 1:B:20:G:H2'         1:B:21:A:C8         2.38         0.59           1:A:48:C:H2'         1:A:49:C:C6         2.37         0.59           1:A:20:G:H2'         1:A:21:A:C8         2.39         0.57           1:A:29:U:H2'         1:A:30:A:C8         2.38         0.57           1:B:48:C:H2'         1:B:49:C:C6         2.41         0.55           1:B:67:A:H2'         1:B:68:A:C8         2.41         0.54           1:A:62:C:N3         2:A:101:GNG:N1         2.56         0.54           1:A:62:C:N3         2:A:101:GNG:N1         2.56         0.54           1:A:67:A:H2'         1:A:68:A:H8         1.74         0.53           1:B:67:A:H2'         1:B:68:A:H8         1.74         0.53           1:B:67:A:H2'         1:B:68:A:H8         1.74         0.52           1:B:63:U:H2'         1:B:64:G:C8         2.45         0.52           1:B:63:U:H2'         1:B:64:G:C8         2.44         0.51           1:A:21:A:H61         1:A:53:A:H2'         1.76         0.51           1:A:38:U:H3         2:A:101:GNG:HN21         1.60         0.50           1:B:47:A:H2'         1:B:64:G:C8         2.47         0.48           1:B:38:U:O2         2:B:101:GNG:N2         2         | 1:A:63:U:H2' | 1:A:64:G:H8      | 1.65   | 0.60        |
| 1:A:48:C:H2'       1:A:49:C:C6       2.37       0.59         1:A:20:G:H2'       1:A:21:A:C8       2.39       0.57         1:A:29:U:H2'       1:A:30:A:C8       2.38       0.57         1:B:48:C:H2'       1:B:49:C:C6       2.41       0.55         1:B:67:A:H2'       1:B:68:A:C8       2.41       0.54         1:A:62:C:N3       2:A:101:GNG:N1       2.56       0.54         1:A:62:C:N3       2:A:101:GNG:N1       2.56       0.54         1:A:62:C:N3       2:A:101:GNG:N1       2.56       0.54         1:A:62:A:H2'       1:A:68:A:H8       1.74       0.53         1:A:67:A:H2'       1:B:68:A:H8       1.74       0.53         1:B:67:A:H2'       1:B:68:A:H8       1.74       0.52         1:A:67:A:H2'       1:B:68:A:C8       2.45       0.52         1:B:63:U:H2'       1:B:64:G:C8       2.44       0.51         1:B:21:A:H61       1:A:53:A:H2'       1.75       0.51         1:A:21:A:H61       1:A:53:A:H2'       1.76       0.51         1:A:38:U:H3       2:A:101:GNG:HN21       1.60       0.50         1:B:47:A:H2'       1:A:64:G:C8       2.47       0.48         1:B:38:U:O2       2:B:101:GNG:N2       2.46 <td>1:A:10:U:C2</td> <td>2:A:101:GNG:C8</td> <td>2.81</td> <td>0.59</td> | 1:A:10:U:C2  | 2:A:101:GNG:C8   | 2.81   | 0.59        |
| 1:A:20:G:H2'       1:A:21:A:C8       2.39       0.57         1:A:29:U:H2'       1:A:30:A:C8       2.38       0.57         1:B:48:C:H2'       1:B:49:C:C6       2.41       0.55         1:B:67:A:H2'       1:B:68:A:C8       2.41       0.54         1:A:62:C:N3       2:A:101:GNG:N1       2.56       0.54         1:A:62:C:N3       2:A:101:GNG:N1       2.56       0.54         1:A:62:C:N3       2:A:101:GNG:N1       2.56       0.54         1:A:62:C:N3       2:A:101:GNG:N1       2.56       0.54         1:A:63:A:OP2       1:A:51:C:N4       2.30       0.53         1:A:67:A:H2'       1:A:68:A:H8       1.74       0.53         1:B:67:A:H2'       1:B:68:A:H8       1.74       0.52         1:A:67:A:H2'       1:A:68:A:C8       2.45       0.52         1:B:63:U:H2'       1:B:64:G:C8       2.44       0.51         1:B:21:A:H61       1:B:53:A:H2'       1.76       0.51         1:A:21:A:H61       1:A:53:A:H2'       1.76       0.51         1:A:38:U:H3       2:A:101:GNG:HN21       1.60       0.50         1:B:47:A:H2'       1:A:64:G:C8       2.47       0.49         1:A:63:U:H2'       1:A:64:G:C8       2.47 <td>1:B:20:G:H2'</td> <td>1:B:21:A:C8</td> <td>2.38</td> <td>0.59</td>   | 1:B:20:G:H2' | 1:B:21:A:C8      | 2.38   | 0.59        |
| 1:A:29:U:H2'       1:A:30:A:C8       2.38       0.57         1:B:48:C:H2'       1:B:49:C:C6       2.41       0.55         1:B:67:A:H2'       1:B:68:A:C8       2.41       0.54         1:A:62:C:N3       2:A:101:GNG:N1       2.56       0.54         1:A:62:A:OP2       1:A:51:C:N4       2.30       0.53         1:A:67:A:H2'       1:A:68:A:H8       1.74       0.53         1:B:67:A:H2'       1:B:68:A:H8       1.74       0.52         1:A:67:A:H2'       1:A:68:A:C8       2.45       0.52         1:B:63:U:H2'       1:B:64:G:C8       2.44       0.51         1:B:21:A:H61       1:B:53:A:H2'       1.75       0.51         1:A:38:U:H3       2:A:101:GNG:HN21       1.60       0.50         1:B:47:A:H2'       1:B:48:C:C6       2.47       0.49         1:A:63:U:H2'       1:A:64:G:C8       2.47       0.48         1:B:38:U:O2       2:B:101:GNG:N2       2.46       0.48         1:A:42:U:H4'       1:B:47:A:O2'       2.14       0.47         1:B:19:U:H2'       1:B:20:G:C8       2.51       0.46         1:B:41:A:N6       1:B:61:A:H1'       2.31       0.46         1:A:14:C:H2'       1:A:15:U:C6       2.53  | 1:A:48:C:H2' | 1:A:49:C:C6      | 2.37   | 0.59        |
| 1:B:48:C:H2'       1:B:49:C:C6       2.41       0.55         1:B:67:A:H2'       1:B:68:A:C8       2.41       0.54         1:A:62:C:N3       2:A:101:GNG:N1       2.56       0.54         1:A:23:A:OP2       1:A:51:C:N4       2.30       0.53         1:A:67:A:H2'       1:A:68:A:H8       1.74       0.53         1:B:67:A:H2'       1:B:68:A:H8       1.74       0.52         1:A:67:A:H2'       1:A:68:A:C8       2.45       0.52         1:B:63:U:H2'       1:B:64:G:C8       2.44       0.51         1:B:21:A:H61       1:B:53:A:H2'       1.75       0.51         1:A:38:U:H3       2:A:101:GNG:HN21       1.60       0.50         1:B:47:A:H2'       1:B:48:C:C6       2.47       0.49         1:A:63:U:H2'       1:A:64:G:C8       2.47       0.48         1:B:38:U:O2       2:B:101:GNG:N2       2.46       0.48         1:A:42:U:H4'       1:B:47:A:O2'       2.14       0.47         1:B:19:U:H2'       1:B:20:G:C8       2.51       0.46         1:B:41:A:N6       1:B:61:A:H1'       2.31       0.46         1:A:14:C:H2'       1:A:15:U:C6       2.53       0.44         1:A:41:A:N6       1:A:61:A:H1'       2.33  | 1:A:20:G:H2' | 1:A:21:A:C8      | 2.39   | 0.57        |
| 1:B:67:A:H2'       1:B:68:A:C8       2.41       0.54         1:A:62:C:N3       2:A:101:GNG:N1       2.56       0.54         1:A:23:A:OP2       1:A:51:C:N4       2.30       0.53         1:A:67:A:H2'       1:A:68:A:H8       1.74       0.53         1:B:67:A:H2'       1:B:68:A:H8       1.74       0.52         1:A:67:A:H2'       1:A:68:A:C8       2.45       0.52         1:B:63:U:H2'       1:B:64:G:C8       2.44       0.51         1:B:21:A:H61       1:B:53:A:H2'       1.75       0.51         1:A:21:A:H61       1:A:53:A:H2'       1.76       0.51         1:A:38:U:H3       2:A:101:GNG:HN21       1.60       0.50         1:B:47:A:H2'       1:B:48:C:C6       2.47       0.49         1:A:63:U:H2'       1:A:64:G:C8       2.47       0.48         1:B:38:U:O2       2:B:101:GNG:N2       2.46       0.48         1:A:47:A:H2'       1:A:48:C:C6       2.49       0.47         1:A:42:U:H4'       1:B:47:A:O2'       2.14       0.47         1:B:19:U:H2'       1:B:20:G:C8       2.51       0.46         1:B:41:A:N6       1:B:61:A:H1'       2.31       0.46         1:A:36:A:H3'       1:A:36:A:OP2       2.18  | 1:A:29:U:H2' | 1:A:30:A:C8      | 2.38   | 0.57        |
| 1:A:62:C:N3       2:A:101:GNG:N1       2.56       0.54         1:A:23:A:OP2       1:A:51:C:N4       2.30       0.53         1:A:67:A:H2'       1:A:68:A:H8       1.74       0.53         1:B:67:A:H2'       1:B:68:A:H8       1.74       0.52         1:A:67:A:H2'       1:A:68:A:C8       2.45       0.52         1:B:63:U:H2'       1:B:64:G:C8       2.44       0.51         1:B:21:A:H61       1:B:53:A:H2'       1.75       0.51         1:A:21:A:H61       1:A:53:A:H2'       1.76       0.51         1:A:38:U:H3       2:A:101:GNG:HN21       1.60       0.50         1:B:47:A:H2'       1:B:48:C:C6       2.47       0.49         1:A:63:U:H2'       1:A:64:G:C8       2.47       0.48         1:B:38:U:O2       2:B:101:GNG:N2       2.46       0.48         1:A:47:A:H2'       1:A:48:C:C6       2.49       0.47         1:A:42:U:H4'       1:B:47:A:O2'       2.14       0.47         1:B:19:U:H2'       1:B:20:G:C8       2.51       0.46         1:B:41:A:N6       1:B:61:A:H1'       2.31       0.46         1:A:14:C:H2'       1:A:15:U:C6       2.53       0.44         1:A:36:A:H3'       1:A:61:A:H1'       2.33  | 1:B:48:C:H2' | 1:B:49:C:C6      | 2.41   | 0.55        |
| 1:A:23:A:OP2       1:A:51:C:N4       2.30       0.53         1:A:67:A:H2'       1:A:68:A:H8       1.74       0.53         1:B:67:A:H2'       1:B:68:A:H8       1.74       0.52         1:A:67:A:H2'       1:A:68:A:C8       2.45       0.52         1:B:63:U:H2'       1:B:64:G:C8       2.44       0.51         1:B:63:U:H2'       1:B:64:G:C8       2.44       0.51         1:B:21:A:H61       1:A:53:A:H2'       1.75       0.51         1:A:21:A:H61       1:A:53:A:H2'       1.76       0.51         1:A:38:U:H3       2:A:101:GNG:HN21       1.60       0.50         1:B:47:A:H2'       1:B:48:C:C6       2.47       0.49         1:A:63:U:H2'       1:A:64:G:C8       2.47       0.48         1:B:38:U:O2       2:B:101:GNG:N2       2.46       0.48         1:A:47:A:H2'       1:A:48:C:C6       2.49       0.47         1:A:42:U:H4'       1:B:20:G:C8       2.51       0.46         1:B:19:U:H2'       1:B:20:G:C8       2.51       0.46         1:B:41:A:N6       1:B:61:A:H1'       2.31       0.46         1:A:14:C:H2'       1:A:36:A:OP2       2.18       0.44         1:B:29:U:H2'       1:B:30:A:H8       1.82   | 1:B:67:A:H2' | 1:B:68:A:C8      | 2.41   | 0.54        |
| 1:A:67:A:H2'       1:A:68:A:H8       1.74       0.53         1:B:67:A:H2'       1:B:68:A:H8       1.74       0.52         1:A:67:A:H2'       1:A:68:A:C8       2.45       0.52         1:B:63:U:H2'       1:B:64:G:C8       2.44       0.51         1:B:21:A:H61       1:B:53:A:H2'       1.75       0.51         1:A:21:A:H61       1:A:53:A:H2'       1.76       0.51         1:A:38:U:H3       2:A:101:GNG:HN21       1.60       0.50         1:B:47:A:H2'       1:B:48:C:C6       2.47       0.49         1:A:63:U:H2'       1:A:64:G:C8       2.47       0.48         1:B:38:U:O2       2:B:101:GNG:N2       2.46       0.48         1:A:47:A:H2'       1:A:48:C:C6       2.49       0.47         1:A:42:U:H4'       1:B:47:A:O2'       2.14       0.47         1:B:19:U:H2'       1:B:20:G:C8       2.51       0.46         1:B:41:A:N6       1:B:61:A:H1'       2.31       0.46         1:A:14:C:H2'       1:A:15:U:C6       2.53       0.44         1:A:29:U:H2'       1:B:30:A:H8       1.82       0.44         1:A:41:A:N6       1:A:61:A:H1'       2.33       0.43   | 1:A:62:C:N3  | 2:A:101:GNG:N1   | 2.56   | 0.54        |
| 1:B:67:A:H2'       1:B:68:A:H8       1.74       0.52         1:A:67:A:H2'       1:A:68:A:C8       2.45       0.52         1:B:63:U:H2'       1:B:64:G:C8       2.44       0.51         1:B:21:A:H61       1:B:53:A:H2'       1.75       0.51         1:A:21:A:H61       1:A:53:A:H2'       1.76       0.51         1:A:38:U:H3       2:A:101:GNG:HN21       1.60       0.50         1:B:47:A:H2'       1:B:48:C:C6       2.47       0.49         1:A:63:U:H2'       1:A:64:G:C8       2.47       0.48         1:B:38:U:O2       2:B:101:GNG:N2       2.46       0.48         1:A:47:A:H2'       1:A:48:C:C6       2.49       0.47         1:A:42:U:H4'       1:B:47:A:O2'       2.14       0.47         1:B:19:U:H2'       1:B:20:G:C8       2.51       0.46         1:B:41:A:N6       1:B:61:A:H1'       2.31       0.46         1:A:14:C:H2'       1:A:36:A:OP2       2.18       0.44         1:B:29:U:H2'       1:B:30:A:H8       1.82       0.44         1:A:41:A:N6       1:A:61:A:H1'       2.33       0.43   | 1:A:23:A:OP2 | 1:A:51:C:N4      | 2.30   | 0.53        |
| 1:A:67:A:H2'       1:A:68:A:C8       2.45       0.52         1:B:63:U:H2'       1:B:64:G:C8       2.44       0.51         1:B:21:A:H61       1:B:53:A:H2'       1.75       0.51         1:A:21:A:H61       1:A:53:A:H2'       1.76       0.51         1:A:38:U:H3       2:A:101:GNG:HN21       1.60       0.50         1:B:47:A:H2'       1:B:48:C:C6       2.47       0.49         1:A:63:U:H2'       1:A:64:G:C8       2.47       0.48         1:B:38:U:O2       2:B:101:GNG:N2       2.46       0.48         1:A:47:A:H2'       1:A:48:C:C6       2.49       0.47         1:A:42:U:H4'       1:B:47:A:O2'       2.14       0.47         1:B:19:U:H2'       1:B:20:G:C8       2.51       0.46         1:B:41:A:N6       1:B:61:A:H1'       2.31       0.46         1:A:14:C:H2'       1:A:15:U:C6       2.53       0.44         1:A:36:A:H3'       1:A:36:A:OP2       2.18       0.44         1:B:29:U:H2'       1:B:30:A:H8       1.82       0.44         1:A:41:A:N6       1:A:61:A:H1'       2.33       0.43   | 1:A:67:A:H2' | 1:A:68:A:H8      | 1.74   | 0.53        |
| 1:B:63:U:H2'       1:B:64:G:C8       2.44       0.51         1:B:21:A:H61       1:B:53:A:H2'       1.75       0.51         1:A:21:A:H61       1:A:53:A:H2'       1.76       0.51         1:A:38:U:H3       2:A:101:GNG:HN21       1.60       0.50         1:B:47:A:H2'       1:B:48:C:C6       2.47       0.49         1:A:63:U:H2'       1:A:64:G:C8       2.47       0.48         1:B:38:U:O2       2:B:101:GNG:N2       2.46       0.48         1:A:47:A:H2'       1:A:48:C:C6       2.49       0.47         1:A:42:U:H4'       1:B:47:A:O2'       2.14       0.47         1:B:19:U:H2'       1:B:20:G:C8       2.51       0.46         1:B:41:A:N6       1:B:61:A:H1'       2.31       0.46         1:A:14:C:H2'       1:A:15:U:C6       2.53       0.44         1:B:29:U:H2'       1:B:30:A:H8       1.82       0.44         1:B:29:U:H2'       1:B:30:A:H8       1.82       0.44         1:A:41:A:N6       1:A:61:A:H1'       2.33       0.43   | 1:B:67:A:H2' | 1:B:68:A:H8      | 1.74   | 0.52        |
| 1:B:21:A:H61       1:B:53:A:H2'       1.75       0.51         1:A:21:A:H61       1:A:53:A:H2'       1.76       0.51         1:A:38:U:H3       2:A:101:GNG:HN21       1.60       0.50         1:B:47:A:H2'       1:B:48:C:C6       2.47       0.49         1:A:63:U:H2'       1:A:64:G:C8       2.47       0.48         1:B:38:U:O2       2:B:101:GNG:N2       2.46       0.48         1:A:47:A:H2'       1:A:48:C:C6       2.49       0.47         1:A:42:U:H4'       1:B:47:A:O2'       2.14       0.47         1:B:19:U:H2'       1:B:20:G:C8       2.51       0.46         1:B:41:A:N6       1:B:61:A:H1'       2.31       0.46         1:A:14:C:H2'       1:A:15:U:C6       2.53       0.44         1:B:29:U:H2'       1:B:30:A:H8       1.82       0.44         1:B:29:U:H2'       1:B:30:A:H8       1.82       0.44         1:A:41:A:N6       1:A:61:A:H1'       2.33       0.43  | 1:A:67:A:H2' | 1:A:68:A:C8      | 2.45   | 0.52        |
| 1:A:21:A:H61       1:A:53:A:H2'       1.76       0.51         1:A:38:U:H3       2:A:101:GNG:HN21       1.60       0.50         1:B:47:A:H2'       1:B:48:C:C6       2.47       0.49         1:A:63:U:H2'       1:A:64:G:C8       2.47       0.48         1:B:38:U:O2       2:B:101:GNG:N2       2.46       0.48         1:A:47:A:H2'       1:A:48:C:C6       2.49       0.47         1:A:42:U:H4'       1:B:47:A:O2'       2.14       0.47         1:B:19:U:H2'       1:B:20:G:C8       2.51       0.46         1:B:41:A:N6       1:B:61:A:H1'       2.31       0.46         1:A:14:C:H2'       1:A:15:U:C6       2.53       0.44         1:A:36:A:H3'       1:A:36:A:OP2       2.18       0.44         1:B:29:U:H2'       1:B:30:A:H8       1.82       0.44         1:A:41:A:N6       1:A:61:A:H1'       2.33       0.43   | 1:B:63:U:H2' | 1:B:64:G:C8      | 2.44   | 0.51        |
| 1:A:38:U:H3       2:A:101:GNG:HN21       1.60       0.50         1:B:47:A:H2'       1:B:48:C:C6       2.47       0.49         1:A:63:U:H2'       1:A:64:G:C8       2.47       0.48         1:B:38:U:O2       2:B:101:GNG:N2       2.46       0.48         1:A:47:A:H2'       1:A:48:C:C6       2.49       0.47         1:A:42:U:H4'       1:B:47:A:O2'       2.14       0.47         1:B:19:U:H2'       1:B:20:G:C8       2.51       0.46         1:B:41:A:N6       1:B:61:A:H1'       2.31       0.46         1:A:14:C:H2'       1:A:15:U:C6       2.53       0.44         1:A:36:A:H3'       1:A:36:A:OP2       2.18       0.44         1:B:29:U:H2'       1:B:30:A:H8       1.82       0.44         1:A:41:A:N6       1:A:61:A:H1'       2.33       0.43   | 1:B:21:A:H61 | 1:B:53:A:H2'     | 1.75   | 0.51        |
| 1:B:47:A:H2'       1:B:48:C:C6       2.47       0.49         1:A:63:U:H2'       1:A:64:G:C8       2.47       0.48         1:B:38:U:O2       2:B:101:GNG:N2       2.46       0.48         1:A:47:A:H2'       1:A:48:C:C6       2.49       0.47         1:A:42:U:H4'       1:B:47:A:O2'       2.14       0.47         1:B:19:U:H2'       1:B:20:G:C8       2.51       0.46         1:B:41:A:N6       1:B:61:A:H1'       2.31       0.46         1:A:14:C:H2'       1:A:15:U:C6       2.53       0.44         1:A:36:A:H3'       1:A:36:A:OP2       2.18       0.44         1:B:29:U:H2'       1:B:30:A:H8       1.82       0.44         1:A:41:A:N6       1:A:61:A:H1'       2.33       0.43  | 1:A:21:A:H61 | 1:A:53:A:H2'     | 1.76   | 0.51        |
| 1:A:63:U:H2'       1:A:64:G:C8       2.47       0.48         1:B:38:U:O2       2:B:101:GNG:N2       2.46       0.48         1:A:47:A:H2'       1:A:48:C:C6       2.49       0.47         1:A:42:U:H4'       1:B:47:A:O2'       2.14       0.47         1:B:19:U:H2'       1:B:20:G:C8       2.51       0.46         1:B:41:A:N6       1:B:61:A:H1'       2.31       0.46         1:A:14:C:H2'       1:A:15:U:C6       2.53       0.44         1:A:36:A:H3'       1:A:36:A:OP2       2.18       0.44         1:B:29:U:H2'       1:B:30:A:H8       1.82       0.44         1:A:41:A:N6       1:A:61:A:H1'       2.33       0.43   | 1:A:38:U:H3  | 2:A:101:GNG:HN21 | 1.60   | 0.50        |
| 1:B:38:U:O2       2:B:101:GNG:N2       2.46       0.48         1:A:47:A:H2'       1:A:48:C:C6       2.49       0.47         1:A:42:U:H4'       1:B:47:A:O2'       2.14       0.47         1:B:19:U:H2'       1:B:20:G:C8       2.51       0.46         1:B:41:A:N6       1:B:61:A:H1'       2.31       0.46         1:A:14:C:H2'       1:A:15:U:C6       2.53       0.44         1:A:36:A:H3'       1:A:36:A:OP2       2.18       0.44         1:B:29:U:H2'       1:B:30:A:H8       1.82       0.44         1:A:41:A:N6       1:A:61:A:H1'       2.33       0.43  | 1:B:47:A:H2' | 1:B:48:C:C6      | 2.47   | 0.49        |
| 1:A:47:A:H2'       1:A:48:C:C6       2.49       0.47         1:A:42:U:H4'       1:B:47:A:O2'       2.14       0.47         1:B:19:U:H2'       1:B:20:G:C8       2.51       0.46         1:B:41:A:N6       1:B:61:A:H1'       2.31       0.46         1:A:14:C:H2'       1:A:15:U:C6       2.53       0.44         1:A:36:A:H3'       1:A:36:A:OP2       2.18       0.44         1:B:29:U:H2'       1:B:30:A:H8       1.82       0.44         1:A:41:A:N6       1:A:61:A:H1'       2.33       0.43   | 1:A:63:U:H2' | 1:A:64:G:C8      | 2.47   | 0.48        |
| 1:A:42:U:H4'       1:B:47:A:O2'       2.14       0.47         1:B:19:U:H2'       1:B:20:G:C8       2.51       0.46         1:B:41:A:N6       1:B:61:A:H1'       2.31       0.46         1:A:14:C:H2'       1:A:15:U:C6       2.53       0.44         1:A:36:A:H3'       1:A:36:A:OP2       2.18       0.44         1:B:29:U:H2'       1:B:30:A:H8       1.82       0.44         1:A:41:A:N6       1:A:61:A:H1'       2.33       0.43  | 1:B:38:U:O2  | 2:B:101:GNG:N2   | 2.46   | 0.48        |
| 1:B:19:U:H2'       1:B:20:G:C8       2.51       0.46         1:B:41:A:N6       1:B:61:A:H1'       2.31       0.46         1:A:14:C:H2'       1:A:15:U:C6       2.53       0.44         1:A:36:A:H3'       1:A:36:A:OP2       2.18       0.44         1:B:29:U:H2'       1:B:30:A:H8       1.82       0.44         1:A:41:A:N6       1:A:61:A:H1'       2.33       0.43  | 1:A:47:A:H2' | 1:A:48:C:C6      | 2.49   | 0.47        |
| 1:B:41:A:N6       1:B:61:A:H1'       2.31       0.46         1:A:14:C:H2'       1:A:15:U:C6       2.53       0.44         1:A:36:A:H3'       1:A:36:A:OP2       2.18       0.44         1:B:29:U:H2'       1:B:30:A:H8       1.82       0.44         1:A:41:A:N6       1:A:61:A:H1'       2.33       0.43   | 1:A:42:U:H4' | 1:B:47:A:O2'     | 2.14   | 0.47        |
| 1:A:14:C:H2'       1:A:15:U:C6       2.53       0.44         1:A:36:A:H3'       1:A:36:A:OP2       2.18       0.44         1:B:29:U:H2'       1:B:30:A:H8       1.82       0.44         1:A:41:A:N6       1:A:61:A:H1'       2.33       0.43  | 1:B:19:U:H2' | 1:B:20:G:C8      | 2.51   | 0.46        |
| 1:A:36:A:H3'       1:A:36:A:OP2       2.18       0.44         1:B:29:U:H2'       1:B:30:A:H8       1.82       0.44         1:A:41:A:N6       1:A:61:A:H1'       2.33       0.43   | 1:B:41:A:N6  | 1:B:61:A:H1'     |  | 0.46        |
| 1:B:29:U:H2'       1:B:30:A:H8       1.82       0.44         1:A:41:A:N6       1:A:61:A:H1'       2.33       0.43   | 1:A:14:C:H2' | 1:A:15:U:C6      | 2.53   | 0.44        |
| 1:A:41:A:N6 1:A:61:A:H1' 2.33 0.43  | 1:A:36:A:H3' | 1:A:36:A:OP2     | 2.18   | 0.44        |
|   | 1:B:29:U:H2' | 1:B:30:A:H8      | 1.82   | 0.44        |
| 1:A:39:A:C4 2:A:101:GNG:N2 2.86 0.43  | 1:A:41:A:N6  | 1:A:61:A:H1'     | 2.33   | 0.43        |
|   | 1:A:39:A:C4  | 2:A:101:GNG:N2   | 2.86   | 0.43        |

Continued on next page...



Continued from previous page...

| Atom-1       | Atom-2       | $\begin{array}{c} \text{Interatomic} \\ \text{distance (Å)} \end{array}$ | $egin{aligned} \operatorname{Clash} \ \operatorname{overlap}\ (\mbox{\normalfont\AA}) \end{aligned}$ |
|--------------|--------------|--|--|
| 1:B:14:C:H2' | 1:B:15:U:C6  | 2.54   | 0.42   |
| 1:A:41:A:H2' | 1:A:42:U:O4' | 2.19   | 0.42   |
| 1:B:41:A:H2' | 1:B:42:U:O4' | 2.19   | 0.41   |
| 1:A:19:U:H2' | 1:A:20:G:C8  | 2.56   | 0.41   |
| 1:B:36:A:H3' | 1:B:36:A:OP2 | 2.21   | 0.40   |

All (2) symmetry-related close contacts are listed below. The label for Atom-2 includes the symmetry operator and encoded unit-cell translations to be applied.

| Atom-1       | Atom-2              | $\begin{array}{c} {\rm Interatomic} \\ {\rm distance} \ ({\rm \AA}) \end{array}$ | Clash<br>overlap (Å) |
|--------------|---------------------|--|----------------------|
| 1:A:35:C:O2' | 1:A:50:A:O2'[1_545] | 2.13   | 0.07                 |
| 1:B:35:C:O2' | 1:B:50:A:O2'[1_565] | 2.15   | 0.05                 |

## 5.3 Torsion angles (i)

#### 5.3.1 Protein backbone (i)

There are no protein molecules in this entry.

## 5.3.2 Protein sidechains (i)

There are no protein molecules in this entry.

#### 5.3.3 RNA (i)

| Mol | Chain | Analysed      | Backbone Outliers | Pucker Outliers |
|-----|-------|---------------|-------------------|-----------------|
| 1   | A     | 68/71 (95%)   | 16 (23%)          | 0               |
| 1   | В     | 68/71 (95%)   | 16 (23%)          | 0               |
| All | All   | 136/142 (95%) | 32 (23%)          | 0               |

All (32) RNA backbone outliers are listed below:

| Mol | Chain | Res | Type |
|-----|-------|-----|------|
| 1   | A     | 6   | С    |
| 1   | A     | 7   | G    |
| 1   | A     | 8   | U    |
| 1   | A     | 12  | U    |
| 1   | A     | 14  | С    |

Continued on next page...



Continued from previous page...

| Mol | Chain         | Res     | Type                        |
|-----|---------------|---------|-----------------------------|
| 1   | A             | 15      | U                           |
| 1   | A             | 23      | A                           |
| 1   | A             | 24      | U                           |
| 1   | A             | 35      | С                           |
| 1   | A             | 36      | A                           |
| 1   | A             | 38      | U                           |
| 1   | A             | 51      | С                           |
| 1   | A             | 54      | A                           |
| 1   | A A A A A A B | 55      | A U C A U C A U C U U U U   |
| 1   | A             | 59      | U                           |
| 1   | A             | 61<br>6 | A<br>C<br>G<br>U<br>U<br>C  |
| 1   | В             | 6       | С                           |
| 1   | В             | 7       | G                           |
| 1   | В             | 8       | U                           |
| 1   | В             | 12      | U                           |
| 1   | В             | 14      | С                           |
| 1   | В             | 15      | U                           |
| 1   | В             | 23      | A                           |
| 1   | В             | 24      | U                           |
| 1   | В             | 35      | С                           |
| 1   | В             | 36      | A U C A U C A U C A U U U U |
| 1   | В             | 38      | U                           |
| 1 1 | В             | 51      | С                           |
|     | В             | 54      | A                           |
| 1   | В             | 55      | U                           |
| 1   | В             | 59      | U                           |
| 1   | В             | 61      | A                           |

There are no RNA pucker outliers to report.

## 5.4 Non-standard residues in protein, DNA, RNA chains (i)

There are no non-standard protein/DNA/RNA residues in this entry.

## 5.5 Carbohydrates (i)

There are no oligosaccharides in this entry.

## 5.6 Ligand geometry (i)

2 ligands are modelled in this entry.



In the following table, the Counts columns list the number of bonds (or angles) for which Mogul statistics could be retrieved, the number of bonds (or angles) that are observed in the model and the number of bonds (or angles) that are defined in the Chemical Component Dictionary. The Link column lists molecule types, if any, to which the group is linked. The Z score for a bond length (or angle) is the number of standard deviations the observed value is removed from the expected value. A bond length (or angle) with |Z| > 2 is considered an outlier worth inspection. RMSZ is the root-mean-square of all Z scores of the bond lengths (or angles).

| Mol  | Trme | Chain | Des | Link  | Bo       | ond leng | ths      | В        | ond ang | les      |
|------|------|-------|-----|-------|----------|----------|----------|----------|---------|----------|
| MIOI | Type | Chain | Res | Lilik | Counts   | RMSZ     | # Z  > 2 | Counts   | RMSZ    | # Z  > 2 |
| 2    | GNG  | В     | 101 | 1     | 17,21,21 | 0.93     | 1 (5%)   | 20,31,31 | 0.95    | 0        |
| 2    | GNG  | A     | 101 | 1     | 17,21,21 | 0.87     | 0        | 20,31,31 | 1.71    | 3 (15%)  |

In the following table, the Chirals column lists the number of chiral outliers, the number of chiral centers analysed, the number of these observed in the model and the number defined in the Chemical Component Dictionary. Similar counts are reported in the Torsion and Rings columns. '-' means no outliers of that kind were identified.

|   | Mol | Type | Chain | Res | Link | Chirals | Torsions  | Rings   |
|---|-----|------|-------|-----|------|---------|-----------|---------|
| Ī | 2   | GNG  | В     | 101 | 1    | -       | 0/2/18/18 | 0/3/3/3 |
| Ī | 2   | GNG  | A     | 101 | 1    | -       | 0/2/18/18 | 0/3/3/3 |

#### All (1) bond length outliers are listed below:

| Mol | Chain | Res | Type | Atoms | $\mathbf{Z}$ | $\operatorname{Observed}(\text{\AA})$ | $\operatorname{Ideal}(	ext{\AA})$ |
|-----|-------|-----|------|-------|--------------|---------------------------------------|-----------------------------------|
| 2   | В     | 101 | GNG  | C8-N7 | -2.26        | 1.31                                  | 1.34                              |

#### All (3) bond angle outliers are listed below:

| Mol | Chain | $\operatorname{Res}$ | Type | Atoms    | $\mathbf{Z}$ | $\mathbf{Observed}(^{o})$ | $\operatorname{Ideal}(^{o})$ |
|-----|-------|----------------------|------|----------|--------------|---------------------------|------------------------------|
| 2   | A     | 101                  | GNG  | O6-C6-C5 | 5.38         | 129.86                    | 120.42                       |
| 2   | A     | 101                  | GNG  | C8-N7-C5 | 3.62         | 108.72                    | 102.55                       |
| 2   | A     | 101                  | GNG  | C6-N1-C2 | 2.54         | 126.71                    | 119.24                       |

There are no chirality outliers.

There are no torsion outliers.

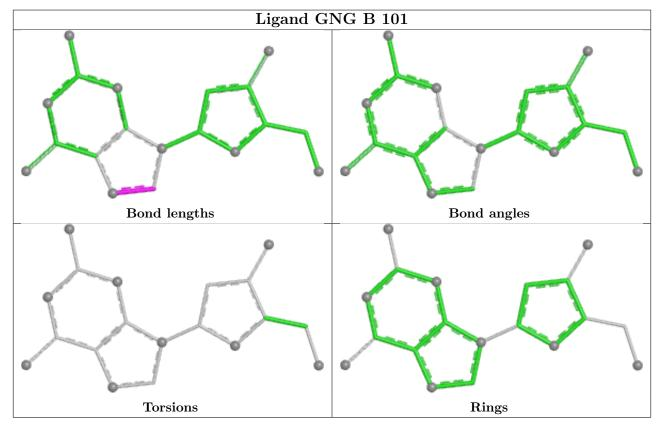
There are no ring outliers.

2 monomers are involved in 5 short contacts:

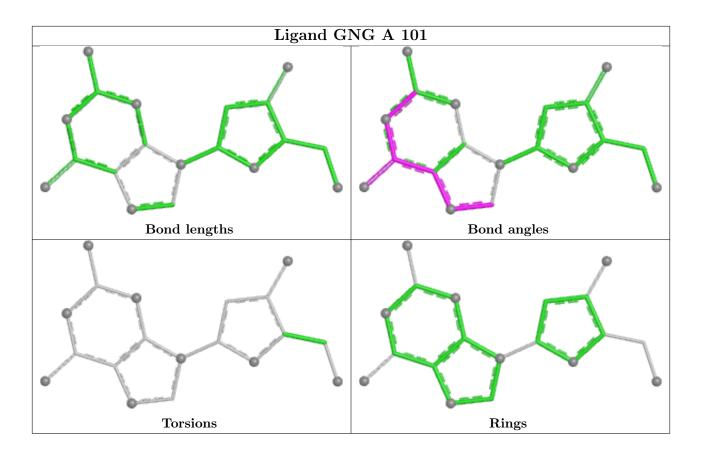
| Mol | Chain | Res | Type | Clashes | Symm-Clashes |
|-----|-------|-----|------|---------|--------------|
| 2   | В     | 101 | GNG  | 1       | 0            |
| 2   | A     | 101 | GNG  | 4       | 0            |



The following is a two-dimensional graphical depiction of Mogul quality analysis of bond lengths, bond angles, torsion angles, and ring geometry for all instances of the Ligand of Interest. In addition, ligands with molecular weight > 250 and outliers as shown on the validation Tables will also be included. For torsion angles, if less then 5% of the Mogul distribution of torsion angles is within 10 degrees of the torsion angle in question, then that torsion angle is considered an outlier. Any bond that is central to one or more torsion angles identified as an outlier by Mogul will be highlighted in the graph. For rings, the root-mean-square deviation (RMSD) between the ring in question and similar rings identified by Mogul is calculated over all ring torsion angles. If the average RMSD is greater than 60 degrees and the minimal RMSD between the ring in question and any Mogul-identified rings is also greater than 60 degrees, then that ring is considered an outlier. The outliers are highlighted in purple. The color gray indicates Mogul did not find sufficient equivalents in the CSD to analyse the geometry.







## 5.7 Other polymers (i)

There are no such residues in this entry.

## 5.8 Polymer linkage issues (i)

There are no chain breaks in this entry.



## 6 Fit of model and data (i)

#### 6.1 Protein, DNA and RNA chains (i)

EDS failed to run properly - this section is therefore empty.

### 6.2 Non-standard residues in protein, DNA, RNA chains (i)

EDS failed to run properly - this section is therefore empty.

### 6.3 Carbohydrates (i)

EDS failed to run properly - this section is therefore empty.

### 6.4 Ligands (i)

EDS failed to run properly - this section is therefore empty.

### 6.5 Other polymers (i)

EDS failed to run properly - this section is therefore empty.

