

# Full wwPDB X-ray Structure Validation Report (i)

Oct 10, 2023 – 01:28 PM JST

PDB ID : 7XDY

Title : Crystal structure of a receptor like kinase from Arabidopsis

Authors : Kong, Y.Q.; Ming, Z.H.

Deposited on : 2022-03-29

Resolution : 2.28 Å(reported)

This is a Full wwPDB X-ray Structure Validation Report for a publicly released PDB entry.

We welcome your comments at validation@mail.wwpdb.org
A user guide is available at
https://www.wwpdb.org/validation/2017/XrayValidationReportHelp
with specific help available everywhere you see the (i) symbol.

The types of validation reports are described at http://www.wwpdb.org/validation/2017/FAQs#types.

The following versions of software and data (see references (1)) were used in the production of this report:

MolProbity: 4.02b-467

Mogul : 1.8.5 (274361), CSD as541be (2020)

Xtriage (Phenix) : 1.13

EDS : 2.35.1 buster-report : 1.1.7 (2018)

Percentile statistics : 20191225.v01 (using entries in the PDB archive December 25th 2019)

 $Refmac \quad : \quad 5.8.0158$ 

CCP4 : 7.0.044 (Gargrove)

Ideal geometry (proteins) : Engh & Huber (2001) Ideal geometry (DNA, RNA) : Parkinson et al. (1996)

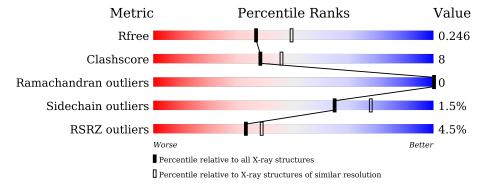
Validation Pipeline (wwPDB-VP) : 2.35.1

## 1 Overall quality at a glance (i)

The following experimental techniques were used to determine the structure: X- $RAY\ DIFFRACTION$ 

The reported resolution of this entry is 2.28 Å.

Percentile scores (ranging between 0-100) for global validation metrics of the entry are shown in the following graphic. The table shows the number of entries on which the scores are based.



Metric	Whole archive	Similar resolution
Metric	$(\# \mathrm{Entries})$	$(\#  ext{Entries},  ext{ resolution range}( ext{Å}))$
$R_{free}$	130704	6980 (2.30-2.26)
Clashscore	141614	7711 (2.30-2.26)
Ramachandran outliers	138981	7597 (2.30-2.26)
Sidechain outliers	138945	7598 (2.30-2.26)
RSRZ outliers	127900	6849 (2.30-2.26)

The table below summarises the geometric issues observed across the polymeric chains and their fit to the electron density. The red, orange, yellow and green segments of the lower bar indicate the fraction of residues that contain outliers for >=3, 2, 1 and 0 types of geometric quality criteria respectively. A grey segment represents the fraction of residues that are not modelled. The numeric value for each fraction is indicated below the corresponding segment, with a dot representing fractions <=5% The upper red bar (where present) indicates the fraction of residues that have poor fit to the electron density. The numeric value is given above the bar.

Mol	Chain	Length	Quality of chain		
1	A	313	72%	17%	11%
1	В	313	72%	17%	• 11%



# 2 Entry composition (i)

There are 4 unique types of molecules in this entry. The entry contains 4627 atoms, of which 0 are hydrogens and 0 are deuteriums.

In the tables below, the ZeroOcc column contains the number of atoms modelled with zero occupancy, the AltConf column contains the number of residues with at least one atom in alternate conformation and the Trace column contains the number of residues modelled with at most 2 atoms.

• Molecule 1 is a protein called Receptor-like protein kinase FERONIA.

M	[o]	Chain	Residues	Atoms			ZeroOcc	AltConf	Trace		
1	1	A	280	Total 2247	C 1437	N 386	O 408	S 16	0	0	0
	1	В	280	Total 2247	C 1437	N 386	O 409	S 15	0	0	0

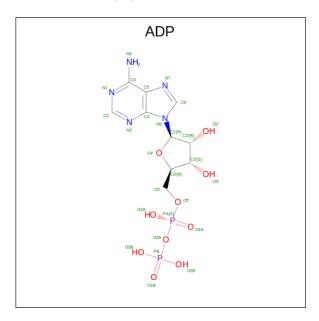
There are 28 discrepancies between the modelled and reference sequences:

Chain         Residue         Modelled         Actual         Comment         Reference           A         504         MET         -         initiating methionine         UNP Q9SCZ4           A         505         GLY         -         expression tag         UNP Q9SCZ4           A         506         SER         -         expression tag         UNP Q9SCZ4           A         507         SER         -         expression tag         UNP Q9SCZ4           A         508         HIS         -         expression tag         UNP Q9SCZ4           A         509         HIS         -         expression tag         UNP Q9SCZ4           A         510         HIS         -         expression tag         UNP Q9SCZ4           A         511         HIS         -         expression tag         UNP Q9SCZ4           A         512         HIS         -         expression tag         UNP Q9SCZ4           A         514         SER         -         expression tag         UNP Q9SCZ4           A         515         GLN         -         expression tag         UNP Q9SCZ4           A         516         GLY         -         expression tag <th></th> <th></th> <th></th> <th></th> <th></th> <th>-</th>						-
A         505         GLY         -         expression tag         UNP Q9SCZ4           A         506         SER         -         expression tag         UNP Q9SCZ4           A         507         SER         -         expression tag         UNP Q9SCZ4           A         508         HIS         -         expression tag         UNP Q9SCZ4           A         509         HIS         -         expression tag         UNP Q9SCZ4           A         510         HIS         -         expression tag         UNP Q9SCZ4           A         511         HIS         -         expression tag         UNP Q9SCZ4           A         512         HIS         -         expression tag         UNP Q9SCZ4           A         513         HIS         -         expression tag         UNP Q9SCZ4           A         514         SER         -         expression tag         UNP Q9SCZ4           A         515         GLN         -         expression tag         UNP Q9SCZ4           A         516         GLY         -         expression tag         UNP Q9SCZ4           B         504         MET         -         initiating methionine	Chain	Residue		Actual		
A         506         SER         -         expression tag         UNP Q9SCZ4           A         507         SER         -         expression tag         UNP Q9SCZ4           A         508         HIS         -         expression tag         UNP Q9SCZ4           A         509         HIS         -         expression tag         UNP Q9SCZ4           A         510         HIS         -         expression tag         UNP Q9SCZ4           A         511         HIS         -         expression tag         UNP Q9SCZ4           A         512         HIS         -         expression tag         UNP Q9SCZ4           A         513         HIS         -         expression tag         UNP Q9SCZ4           A         514         SER         -         expression tag         UNP Q9SCZ4           A         515         GLN         -         expression tag         UNP Q9SCZ4           A         516         GLY         -         expression tag         UNP Q9SCZ4           B         504         MET         -         initiating methionine         UNP Q9SCZ4           B         505         GLY         -         expression tag	A	504	MET	-	initiating methionine	UNP Q9SCZ4
A         507         SER         -         expression tag         UNP Q9SCZ4           A         508         HIS         -         expression tag         UNP Q9SCZ4           A         509         HIS         -         expression tag         UNP Q9SCZ4           A         510         HIS         -         expression tag         UNP Q9SCZ4           A         511         HIS         -         expression tag         UNP Q9SCZ4           A         512         HIS         -         expression tag         UNP Q9SCZ4           A         513         HIS         -         expression tag         UNP Q9SCZ4           A         514         SER         -         expression tag         UNP Q9SCZ4           A         515         GLN         -         expression tag         UNP Q9SCZ4           A         516         GLY         -         expression tag         UNP Q9SCZ4           B         504         MET         -         initiating methionine         UNP Q9SCZ4           B         505         GLY         -         expression tag         UNP Q9SCZ4           B         506         SER         -         expression tag	A	505	GLY	ı	expression tag	UNP Q9SCZ4
A         508         HIS         -         expression tag         UNP Q9SCZ4           A         509         HIS         -         expression tag         UNP Q9SCZ4           A         510         HIS         -         expression tag         UNP Q9SCZ4           A         511         HIS         -         expression tag         UNP Q9SCZ4           A         512         HIS         -         expression tag         UNP Q9SCZ4           A         513         HIS         -         expression tag         UNP Q9SCZ4           A         514         SER         -         expression tag         UNP Q9SCZ4           A         515         GLN         -         expression tag         UNP Q9SCZ4           A         516         GLY         -         expression tag         UNP Q9SCZ4           B         504         MET         -         initiating methionine         UNP Q9SCZ4           B         505         GLY         -         expression tag         UNP Q9SCZ4           B         506         SER         -         expression tag         UNP Q9SCZ4           B         508         HIS         -         expression tag	A	506	SER	-	expression tag	UNP Q9SCZ4
A         509         HIS         -         expression tag         UNP Q9SCZ4           A         510         HIS         -         expression tag         UNP Q9SCZ4           A         511         HIS         -         expression tag         UNP Q9SCZ4           A         512         HIS         -         expression tag         UNP Q9SCZ4           A         513         HIS         -         expression tag         UNP Q9SCZ4           A         514         SER         -         expression tag         UNP Q9SCZ4           A         515         GLN         -         expression tag         UNP Q9SCZ4           A         516         GLY         -         expression tag         UNP Q9SCZ4           B         504         MET         -         initiating methionine         UNP Q9SCZ4           B         505         GLY         -         expression tag         UNP Q9SCZ4           B         506         SER         -         expression tag         UNP Q9SCZ4           B         507         SER         -         expression tag         UNP Q9SCZ4           B         508         HIS         -         expression tag	A	507	SER	-	expression tag	UNP Q9SCZ4
A         510         HIS         -         expression tag         UNP Q9SCZ4           A         511         HIS         -         expression tag         UNP Q9SCZ4           A         512         HIS         -         expression tag         UNP Q9SCZ4           A         513         HIS         -         expression tag         UNP Q9SCZ4           A         514         SER         -         expression tag         UNP Q9SCZ4           A         515         GLN         -         expression tag         UNP Q9SCZ4           A         516         GLY         -         expression tag         UNP Q9SCZ4           A         517         SER         -         expression tag         UNP Q9SCZ4           B         504         MET         -         initiating methionine         UNP Q9SCZ4           B         505         GLY         -         expression tag         UNP Q9SCZ4           B         506         SER         -         expression tag         UNP Q9SCZ4           B         507         SER         -         expression tag         UNP Q9SCZ4           B         508         HIS         -         expression tag	A	508	HIS	-	expression tag	UNP Q9SCZ4
A         511         HIS         -         expression tag         UNP Q9SCZ4           A         512         HIS         -         expression tag         UNP Q9SCZ4           A         513         HIS         -         expression tag         UNP Q9SCZ4           A         514         SER         -         expression tag         UNP Q9SCZ4           A         515         GLN         -         expression tag         UNP Q9SCZ4           A         516         GLY         -         expression tag         UNP Q9SCZ4           A         517         SER         -         expression tag         UNP Q9SCZ4           B         504         MET         -         initiating methionine         UNP Q9SCZ4           B         505         GLY         -         expression tag         UNP Q9SCZ4           B         506         SER         -         expression tag         UNP Q9SCZ4           B         507         SER         -         expression tag         UNP Q9SCZ4           B         508         HIS         -         expression tag         UNP Q9SCZ4           B         509         HIS         -         expression tag	A	509	HIS	-	expression tag	UNP Q9SCZ4
A         512         HIS         -         expression tag         UNP Q9SCZ4           A         513         HIS         -         expression tag         UNP Q9SCZ4           A         514         SER         -         expression tag         UNP Q9SCZ4           A         515         GLN         -         expression tag         UNP Q9SCZ4           A         516         GLY         -         expression tag         UNP Q9SCZ4           A         517         SER         -         expression tag         UNP Q9SCZ4           B         504         MET         -         initiating methionine         UNP Q9SCZ4           B         505         GLY         -         expression tag         UNP Q9SCZ4           B         506         SER         -         expression tag         UNP Q9SCZ4           B         507         SER         -         expression tag         UNP Q9SCZ4           B         508         HIS         -         expression tag         UNP Q9SCZ4           B         509         HIS         -         expression tag         UNP Q9SCZ4           B         510         HIS         -         expression tag	A	510	HIS	-	expression tag	UNP Q9SCZ4
A         513         HIS         -         expression tag         UNP Q9SCZ4           A         514         SER         -         expression tag         UNP Q9SCZ4           A         515         GLN         -         expression tag         UNP Q9SCZ4           A         516         GLY         -         expression tag         UNP Q9SCZ4           A         517         SER         -         expression tag         UNP Q9SCZ4           B         504         MET         -         initiating methionine         UNP Q9SCZ4           B         505         GLY         -         expression tag         UNP Q9SCZ4           B         506         SER         -         expression tag         UNP Q9SCZ4           B         507         SER         -         expression tag         UNP Q9SCZ4           B         508         HIS         -         expression tag         UNP Q9SCZ4           B         509         HIS         -         expression tag         UNP Q9SCZ4           B         510         HIS         -         expression tag         UNP Q9SCZ4           B         511         HIS         -         expression tag	A	511	HIS	-	expression tag	UNP Q9SCZ4
A         514         SER         -         expression tag         UNP Q9SCZ4           A         515         GLN         -         expression tag         UNP Q9SCZ4           A         516         GLY         -         expression tag         UNP Q9SCZ4           A         517         SER         -         expression tag         UNP Q9SCZ4           B         504         MET         -         initiating methionine         UNP Q9SCZ4           B         505         GLY         -         expression tag         UNP Q9SCZ4           B         506         SER         -         expression tag         UNP Q9SCZ4           B         507         SER         -         expression tag         UNP Q9SCZ4           B         508         HIS         -         expression tag         UNP Q9SCZ4           B         509         HIS         -         expression tag         UNP Q9SCZ4           B         510         HIS         -         expression tag         UNP Q9SCZ4           B         511         HIS         -         expression tag         UNP Q9SCZ4           B         512         HIS         -         expression tag	A	512	HIS	-	expression tag	UNP Q9SCZ4
A         515         GLN         -         expression tag         UNP Q9SCZ4           A         516         GLY         -         expression tag         UNP Q9SCZ4           A         517         SER         -         expression tag         UNP Q9SCZ4           B         504         MET         -         initiating methionine         UNP Q9SCZ4           B         505         GLY         -         expression tag         UNP Q9SCZ4           B         506         SER         -         expression tag         UNP Q9SCZ4           B         507         SER         -         expression tag         UNP Q9SCZ4           B         508         HIS         -         expression tag         UNP Q9SCZ4           B         509         HIS         -         expression tag         UNP Q9SCZ4           B         510         HIS         -         expression tag         UNP Q9SCZ4           B         511         HIS         -         expression tag         UNP Q9SCZ4           B         512         HIS         -         expression tag         UNP Q9SCZ4           B         513         HIS         -         expression tag	A	513	HIS	-	expression tag	UNP Q9SCZ4
A         516         GLY         -         expression tag         UNP Q9SCZ4           A         517         SER         -         expression tag         UNP Q9SCZ4           B         504         MET         -         initiating methionine         UNP Q9SCZ4           B         505         GLY         -         expression tag         UNP Q9SCZ4           B         506         SER         -         expression tag         UNP Q9SCZ4           B         507         SER         -         expression tag         UNP Q9SCZ4           B         508         HIS         -         expression tag         UNP Q9SCZ4           B         509         HIS         -         expression tag         UNP Q9SCZ4           B         510         HIS         -         expression tag         UNP Q9SCZ4           B         511         HIS         -         expression tag         UNP Q9SCZ4           B         512         HIS         -         expression tag         UNP Q9SCZ4           B         513         HIS         -         expression tag         UNP Q9SCZ4	A	514	SER	-	expression tag	UNP Q9SCZ4
A         517         SER         -         expression tag         UNP Q9SCZ4           B         504         MET         -         initiating methionine         UNP Q9SCZ4           B         505         GLY         -         expression tag         UNP Q9SCZ4           B         506         SER         -         expression tag         UNP Q9SCZ4           B         507         SER         -         expression tag         UNP Q9SCZ4           B         508         HIS         -         expression tag         UNP Q9SCZ4           B         509         HIS         -         expression tag         UNP Q9SCZ4           B         510         HIS         -         expression tag         UNP Q9SCZ4           B         511         HIS         -         expression tag         UNP Q9SCZ4           B         512         HIS         -         expression tag         UNP Q9SCZ4           B         513         HIS         -         expression tag         UNP Q9SCZ4	A	515	GLN	-	expression tag	UNP Q9SCZ4
B         504         MET         -         initiating methionine         UNP Q9SCZ4           B         505         GLY         -         expression tag         UNP Q9SCZ4           B         506         SER         -         expression tag         UNP Q9SCZ4           B         507         SER         -         expression tag         UNP Q9SCZ4           B         508         HIS         -         expression tag         UNP Q9SCZ4           B         509         HIS         -         expression tag         UNP Q9SCZ4           B         510         HIS         -         expression tag         UNP Q9SCZ4           B         511         HIS         -         expression tag         UNP Q9SCZ4           B         512         HIS         -         expression tag         UNP Q9SCZ4           B         513         HIS         -         expression tag         UNP Q9SCZ4	A	516	GLY	-	expression tag	UNP Q9SCZ4
B         505         GLY         -         expression tag         UNP Q9SCZ4           B         506         SER         -         expression tag         UNP Q9SCZ4           B         507         SER         -         expression tag         UNP Q9SCZ4           B         508         HIS         -         expression tag         UNP Q9SCZ4           B         509         HIS         -         expression tag         UNP Q9SCZ4           B         510         HIS         -         expression tag         UNP Q9SCZ4           B         511         HIS         -         expression tag         UNP Q9SCZ4           B         512         HIS         -         expression tag         UNP Q9SCZ4           B         513         HIS         -         expression tag         UNP Q9SCZ4	A	517	SER	_	expression tag	UNP Q9SCZ4
B         506         SER         -         expression tag         UNP Q9SCZ4           B         507         SER         -         expression tag         UNP Q9SCZ4           B         508         HIS         -         expression tag         UNP Q9SCZ4           B         509         HIS         -         expression tag         UNP Q9SCZ4           B         510         HIS         -         expression tag         UNP Q9SCZ4           B         511         HIS         -         expression tag         UNP Q9SCZ4           B         512         HIS         -         expression tag         UNP Q9SCZ4           B         513         HIS         -         expression tag         UNP Q9SCZ4	В	504	MET	-	initiating methionine	UNP Q9SCZ4
B         507         SER         -         expression tag         UNP Q9SCZ4           B         508         HIS         -         expression tag         UNP Q9SCZ4           B         509         HIS         -         expression tag         UNP Q9SCZ4           B         510         HIS         -         expression tag         UNP Q9SCZ4           B         511         HIS         -         expression tag         UNP Q9SCZ4           B         512         HIS         -         expression tag         UNP Q9SCZ4           B         513         HIS         -         expression tag         UNP Q9SCZ4	В	505	GLY	-	expression tag	UNP Q9SCZ4
B         508         HIS         -         expression tag         UNP Q9SCZ4           B         509         HIS         -         expression tag         UNP Q9SCZ4           B         510         HIS         -         expression tag         UNP Q9SCZ4           B         511         HIS         -         expression tag         UNP Q9SCZ4           B         512         HIS         -         expression tag         UNP Q9SCZ4           B         513         HIS         -         expression tag         UNP Q9SCZ4	В	506	SER	-	expression tag	UNP Q9SCZ4
B         509         HIS         -         expression tag         UNP Q9SCZ4           B         510         HIS         -         expression tag         UNP Q9SCZ4           B         511         HIS         -         expression tag         UNP Q9SCZ4           B         512         HIS         -         expression tag         UNP Q9SCZ4           B         513         HIS         -         expression tag         UNP Q9SCZ4	В	507	SER	-	expression tag	UNP Q9SCZ4
B         510         HIS         -         expression tag         UNP Q9SCZ4           B         511         HIS         -         expression tag         UNP Q9SCZ4           B         512         HIS         -         expression tag         UNP Q9SCZ4           B         513         HIS         -         expression tag         UNP Q9SCZ4	В	508	HIS	-	expression tag	UNP Q9SCZ4
B         511         HIS         -         expression tag         UNP Q9SCZ4           B         512         HIS         -         expression tag         UNP Q9SCZ4           B         513         HIS         -         expression tag         UNP Q9SCZ4	В	509	HIS	-	expression tag	UNP Q9SCZ4
B 512 HIS - expression tag UNP Q9SCZ4 B 513 HIS - expression tag UNP Q9SCZ4	В	510	HIS	_	expression tag	UNP Q9SCZ4
B 513 HIS - expression tag UNP Q9SCZ4	В	511	HIS	-	expression tag	UNP Q9SCZ4
	В	512	HIS	-	expression tag	UNP Q9SCZ4
B 514 SER - expression tag UNP Q9SCZ4	В	513	HIS	-	expression tag	UNP Q9SCZ4
	В	514	SER	-	expression tag	UNP Q9SCZ4



Chain	Residue	Modelled	Actual Comment		Reference
В	515	GLN	-	expression tag	UNP Q9SCZ4
В	516	GLY	-	expression tag	UNP Q9SCZ4
В	517	SER	-	expression tag	UNP Q9SCZ4

• Molecule 2 is ADENOSINE-5'-DIPHOSPHATE (three-letter code: ADP) (formula:  $C_{10}H_{15}N_5O_{10}P_2$ ) (labeled as "Ligand of Interest" by depositor).



Mol	Chain	Residues	Atoms				ZeroOcc	AltConf		
2	Λ	1	Total	С	N	О	Р	0	0	
2	A	1	27	10	5	10	2	U		
9	D	1	Total	С	N	О	Р	0	0	
	Б	1	27	10	5	10	2	U	U	

• Molecule 3 is MAGNESIUM ION (three-letter code: MG) (formula: Mg) (labeled as "Ligand of Interest" by depositor).

Mol	Chain	Residues	Atoms	ZeroOcc	AltConf
3	A	1	Total Mg 1 1	0	0
3	В	1	Total Mg 1 1	0	0

• Molecule 4 is water.



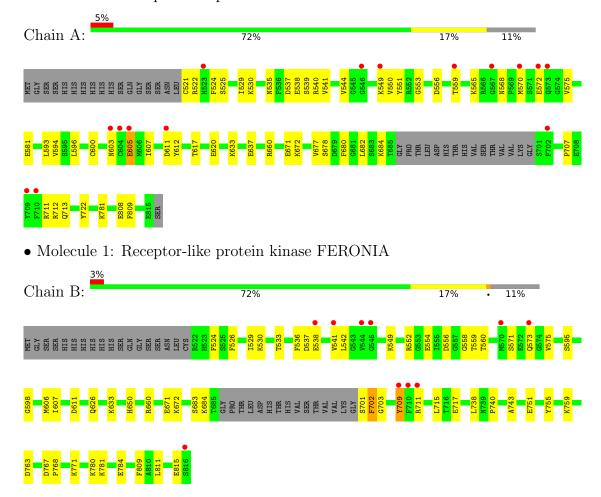
Mol	Chain	Residues	Atoms	ZeroOcc	AltConf
4	A	39	Total O 39 39	0	0
4	В	38	Total O 38 38	0	0



# 3 Residue-property plots (i)

These plots are drawn for all protein, RNA, DNA and oligosaccharide chains in the entry. The first graphic for a chain summarises the proportions of the various outlier classes displayed in the second graphic. The second graphic shows the sequence view annotated by issues in geometry and electron density. Residues are color-coded according to the number of geometric quality criteria for which they contain at least one outlier: green = 0, yellow = 1, orange = 2 and red = 3 or more. A red dot above a residue indicates a poor fit to the electron density (RSRZ > 2). Stretches of 2 or more consecutive residues without any outlier are shown as a green connector. Residues present in the sample, but not in the model, are shown in grey.

• Molecule 1: Receptor-like protein kinase FERONIA





# 4 Data and refinement statistics (i)

Property	Value	Source
Space group	P 1 21 1	Depositor
Cell constants	61.80Å 83.25Å 62.32Å	Donositon
a, b, c, $\alpha$ , $\beta$ , $\gamma$	$90.00^{\circ}$ $93.04^{\circ}$ $90.00^{\circ}$	Depositor
Resolution (Å)	61.71 - 2.28	Depositor
rtesolution (A)	61.71 - 2.28	EDS
% Data completeness	99.2 (61.71-2.28)	Depositor
(in resolution range)	99.4 (61.71-2.28)	EDS
$R_{merge}$	0.10	Depositor
$R_{sym}$	(Not available)	Depositor
$< I/\sigma(I) > 1$	1.48 (at 2.27Å)	Xtriage
Refinement program	PHENIX 1.15_3459	Depositor
υ .	0.197 , 0.247	Depositor
$R, R_{free}$	0.198 , $0.246$	DCC
$R_{free}$ test set	1367 reflections (4.77%)	wwPDB-VP
Wilson B-factor (Å <sup>2</sup> )	40.5	Xtriage
Anisotropy	0.416	Xtriage
Bulk solvent $k_{sol}(e/Å^3)$ , $B_{sol}(Å^2)$	0.37, 50.5	EDS
L-test for twinning <sup>2</sup>	$< L >=0.51, < L^2>=0.34$	Xtriage
Estimated twinning fraction	0.010 for l,-k,h	Xtriage
$F_o, F_c$ correlation	0.95	EDS
Total number of atoms	4627	wwPDB-VP
Average B, all atoms (Å <sup>2</sup> )	50.0	wwPDB-VP

Xtriage's analysis on translational NCS is as follows: The largest off-origin peak in the Patterson function is 7.86% of the height of the origin peak. No significant pseudotranslation is detected.

<sup>&</sup>lt;sup>2</sup>Theoretical values of <|L|>,  $<L^2>$  for acentric reflections are 0.5, 0.333 respectively for untwinned datasets, and 0.375, 0.2 for perfectly twinned datasets.



<sup>&</sup>lt;sup>1</sup>Intensities estimated from amplitudes.

## 5 Model quality (i)

## 5.1 Standard geometry (i)

Bond lengths and bond angles in the following residue types are not validated in this section: ADP, MG

The Z score for a bond length (or angle) is the number of standard deviations the observed value is removed from the expected value. A bond length (or angle) with |Z| > 5 is considered an outlier worth inspection. RMSZ is the root-mean-square of all Z scores of the bond lengths (or angles).

Mol Chain		Bond	lengths	Bond angles		
IVIOI	Chain	RMSZ	# Z  > 5	RMSZ	# Z  > 5	
1	A	0.46	0/2298	0.61	0/3096	
1	В	0.46	0/2298	0.63	1/3096 (0.0%)	
All	All	0.46	0/4596	0.62	1/6192 (0.0%)	

There are no bond length outliers.

All (1) bond angle outliers are listed below:

Mol	Chain	Res	Type	Atoms	Z	$Observed(^o)$	$Ideal(^{o})$
1	В	743	ALA	CB-CA-C	5.04	117.66	110.10

There are no chirality outliers.

There are no planarity outliers.

### 5.2 Too-close contacts (i)

In the following table, the Non-H and H(model) columns list the number of non-hydrogen atoms and hydrogen atoms in the chain respectively. The H(added) column lists the number of hydrogen atoms added and optimized by MolProbity. The Clashes column lists the number of clashes within the asymmetric unit, whereas Symm-Clashes lists symmetry-related clashes.

Mol	Chain	Non-H	H(model)	H(added)	Clashes	Symm-Clashes
1	A	2247	0	2237	32	3
1	В	2247	0	2237	34	3
2	A	27	0	12	3	0
2	В	27	0	12	0	0
3	A	1	0	0	1	0
3	В	1	0	0	0	0
4	A	39	0	0	8	0
4	В	38	0	0	3	0



Mol	Chain	Non-H	H(model)	H(added)	Clashes	Symm-Clashes
All	All	4627	0	4498	69	3

The all-atom clashscore is defined as the number of clashes found per 1000 atoms (including hydrogen atoms). The all-atom clashscore for this structure is 8.

All (69) close contacts within the same asymmetric unit are listed below, sorted by their clash magnitude.

Atom-1	Atom-2	Interatomic	Clash
Atom-1	Atom-2	${f distance}({ m \AA})$	overlap(Å)
2:A:901:ADP:O2B	4:A:1001:HOH:O	1.58	1.18
1:B:626:GLN:NE2	4:B:1001:HOH:O	1.82	1.06
2:A:901:ADP:O2A	4:A:1002:HOH:O	1.78	1.01
1:A:808:GLU:OE1	4:A:1003:HOH:O	1.87	0.91
1:A:603:ASN:HB2	1:A:605:GLU:OE2	1.94	0.68
1:B:559:THR:HG23	1:B:560:THR:HG23	1.75	0.67
2:A:901:ADP:O2B	3:A:902:MG:MG	1.38	0.67
1:B:671:GLU:HG3	1:B:672:LYS:HG3	1.76	0.66
1:A:572:GLU:HA	1:A:575:VAL:HB	1.77	0.66
1:B:767:ASP:OD2	4:B:1003:HOH:O	2.13	0.65
1:A:568:ASN:HD21	1:A:570:MET:HB3	1.62	0.64
1:B:530:LYS:HA	1:B:533:THR:HG22	1.82	0.61
1:B:529:ILE:HG21	1:B:607:ILE:HD13	1.83	0.60
1:B:811:LEU:O	1:B:815:GLU:HG2	2.04	0.57
1:A:537:ASP:OD2	1:A:539:SER:HB3	2.03	0.57
1:B:709:TYR:CE2	1:B:715:LEU:HD13	2.41	0.56
1:B:538:GLU:HA	1:B:541:VAL:HG23	1.89	0.55
1:B:533:THR:HG23	1:B:536:PHE:H	1.72	0.54
1:B:683:SER:O	1:B:684:LYS:HE2	2.06	0.54
1:B:701:SER:HB3	4:B:1033:HOH:O	2.09	0.53
1:B:781:LYS:HE3	1:B:809:PHE:CD2	2.45	0.52
1:A:550:VAL:HG22	1:A:565:LYS:HG2	1.90	0.52
1:A:660:ARG:HD3	1:A:682:LEU:O	2.10	0.52
1:B:542:LEU:HD11	1:B:552:ARG:HB2	1.93	0.51
1:B:537:ASP:OD1	1:B:537:ASP:N	2.39	0.51
1:B:554:GLU:HB3	1:B:558:GLY:HA2	1.93	0.50
1:A:612:TYR:O	4:A:1004:HOH:O	2.20	0.50
1:A:808:GLU:OE1	4:A:1005:HOH:O	2.20	0.49
1:B:529:ILE:O	1:B:533:THR:HG22	2.12	0.48
1:A:611:ASP:N	1:A:611:ASP:OD1	2.46	0.48
1:A:633:LYS:HE3	1:A:637:GLU:OE2	2.13	0.48
1:A:684:LYS:NZ	4:A:1008:HOH:O	2.26	0.48
1:B:660:ARG:NH2	1:B:684:LYS:HE3	2.29	0.48



 $Continued\ from\ previous\ page...$ 

A 1 1		Interatomic	Clash
Atom-1	Atom-2	${\rm distance}(\mathring{\rm A})$	overlap (Å)
1:B:702:PHE:HB3	1:B:738:LEU:CD2	2.44	0.47
1:A:600:CYS:HB3	1:A:607:ILE:HB	1.96	0.47
1:A:660:ARG:NH1	1:A:684:LYS:HE2	2.29	0.47
1:A:713:GLN:HG3	4:A:1023:HOH:O	2.14	0.46
1:A:671:GLU:HG2	1:A:672:LYS:HD2	1.98	0.46
1:A:530:LYS:HG2	1:A:535:ASN:HA	1.97	0.46
1:B:571:SER:OG	1:B:573:GLN:NE2	2.49	0.46
1:A:525:SER:O	1:A:529:ILE:HG12	2.16	0.46
1:A:707:PRO:HD3	1:A:722:TYR:CZ	2.52	0.45
1:B:633:LYS:HD3	1:B:815:GLU:OE2	2.16	0.45
1:B:660:ARG:HH21	1:B:684:LYS:HE3	1.81	0.45
1:B:768:PRO:HA	1:B:771:LYS:HG3	1.99	0.45
1:B:595:SER:HB3	1:B:611:ASP:OD2	2.16	0.44
1:B:556:ASP:HB2	1:B:559:THR:HG22	1.99	0.44
1:B:755:TYR:CZ	1:B:759:LYS:HD2	2.53	0.44
1:A:781:LYS:HE3	1:A:809:PHE:CD2	2.53	0.44
1:A:538:GLU:HA	1:A:541:VAL:HG23	2.00	0.43
1:A:617:THR:OG1	1:A:620:GLU:HG3	2.18	0.43
1:B:524:PHE:HE1	1:B:598:GLY:HA3	1.83	0.43
1:B:703:GLY:N	1:B:738:LEU:HD22	2.34	0.43
1:B:633:LYS:HE3	1:B:815:GLU:OE1	2.19	0.43
1:A:671:GLU:CD	1:A:672:LYS:HD2	2.39	0.43
1:A:522:ARG:HD2	1:A:524:PHE:CZ	2.53	0.42
1:B:650:HIS:CE1	1:B:717:GLU:HB2	2.53	0.42
1:A:581:GLU:OE2	1:A:680:PHE:N	2.52	0.42
1:B:709:TYR:CZ	1:B:715:LEU:HD13	2.54	0.42
1:B:780:LYS:O	1:B:784:GLU:HG3	2.20	0.42
1:B:526:PHE:CE2	1:B:530:LYS:HD2	2.55	0.42
1:A:544:VAL:HG22	1:A:549:LYS:HD3	2.02	0.41
1:A:549:LYS:HB2	1:A:551:TYR:CE1	2.56	0.41
1:A:540:ARG:NH1	1:A:553:GLY:HA2	2.36	0.41
1:B:575:VAL:HG22	1:B:606:MET:SD	2.61	0.41
1:A:521:CYS:N	4:A:1013:HOH:O	2.53	0.41
1:A:593:LEU:HD23	1:A:677:VAL:HB	2.03	0.41
1:A:594:VAL:HG21	1:A:678:SER:HB3	2.03	0.40
1:A:556:ASP:O	1:A:559:THR:HG22	2.21	0.40

All (3) symmetry-related close contacts are listed below. The label for Atom-2 includes the symmetry operator and encoded unit-cell translations to be applied.



Atom-1	Atom-2	$\begin{array}{c} {\rm Interatomic} \\ {\rm distance} \ ({\rm \AA}) \end{array}$	Clash overlap (Å)
1:A:549:LYS:NZ	1:B:558:GLY:O[2_545]	2.16	0.04
1:A:712:ARG:NH1	1:B:740:PRO:O[1_455]	2.18	0.02
1:A:711:ARG:NH2	1:B:751:GLU:OE2[1_455]	2.19	0.01

## 5.3 Torsion angles (i)

#### 5.3.1 Protein backbone (i)

In the following table, the Percentiles column shows the percent Ramachandran outliers of the chain as a percentile score with respect to all X-ray entries followed by that with respect to entries of similar resolution.

The Analysed column shows the number of residues for which the backbone conformation was analysed, and the total number of residues.

Mol	Chain	Analysed	Favoured	Allowed	Outliers	Percer	ntiles
1	A	276/313 (88%)	269 (98%)	7 (2%)	0	100	100
1	В	276/313 (88%)	265 (96%)	11 (4%)	0	100	100
All	All	552/626 (88%)	534 (97%)	18 (3%)	0	100	100

There are no Ramachandran outliers to report.

#### 5.3.2 Protein sidechains (i)

In the following table, the Percentiles column shows the percent sidechain outliers of the chain as a percentile score with respect to all X-ray entries followed by that with respect to entries of similar resolution.

The Analysed column shows the number of residues for which the sidechain conformation was analysed, and the total number of residues.

Mol	Chain	Analysed	Rotameric	Outliers	Percentiles		
1	A	241/270 (89%)	239 (99%)	2 (1%)	81 90		
1	В	241/270~(89%)	236 (98%)	5 (2%)	53 68		
All	All	482/540 (89%)	475 (98%)	7 (2%)	65 77		

All (7) residues with a non-rotameric sidechain are listed below:

Mol	Chain	Res	Type
1	A	596	LEU



Mol	Chain	Res	Type
1	A	605	GLU
1	В	549	LYS
1	В	702	PHE
1	В	709	TYR
1	В	711	ARG
1	В	763	ASP

Sometimes sidechains can be flipped to improve hydrogen bonding and reduce clashes. All (1) such sidechains are listed below:

Mol	Chain	Res	Type	
1	A	523	HIS	

#### 5.3.3 RNA (i)

There are no RNA molecules in this entry.

### 5.4 Non-standard residues in protein, DNA, RNA chains (i)

There are no non-standard protein/DNA/RNA residues in this entry.

## 5.5 Carbohydrates (i)

There are no monosaccharides in this entry.

## 5.6 Ligand geometry (i)

Of 4 ligands modelled in this entry, 2 are monoatomic - leaving 2 for Mogul analysis.

In the following table, the Counts columns list the number of bonds (or angles) for which Mogul statistics could be retrieved, the number of bonds (or angles) that are observed in the model and the number of bonds (or angles) that are defined in the Chemical Component Dictionary. The Link column lists molecule types, if any, to which the group is linked. The Z score for a bond length (or angle) is the number of standard deviations the observed value is removed from the expected value. A bond length (or angle) with |Z| > 2 is considered an outlier worth inspection. RMSZ is the root-mean-square of all Z scores of the bond lengths (or angles).

Mol	Trino	Chain	Dag	Link	Вс	ond leng	ths	В	ond ang	les
MOI	Type	Chain	Res	Lilik	Counts	RMSZ	# Z  > 2	Counts	RMSZ	# Z >2
2	ADP	В	901	3	24,29,29	0.99	2 (8%)	29,45,45	1.37	3 (10%)
2	ADP	A	901	3	24,29,29	0.79	1 (4%)	29,45,45	0.85	1 (3%)



In the following table, the Chirals column lists the number of chiral outliers, the number of chiral centers analysed, the number of these observed in the model and the number defined in the Chemical Component Dictionary. Similar counts are reported in the Torsion and Rings columns. '-' means no outliers of that kind were identified.

Mol	Type	Chain	Res	Link	Chirals	Torsions	Rings
2	ADP	В	901	3	-	7/12/32/32	0/3/3/3
2	ADP	A	901	3	-	3/12/32/32	0/3/3/3

#### All (3) bond length outliers are listed below:

Mol	Chain	$\operatorname{Res}$	Type	Atoms	$\mathbf{Z}$	$\operatorname{Observed}(\operatorname{\AA})$	$\operatorname{Ideal}( ext{\AA})$
2	В	901	ADP	C5-C4	2.40	1.47	1.40
2	A	901	ADP	C8-N7	-2.17	1.30	1.34
2	В	901	ADP	C2-N3	2.03	1.35	1.32

#### All (4) bond angle outliers are listed below:

Mol	Chain	Res	Type	Atoms	$\mathbf{Z}$	$Observed(^o)$	$\operatorname{Ideal}({}^{o})$
2	В	901	ADP	N3-C2-N1	-3.66	122.96	128.68
2	В	901	ADP	C4-C5-N7	-2.81	106.47	109.40
2	В	901	ADP	PA-O3A-PB	-2.70	123.58	132.83
2	A	901	ADP	C5-C6-N6	2.22	123.72	120.35

There are no chirality outliers.

All (10) torsion outliers are listed below:

Mol	Chain	Res	Type	Atoms
2	В	901	ADP	C3'-C4'-C5'-O5'
2	A	901	ADP	PA-O3A-PB-O1B
2	В	901	ADP	O4'-C4'-C5'-O5'
2	В	901	ADP	PB-O3A-PA-O2A
2	A	901	ADP	O4'-C4'-C5'-O5'
2	A	901	ADP	C3'-C4'-C5'-O5'
2	В	901	ADP	PB-O3A-PA-O1A
2	В	901	ADP	C5'-O5'-PA-O3A
2	В	901	ADP	C5'-O5'-PA-O1A
2	В	901	ADP	C5'-O5'-PA-O2A

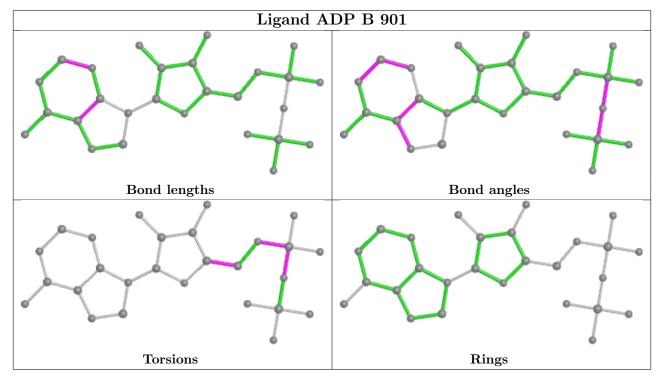
There are no ring outliers.

1 monomer is involved in 3 short contacts:

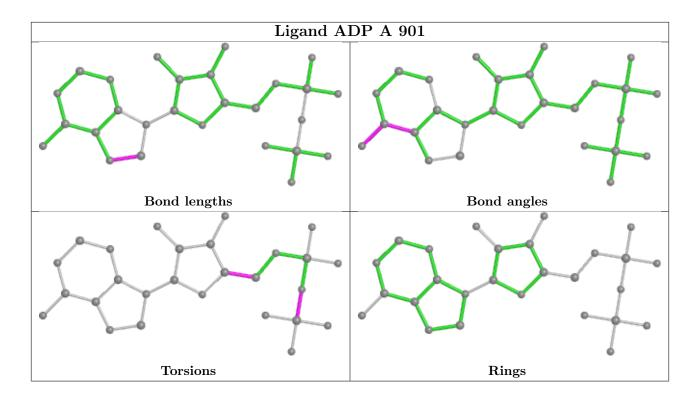


Mol	Chain	Res	Type	Clashes	Symm-Clashes
2	A	901	ADP	3	0

The following is a two-dimensional graphical depiction of Mogul quality analysis of bond lengths, bond angles, torsion angles, and ring geometry for all instances of the Ligand of Interest. In addition, ligands with molecular weight > 250 and outliers as shown on the validation Tables will also be included. For torsion angles, if less then 5% of the Mogul distribution of torsion angles is within 10 degrees of the torsion angle in question, then that torsion angle is considered an outlier. Any bond that is central to one or more torsion angles identified as an outlier by Mogul will be highlighted in the graph. For rings, the root-mean-square deviation (RMSD) between the ring in question and similar rings identified by Mogul is calculated over all ring torsion angles. If the average RMSD is greater than 60 degrees and the minimal RMSD between the ring in question and any Mogul-identified rings is also greater than 60 degrees, then that ring is considered an outlier. The outliers are highlighted in purple. The color gray indicates Mogul did not find sufficient equivalents in the CSD to analyse the geometry.







## 5.7 Other polymers (i)

There are no such residues in this entry.

## 5.8 Polymer linkage issues (i)

There are no chain breaks in this entry.



## 6 Fit of model and data (i)

### 6.1 Protein, DNA and RNA chains (i)

In the following table, the column labelled '#RSRZ>2' contains the number (and percentage) of RSRZ outliers, followed by percent RSRZ outliers for the chain as percentile scores relative to all X-ray entries and entries of similar resolution. The OWAB column contains the minimum, median,  $95^{th}$  percentile and maximum values of the occupancy-weighted average B-factor per residue. The column labelled 'Q< 0.9' lists the number of (and percentage) of residues with an average occupancy less than 0.9.

Mol	Chain	Analysed	<RSRZ $>$	$\#\mathrm{RSRZ}{>}2$	$OWAB(A^2)$	Q<0.9
1	A	280/313 (89%)	0.46	15 (5%) 25 31	27, 47, 77, 94	0
1	В	280/313 (89%)	0.36	10 (3%) 42 48	29, 47, 71, 80	0
All	All	560/626 (89%)	0.41	25 (4%) 33 39	27, 47, 74, 94	0

All (25) RSRZ outliers are listed below:

Mol	Chain	Res	Type	RSRZ
1	A	570	MET	8.9
1	A	604	CYS	6.1
1	A	546	GLY	3.9
1	В	709	TYR	3.8
1	A	603	ASN	3.6
1	В	711	ARG	3.5
1	В	541	VAL	3.3
1	A	573	GLN	3.1
1	A	523	HIS	3.0
1	A	567	GLY	3.0
1	A	605	GLU	2.9
1	A	709	TYR	2.9
1	В	710	PHE	2.8
1	В	570	MET	2.7
1	A	559	THR	2.7
1	В	573	GLN	2.6
1	В	538	GLU	2.6
1	В	544	VAL	2.6
1	A	710	PHE	2.4
1	A	611	ASP	2.3
1	A	702	PHE	2.3
1	A	572	GLU	2.2
1	A	549	LYS	2.1
1	В	545	GLY	2.0



Mol	Chain	Res	Type	RSRZ
1	В	816	SER	2.0

#### Non-standard residues in protein, DNA, RNA chains (i) 6.2

There are no non-standard protein/DNA/RNA residues in this entry.

#### Carbohydrates (i) 6.3

There are no monosaccharides in this entry.

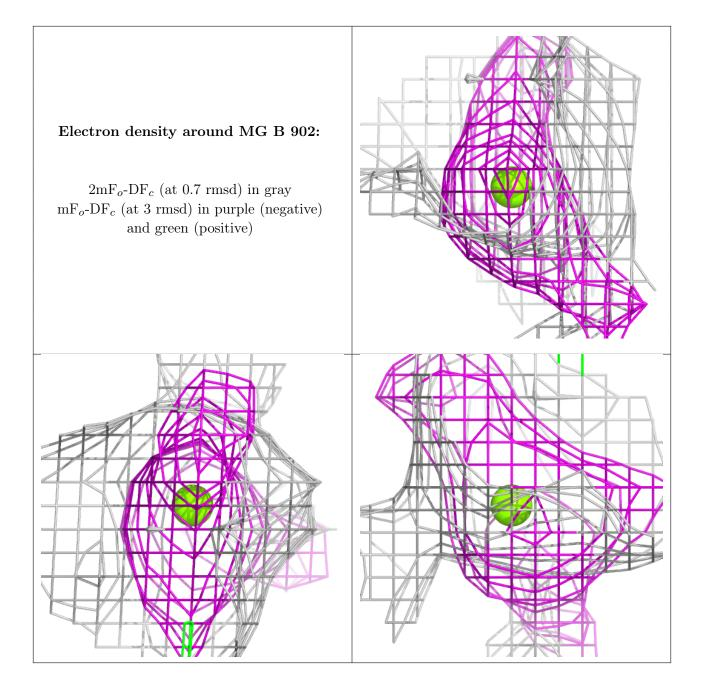
#### Ligands (i) 6.4

In the following table, the Atoms column lists the number of modelled atoms in the group and the number defined in the chemical component dictionary. The B-factors column lists the minimum, median,  $95^{th}$  percentile and maximum values of B factors of atoms in the group. The column labelled 'Q< 0.9' lists the number of atoms with occupancy less than 0.9.

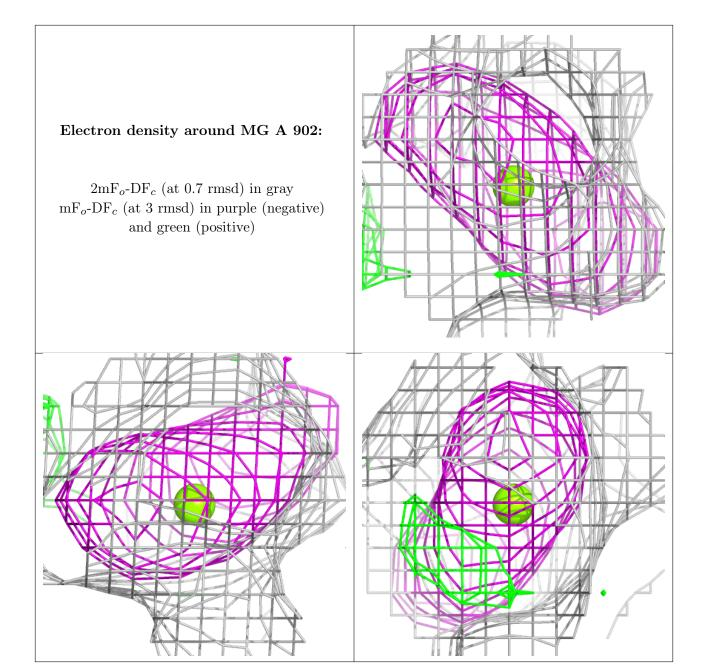
Mol	Type	Chain	Res	Atoms	RSCC	RSR	$\mathbf{B} ext{-}\mathbf{factors}(\mathbf{\mathring{A}}^2)$	Q<0.9
3	MG	В	902	1/1	0.67	0.28	30,30,30,30	0
3	MG	A	902	1/1	0.81	0.24	30,30,30,30	0
2	ADP	A	901	27/27	0.83	0.14	46,76,139,146	0
2	ADP	В	901	27/27	0.91	0.15	44,80,139,146	0

The following is a graphical depiction of the model fit to experimental electron density of all instances of the Ligand of Interest. In addition, ligands with molecular weight > 250 and outliers as shown on the geometry validation Tables will also be included. Each fit is shown from different orientation to approximate a three-dimensional view.

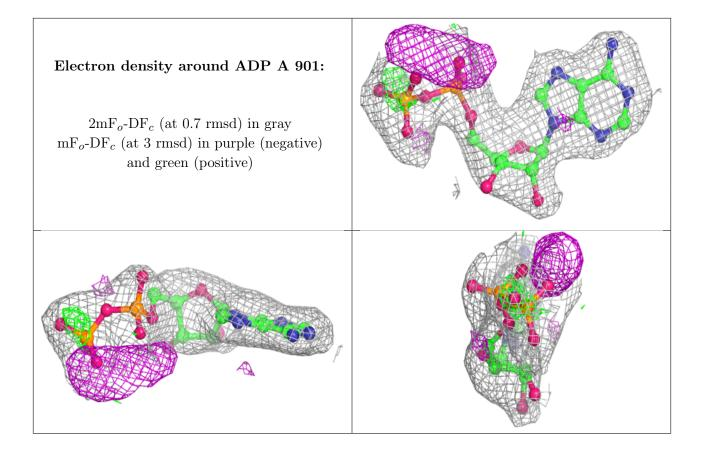




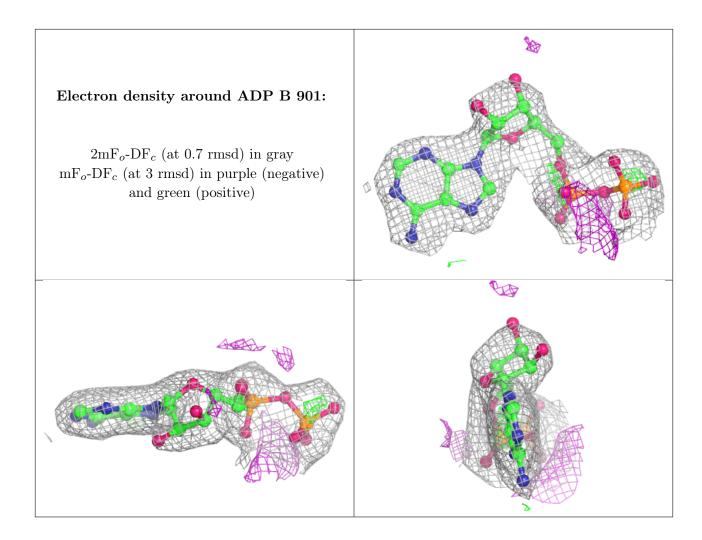












## 6.5 Other polymers (i)

There are no such residues in this entry.

