

Full wwPDB X-ray Structure Validation Report (i)

Mar 3, 2024 – 11:53 PM EST

PDB ID : 6UFG

Title : Co-crystal structure of M. tuberculosis ileS T-box in complex with tRNA-3'-

OH

Authors: Battaglia, R.A.; Grigg, J.C.; Ke, A.

Deposited on : 2019-09-24

Resolution : 2.93 Å(reported)

This is a Full wwPDB X-ray Structure Validation Report for a publicly released PDB entry.

We welcome your comments at validation@mail.wwpdb.org
A user guide is available at

https://www.wwpdb.org/validation/2017/XrayValidationReportHelp with specific help available everywhere you see the (i) symbol.

The types of validation reports are described at http://www.wwpdb.org/validation/2017/FAQs#types.

The following versions of software and data (see references (1)) were used in the production of this report:

 $Mol Probity \quad : \quad 4.02b\text{--}467$

Mogul: 1.8.5 (274361), CSD as541be (2020)

Xtriage (Phenix) : 1.13

EDS : 2.36

Percentile statistics : 20191225.v01 (using entries in the PDB archive December 25th 2019)

 $Refmac \quad : \quad 5.8.0158$

CCP4 : 7.0.044 (Gargrove)

Ideal geometry (proteins) : Engh & Huber (2001) Ideal geometry (DNA, RNA) : Parkinson et al. (1996)

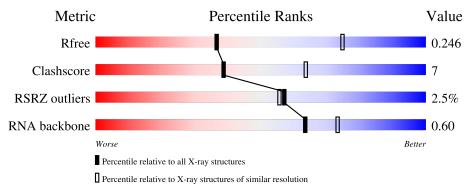
Validation Pipeline (wwPDB-VP) : 2.36

1 Overall quality at a glance (i)

The following experimental techniques were used to determine the structure: X-RAY DIFFRACTION

The reported resolution of this entry is 2.93 Å.

Percentile scores (ranging between 0-100) for global validation metrics of the entry are shown in the following graphic. The table shows the number of entries on which the scores are based.



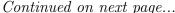
Whole archive Similar resolution Metric (#Entries)(#Entries, resolution range(Å)) \mathbf{R}_{free} 2307 (2.94-2.90) 130704 Clashscore 141614 2531 (2.94-2.90) RSRZ outliers 127900 2248 (2.94-2.90) RNA backbone 3102 1001 (3.18-2.66)

The table below summarises the geometric issues observed across the polymeric chains and their fit to the electron density. The red, orange, yellow and green segments of the lower bar indicate the fraction of residues that contain outliers for >=3, 2, 1 and 0 types of geometric quality criteria respectively. A grey segment represents the fraction of residues that are not modelled. The numeric value for each fraction is indicated below the corresponding segment, with a dot representing fractions <=5% The upper red bar (where present) indicates the fraction of residues that have poor fit to the electron density. The numeric value is given above the bar.

Mol	Chain	Length	Quality of chain				
1	В	77	53%	42%	5%		
2	A	166	69%	25%			

The following table lists non-polymeric compounds, carbohydrate monomers and non-standard residues in protein, DNA, RNA chains that are outliers for geometric or electron-density-fit criteria:

Mol	Type	Chain	Res	Chirality	Geometry	Clashes	Electron density
3	MG	A	202	-	-	=	X





Continued from previous page...

Mol	Type	Chain	Res	Chirality	Geometry	Clashes	Electron density
3	MG	A	206	-	-	-	X
3	MG	В	101	-	-	-	X
3	MG	В	102	-	-	-	X
4	K	A	211	-	-	-	X



2 Entry composition (i)

There are 4 unique types of molecules in this entry. The entry contains 5154 atoms, of which 0 are hydrogens and 0 are deuteriums.

In the tables below, the ZeroOcc column contains the number of atoms modelled with zero occupancy, the AltConf column contains the number of residues with at least one atom in alternate conformation and the Trace column contains the number of residues modelled with at most 2 atoms.

• Molecule 1 is a RNA chain called RNA (77-MER).

Mo	ol	Chain	Residues	Atoms			ZeroOcc	AltConf	Trace		
1		В	77	Total 1644	C 734	N 298	O 536	P 76	0	0	0

• Molecule 2 is a RNA chain called RNA (166-MER).

\mathbf{Mol}	Chain	Residues	Atoms			ZeroOcc	AltConf	Trace		
2	A	162	Total 3495	C 1549	N 650	O 1131	P 165	0	0	0

• Molecule 3 is MAGNESIUM ION (three-letter code: MG) (formula: Mg).

Mol	Chain	Residues	Atoms	ZeroOcc	AltConf
3	В	2	Total Mg 2 2	0	0
3	A	9	Total Mg 9 9	0	0

• Molecule 4 is POTASSIUM ION (three-letter code: K) (formula: K).

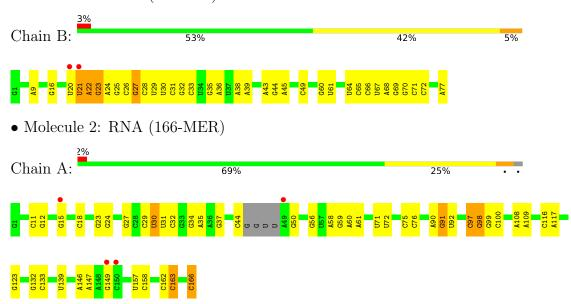
Mol	Chain	Residues	Atoms	ZeroOcc	AltConf
4	В	2	Total K 2 2	0	0
4	A	2	Total K 2 2	0	0



3 Residue-property plots (i)

These plots are drawn for all protein, RNA, DNA and oligosaccharide chains in the entry. The first graphic for a chain summarises the proportions of the various outlier classes displayed in the second graphic. The second graphic shows the sequence view annotated by issues in geometry and electron density. Residues are color-coded according to the number of geometric quality criteria for which they contain at least one outlier: green = 0, yellow = 1, orange = 2 and red = 3 or more. A red dot above a residue indicates a poor fit to the electron density (RSRZ > 2). Stretches of 2 or more consecutive residues without any outlier are shown as a green connector. Residues present in the sample, but not in the model, are shown in grey.

• Molecule 1: RNA (77-MER)





4 Data and refinement statistics (i)

Property	Value	Source
Space group	P 41	Depositor
Cell constants	77.21Å 77.21Å 172.75Å	Donositor
a, b, c, α , β , γ	90.00° 90.00° 90.00°	Depositor
Resolution (Å)	77.21 - 2.93	Depositor
resolution (A)	77.21 - 2.93	EDS
% Data completeness	99.3 (77.21-2.93)	Depositor
(in resolution range)	99.3 (77.21-2.93)	EDS
R_{merge}	0.08	Depositor
R_{sym}	(Not available)	Depositor
$< I/\sigma(I) > 1$	1.30 (at 2.91Å)	Xtriage
Refinement program	PHENIX 1.15.2_3472	Depositor
D D.	0.198 , 0.235	Depositor
R, R_{free}	0.209 , 0.246	DCC
R_{free} test set	1991 reflections (9.21%)	wwPDB-VP
Wilson B-factor (Å ²)	92.2	Xtriage
Anisotropy	0.429	Xtriage
Bulk solvent $k_{sol}(e/Å^3)$, $B_{sol}(Å^2)$	0.27 , 84.2	EDS
L-test for twinning ²	$< L >=0.49, < L^2>=0.33$	Xtriage
Estimated twinning fraction	0.055 for h,-k,-l	Xtriage
F_o, F_c correlation	0.95	EDS
Total number of atoms	5154	wwPDB-VP
Average B, all atoms (Å ²)	116.0	wwPDB-VP

Xtriage's analysis on translational NCS is as follows: The largest off-origin peak in the Patterson function is 4.03% of the height of the origin peak. No significant pseudotranslation is detected.

²Theoretical values of <|L|>, $<L^2>$ for acentric reflections are 0.5, 0.333 respectively for untwinned datasets, and 0.375, 0.2 for perfectly twinned datasets.



¹Intensities estimated from amplitudes.

5 Model quality (i)

5.1 Standard geometry (i)

Bond lengths and bond angles in the following residue types are not validated in this section: GTP, CCC, K, MG

The Z score for a bond length (or angle) is the number of standard deviations the observed value is removed from the expected value. A bond length (or angle) with |Z| > 5 is considered an outlier worth inspection. RMSZ is the root-mean-square of all Z scores of the bond lengths (or angles).

Mol Chain		Bond	lengths	Bond angles		
IVIOI	Chain	RMSZ	# Z > 5	RMSZ	# Z > 5	
1	В	0.28	0/1838	0.83	0/2865	
2	A	0.30	0/3848	0.82	1/6002 (0.0%)	
All	All	0.29	0/5686	0.82	1/8867 (0.0%)	

There are no bond length outliers.

All (1) bond angle outliers are listed below:

Mol	Chain	Res	Type	Atoms	\mathbf{Z}	$Observed(^o)$	$\operatorname{Ideal}(^{o})$
2	A	30	U	O4'-C1'-N1	5.00	112.20	108.20

There are no chirality outliers.

There are no planarity outliers.

5.2 Too-close contacts (i)

In the following table, the Non-H and H(model) columns list the number of non-hydrogen atoms and hydrogen atoms in the chain respectively. The H(added) column lists the number of hydrogen atoms added and optimized by MolProbity. The Clashes column lists the number of clashes within the asymmetric unit, whereas Symm-Clashes lists symmetry-related clashes.

Mol	Chain	Non-H	H(model)	H(added)	Clashes	Symm-Clashes
1	В	1644	0	834	30	0
2	A	3495	0	1764	28	0
3	A	9	0	0	0	0
3	В	2	0	0	0	0
4	A	2	0	0	0	0
4	В	2	0	0	0	0
All	All	5154	0	2598	58	0



The all-atom clash score is defined as the number of clashes found per 1000 atoms (including hydrogen atoms). The all-atom clash score for this structure is 7.

All (58) close contacts within the same asymmetric unit are listed below, sorted by their clash magnitude.

2:A:59:G:H2' 2:A:60:A:H8	Atom-1	Atom-2	Interatomic	Clash
2:A:60:A:H2' 2:A:61:A:H8 1.57 0.70 1:B:27:G:O6 1:B:45:A:N1 2.25 0.69 2:A:97:C:H4' 2:A:98:G:H5' 1.76 0.67 1:B:23:G:H2' 1:B:24:A:H8 1.60 0.66 2:A:157:U:H2' 2:A:158:C:C6 2.32 0.65 1:B:21:U:H3' 1:B:22:A:H5" 1.80 0.62 2:A:162:C:H2' 2:A:163:C:C6 2.35 0.61 1:B:43:A:H2' 1:B:44:G:H8 1.66 0.59 1:B:21:U:H5" 1:B:22:A:OP2 2.02 0.59 1:B:35:G:H2' 1:B:36:A:C8 2.39 0.58 2:A:97:C:OP1 2:A:98:G:H5" 2.04 0.57 2:A:60:A:H2' 2:A:61:A:C8 2.39 0.56 1:B:4:A:H2' 1:B:25:G:C8 2.41 0.56 1:B:69:G:H2' 1:B:70:G:H8 1.72 0.54 1:B:4:G:R2' 2:A:30:U:H5" 1.89 0.54 2:A:19:C:H2' 2:A:30:U:H5" 1.89 0.54 2:A:19:G:G:B 2.43 0.53	2 4 70 0 110	2 4 60 4 110	distance (Å)	overlap (Å)
1:B:27:G:O6 1:B:45:A:N1 2.25 0.69 2:A:97:C:H4' 2:A:98:G:H5' 1.76 0.67 1:B:23:G:H2' 1:B:24:A:H8 1.60 0.66 2:A:157:U:H2' 2:A:158:C:C6 2.32 0.65 1:B:21:U:H3' 1:B:22:A:H5" 1.80 0.62 2:A:162:C:H2' 2:A:163:C:C6 2.35 0.61 1:B:43:A:H2' 1:B:44:G:H8 1.66 0.59 1:B:21:U:H5" 1:B:22:A:OP2 2.02 0.59 1:B:35:G:H2' 1:B:36:A:C8 2.39 0.58 2:A:97:C:OP1 2:A:98:G:H5" 2.04 0.57 2:A:60:A:H2' 2:A:61:A:C8 2.39 0.56 1:B:24:A:H2' 1:B:25:G:C8 2.41 0.56 1:B:43:A:H2' 1:B:70:G:H8 1.72 0.54 1:B:43:A:H2' 1:B:44:G:C8 2.42 0.54 2:A:196:C:H2' 2:A:30:U:H5" 1.89 0.54 2:A:116:C:H2' 2:A:117:A:C8 2.42 0.54 1:B:69:G:H2' 1:B:67:U:H6 1				
2:A:97:C:H4' 2:A:98:G:H5' 1.76 0.67 1:B:23:G:H2' 1:B:24:A:H8 1.60 0.66 2:A:157:U:H2' 2:A:158:C:C6 2.32 0.65 1:B:21:U:H3' 1:B:22:A:H5'' 1.80 0.62 2:A:162:C:H2' 2:A:163:C:C6 2.35 0.61 1:B:43:A:H2' 1:B:44:G:H8 1.66 0.59 1:B:21:U:H5'' 1:B:22:A:OP2 2.02 0.59 1:B:35:G:H2' 1:B:36:A:C8 2.39 0.58 2:A:97:C:OP1 2:A:98:G:H5'' 2.04 0.57 2:A:60:A:H2' 2:A:98:G:H5'' 2.04 0.57 2:A:60:A:H2' 1:B:70:G:R8 2.39 0.56 1:B:24:A:H2' 1:B:70:G:R8 2.41 0.56 1:B:43:A:H2' 1:B:44:G:C8 2.41 0.54 2:A:29:C:H2' 2:A:30:U:H5'' 1.89 0.54 2:A:116:C:H2' 2:A:31:U:H5'' 1.89 0.54 2:A:116:C:H2' 1:B:70:G:C8 2.43 0.53 1:B:66:C:H2' 1:B:67:U:H6				
1:B:23:G:H2' 1:B:24:A:H8 1.60 0.66 2:A:157:U:H2' 2:A:158:C:C6 2.32 0.65 1:B:21:U:H3' 1:B:22:A:H5'' 1.80 0.62 2:A:162:C:H2' 2:A:163:C:C6 2.35 0.61 1:B:43:A:H2' 1:B:44:G:H8 1.66 0.59 1:B:21:U:H5'' 1:B:22:A:OP2 2.02 0.59 1:B:35:G:H2' 1:B:36:A:C8 2.39 0.58 2:A:97:C:OP1 2:A:98:G:H5'' 2.04 0.57 2:A:60:A:H2' 2:A:98:G:H5'' 2.04 0.57 2:A:60:A:H2' 1:B:25:G:C8 2.41 0.56 1:B:24:A:H2' 1:B:25:G:C8 2.41 0.56 1:B:43:A:H2' 1:B:44:G:C8 2.42 0.54 2:A:29:C:H2' 2:A:30:U:H5'' 1.89 0.54 2:A:116:C:H2' 2:A:30:U:H5'' 1.89 0.54 2:B:69:G:H2' 1:B:67:U:H6 1.76 0.51 1:B:24:A:H2' 1:B:67:U:H6 1.76 0.51 1:B:64:U:H2' 1:B:65:C:C6		_		
2:A:157:U:H2' 2:A:158:C:C6 2.32 0.65 1:B:21:U:H3' 1:B:22:A:H5'' 1.80 0.62 2:A:162:C:H2' 2:A:163:C:C6 2.35 0.61 1:B:43:A:H2' 1:B:44:G:H8 1.66 0.59 1:B:21:U:H5'' 1:B:22:A:OP2 2.02 0.59 1:B:35:G:H2' 1:B:36:A:C8 2.39 0.58 2:A:97:C:OP1 2:A:98:G:H5'' 2.04 0.57 2:A:60:A:H2' 2:A:61:A:C8 2.39 0.56 1:B:24:A:H2' 1:B:25:G:C8 2.41 0.56 1:B:69:G:H2' 1:B:70:G:H8 1.72 0.54 1:B:43:A:H2' 1:B:44:G:C8 2.42 0.54 2:A:29:C:H2' 2:A:30:U:H5'' 1.89 0.54 2:A:116:C:H2' 2:A:117:A:C8 2.42 0.54 1:B:69:G:H2' 1:B:70:G:C8 2.43 0.53 1:B:66:C:H2' 1:B:70:G:C8 2.43 0.53 1:B:66:C:H2' 1:B:67:U:H6 1.76 0.51 1:B:24:A:H2' 1:B:65:C:C6 <t< td=""><td></td><td></td><td></td><td></td></t<>				
1:B:21:U:H3' 1:B:22:A:H5'' 1.80 0.62 2:A:162:C:H2' 2:A:163:C:C6 2.35 0.61 1:B:43:A:H2' 1:B:44:G:H8 1.66 0.59 1:B:21:U:H5'' 1:B:22:A:OP2 2.02 0.59 1:B:35:G:H2' 1:B:36:A:C8 2.39 0.58 2:A:97:C:OP1 2:A:98:G:H5'' 2.04 0.57 2:A:60:A:H2' 2:A:61:A:C8 2.39 0.56 1:B:24:A:H2' 1:B:25:G:C8 2.41 0.56 1:B:69:G:H2' 1:B:70:G:H8 1.72 0.54 1:B:43:A:H2' 1:B:44:G:C8 2.42 0.54 2:A:29:C:H2' 2:A:30:U:H5'' 1.89 0.54 2:A:29:C:H2' 2:A:30:U:H5'' 1.89 0.54 2:A:116:C:H2' 2:A:117:A:C8 2.42 0.54 1:B:69:G:H2' 1:B:70:G:C8 2.43 0.53 1:B:66:C:H2' 1:B:67:U:H6 1.76 0.51 1:B:24:A:H2' 1:B:67:U:H6 1.76 0.51 1:B:64:U:H2' 1:B:65:C:C6 2.45 0.51 1:B:16:G:H2 1 1:B:60:G:H8 1.60 <td></td> <td></td> <td></td> <td></td>				
2:A:162:C:H2' 2:A:163:C:C6 2.35 0.61 1:B:43:A:H2' 1:B:44:G:H8 1.66 0.59 1:B:21:U:H5" 1:B:22:A:OP2 2.02 0.59 1:B:35:G:H2' 1:B:36:A:C8 2.39 0.58 2:A:97:C:OP1 2:A:98:G:H5" 2.04 0.57 2:A:60:A:H2' 2:A:61:A:C8 2.39 0.56 1:B:24:A:H2' 1:B:25:G:C8 2.41 0.56 1:B:69:G:H2' 1:B:70:G:H8 1.72 0.54 1:B:43:A:H2' 1:B:44:G:C8 2.42 0.54 2:A:29:C:H2' 2:A:30:U:H5" 1.89 0.54 2:A:29:C:H2' 2:A:30:U:H5" 1.89 0.54 2:A:116:C:H2' 1:B:70:G:C8 2.43 0.53 1:B:69:G:H2' 1:B:70:G:C8 2.43 0.53 1:B:66:C:H2' 1:B:67:U:H6 1.76 0.51 1:B:24:A:H2' 1:B:67:U:H6 1.76 0.51 1:B:64:U:H2' 1:B:65:C:C6 2.45 0.51 1:B:64:U:H2' 1:B:60:G:H8 1.60 0.50 2:A:59:G:H2' 2:A:60:A:C8 2.37				
1:B:43:A:H2' 1:B:44:G:H8 1.66 0.59 1:B:21:U:H5'' 1:B:22:A:OP2 2.02 0.59 1:B:35:G:H2' 1:B:36:A:C8 2.39 0.58 2:A:97:C:OP1 2:A:98:G:H5'' 2.04 0.57 2:A:60:A:H2' 2:A:61:A:C8 2.39 0.56 1:B:24:A:H2' 1:B:25:G:C8 2.41 0.56 1:B:69:G:H2' 1:B:70:G:H8 1.72 0.54 1:B:43:A:H2' 1:B:44:G:C8 2.42 0.54 2:A:29:C:H2' 2:A:30:U:H5'' 1.89 0.54 2:A:116:C:H2' 2:A:117:A:C8 2.42 0.54 1:B:69:G:H2' 1:B:70:G:C8 2.43 0.53 1:B:69:G:H2' 1:B:67:U:H6 1.76 0.51 1:B:24:A:H2' 1:B:67:U:H6 1.76 0.51 1:B:66:C:H2' 1:B:65:C:C6 2.45 0.51 1:B:64:U:H2' 1:B:65:C:C6 2.46 0.51 1:B:66:G:H21 1:B:60:G:H8 1.60 0.50 2:A:59:G:H2' 2:A:60:A:C8 2.37		_		
1:B:21:U:H5" 1:B:32:A:OP2 2.02 0.59 1:B:35:G:H2' 1:B:36:A:C8 2.39 0.58 2:A:97:C:OP1 2:A:98:G:H5" 2.04 0.57 2:A:60:A:H2' 2:A:61:A:C8 2.39 0.56 1:B:24:A:H2' 1:B:25:G:C8 2.41 0.56 1:B:69:G:H2' 1:B:70:G:H8 1.72 0.54 1:B:43:A:H2' 1:B:44:G:C8 2.42 0.54 2:A:29:C:H2' 2:A:30:U:H5" 1.89 0.54 2:A:116:C:H2' 2:A:117:A:C8 2.42 0.54 2:A:16:C:H2' 1:B:70:G:C8 2.43 0.53 1:B:69:G:H2' 1:B:67:U:H6 1.76 0.51 1:B:24:A:H2' 1:B:25:G:H8 1.74 0.51 2:A:31:U:H2' 2:A:32:C:C6 2.45 0.51 1:B:64:U:H2' 1:B:65:C:C6 2.46 0.51 1:B:16:G:H21 1:B:60:G:H8 1.60 0.50 2:A:59:G:H2' 2:A:60:A:C8 2.37 0.50 1:B:30:U:H2' 1:B:30:C:C6 2.47 <td></td> <td></td> <td></td> <td></td>				
1:B:35:G:H2' 1:B:36:A:C8 2.39 0.58 2:A:97:C:OP1 2:A:98:G:H5'' 2.04 0.57 2:A:60:A:H2' 2:A:61:A:C8 2.39 0.56 1:B:24:A:H2' 1:B:25:G:C8 2.41 0.56 1:B:69:G:H2' 1:B:70:G:H8 1.72 0.54 1:B:43:A:H2' 1:B:44:G:C8 2.42 0.54 2:A:29:C:H2' 2:A:30:U:H5'' 1.89 0.54 2:A:116:C:H2' 2:A:117:A:C8 2.42 0.54 2:A:116:C:H2' 2:A:117:A:C8 2.42 0.54 1:B:69:G:H2' 1:B:70:G:C8 2.43 0.53 1:B:66:C:H2' 1:B:67:U:H6 1.76 0.51 1:B:24:A:H2' 1:B:25:G:H8 1.74 0.51 2:A:31:U:H2' 2:A:32:C:C6 2.45 0.51 1:B:64:U:H2' 1:B:65:C:C6 2.46 0.51 1:B:16:G:H21 1:B:60:G:H8 1.60 0.50 2:A:59:G:H2' 2:A:60:A:C8 2.37 0.50 1:B:30:U:H2' 1:B:33!:C:C6 2.4				
2:A:97:C:OP1 2:A:98:G:H5" 2.04 0.57 2:A:60:A:H2' 2:A:61:A:C8 2.39 0.56 1:B:24:A:H2' 1:B:25:G:C8 2.41 0.56 1:B:69:G:H2' 1:B:70:G:H8 1.72 0.54 1:B:43:A:H2' 1:B:44:G:C8 2.42 0.54 2:A:29:C:H2' 2:A:30:U:H5" 1.89 0.54 2:A:116:C:H2' 2:A:117:A:C8 2.42 0.54 1:B:69:G:H2' 1:B:70:G:C8 2.43 0.53 1:B:69:G:H2' 1:B:67:U:H6 1.76 0.51 1:B:24:A:H2' 1:B:67:U:H6 1.74 0.51 2:A:31:U:H2' 2:A:32:C:C6 2.45 0.51 1:B:64:U:H2' 1:B:65:C:C6 2.46 0.51 1:B:66:G:H21 1:B:60:G:H8 1.60 0.50 2:A:59:G:H2' 2:A:60:A:C8 2.37 0.50 1:B:30:U:H2' 1:B:30:A:C6 2.47 0.49 1:B:38:A:H2' 1:B:39:A:O-4' 2.12 0.48 2:A:37:G:O6 2:A:56:G:O2' 2.18 0.48 1:B:16:G:O2' 1:B:61:U:O2 2.29				
2:A:60:A:H2' 2:A:61:A:C8 2.39 0.56 1:B:24:A:H2' 1:B:25:G:C8 2.41 0.56 1:B:69:G:H2' 1:B:70:G:H8 1.72 0.54 1:B:43:A:H2' 1:B:44:G:C8 2.42 0.54 2:A:29:C:H2' 2:A:30:U:H5'' 1.89 0.54 2:A:116:C:H2' 2:A:117:A:C8 2.42 0.54 1:B:69:G:H2' 1:B:70:G:C8 2.43 0.53 1:B:69:G:H2' 1:B:67:U:H6 1.76 0.51 1:B:24:A:H2' 1:B:25:G:H8 1.74 0.51 2:A:31:U:H2' 2:A:32:C:C6 2.45 0.51 1:B:64:U:H2' 1:B:65:C:C6 2.46 0.51 1:B:66:G:H21 1:B:60:G:H8 1.60 0.50 2:A:59:G:H2' 2:A:60:A:C8 2.37 0.50 1:B:30:U:H2' 1:B:31:C:C6 2.47 0.49 1:B:38:A:H2' 1:B:39:A:O4' 2.12 0.48 2:A:37:G:O6 2:A:56:G:O2' 2.18 0.48 1:B:16:G:O2' 1:B:61:U:O2 2.29 0.47 1:B:30:U:H2' 1:B:31:C:H6 1.80 <				
1:B:24:A:H2' 1:B:25:G:C8 2.41 0.56 1:B:69:G:H2' 1:B:70:G:H8 1.72 0.54 1:B:43:A:H2' 1:B:44:G:C8 2.42 0.54 2:A:29:C:H2' 2:A:30:U:H5" 1.89 0.54 2:A:116:C:H2' 2:A:117:A:C8 2.42 0.54 1:B:69:G:H2' 1:B:70:G:C8 2.43 0.53 1:B:69:G:H2' 1:B:67:U:H6 1.76 0.51 1:B:24:A:H2' 1:B:67:U:H6 1.76 0.51 1:B:24:A:H2' 1:B:65:G:H8 1.74 0.51 2:A:31:U:H2' 2:A:32:C:C6 2.45 0.51 1:B:64:U:H2' 1:B:65:C:C6 2.46 0.51 1:B:64:U:H2' 1:B:65:C:C6 2.46 0.50 2:A:59:G:H2' 2:A:60:A:C8 2.37 0.50 1:B:30:U:H2' 1:B:31:C:C6 2.47 0.49 1:B:38:A:H2' 1:B:39:A:O4' 2.12 0.48 2:A:37:G:O6 2:A:56:G:O2' 2.18 0.48 1:B:29:U:H2' 1:B:61:U:O2 2.29 0.47 1:B:30:U:H2' 1:B:31:C:H6 1.80 <t< td=""><td></td><td>2:A:98:G:H5"</td><td>2.04</td><td>0.57</td></t<>		2:A:98:G:H5"	2.04	0.57
1:B:69:G:H2' 1:B:70:G:H8 1.72 0.54 1:B:43:A:H2' 1:B:44:G:C8 2.42 0.54 2:A:29:C:H2' 2:A:30:U:H5" 1.89 0.54 2:A:116:C:H2' 2:A:117:A:C8 2.42 0.54 1:B:69:G:H2' 1:B:70:G:C8 2.43 0.53 1:B:66:C:H2' 1:B:67:U:H6 1.76 0.51 1:B:24:A:H2' 1:B:67:U:H6 1.76 0.51 1:B:24:A:H2' 1:B:65:G:H8 1.74 0.51 2:A:31:U:H2' 2:A:32:C:C6 2.45 0.51 1:B:64:U:H2' 1:B:65:C:C6 2.46 0.51 1:B:64:U:H2' 1:B:60:G:H8 1.60 0.50 2:A:59:G:H2' 2:A:60:A:C8 2.37 0.50 1:B:30:U:H2' 1:B:31:C:C6 2.47 0.49 1:B:38:A:H2' 1:B:39:A:O4' 2.12 0.48 2:A:37:G:O6 2:A:56:G:O2' 2.18 0.48 1:B:29:U:H2' 1:B:61:U:O2 2.29 0.47 1:B:16:G:O2' 1:B:61:U:O2 2.29 0.47 1:B:30:U:H2' 2:A:31:U:H6 1.79 <t< td=""><td>2:A:60:A:H2'</td><td>2:A:61:A:C8</td><td>2.39</td><td>0.56</td></t<>	2:A:60:A:H2'	2:A:61:A:C8	2.39	0.56
1:B:43:A:H2' 1:B:44:G:C8 2.42 0.54 2:A:29:C:H2' 2:A:30:U:H5" 1.89 0.54 2:A:116:C:H2' 2:A:117:A:C8 2.42 0.54 1:B:69:G:H2' 1:B:70:G:C8 2.43 0.53 1:B:66:C:H2' 1:B:67:U:H6 1.76 0.51 1:B:24:A:H2' 1:B:25:G:H8 1.74 0.51 2:A:31:U:H2' 2:A:32:C:C6 2.45 0.51 1:B:64:U:H2' 1:B:65:C:C6 2.46 0.51 1:B:16:G:H21 1:B:60:G:H8 1.60 0.50 2:A:59:G:H2' 2:A:60:A:C8 2.37 0.50 1:B:30:U:H2' 1:B:31:C:C6 2.47 0.49 1:B:38:A:H2' 1:B:39:A:O4' 2.12 0.48 2:A:37:G:O6 2:A:56:G:O2' 2.18 0.48 1:B:29:U:H2' 1:B:30:U:C6 2.49 0.47 1:B:16:G:O2' 1:B:61:U:O2 2.29 0.47 2:A:30:U:H2' 2:A:31:U:H6 1.79 0.47 1:B:30:U:H2' 1:B:31:C:H6 1.80 0.46 2:A:19:A:18:C:O2' 2:A:58:A:N3 2.44	1:B:24:A:H2'	1:B:25:G:C8	2.41	0.56
2:A:29:C:H2' 2:A:30:U:H5" 1.89 0.54 2:A:116:C:H2' 2:A:117:A:C8 2.42 0.54 1:B:69:G:H2' 1:B:70:G:C8 2.43 0.53 1:B:66:C:H2' 1:B:67:U:H6 1.76 0.51 1:B:24:A:H2' 1:B:25:G:H8 1.74 0.51 2:A:31:U:H2' 2:A:32:C:C6 2.45 0.51 1:B:64:U:H2' 1:B:65:C:C6 2.46 0.51 1:B:16:G:H21 1:B:60:G:H8 1.60 0.50 2:A:59:G:H2' 2:A:60:A:C8 2.37 0.50 1:B:30:U:H2' 1:B:31:C:C6 2.47 0.49 1:B:38:A:H2' 1:B:39:A:O4' 2.12 0.48 2:A:37:G:O6 2:A:56:G:O2' 2.18 0.48 1:B:29:U:H2' 1:B:30:U:C6 2.49 0.47 1:B:16:G:O2' 1:B:61:U:O2 2.29 0.47 2:A:30:U:H2' 2:A:31:U:H6 1.79 0.47 1:B:30:U:H2' 1:B:31:C:H6 1.80 0.46 2:A:190:A:H2' 2:A:58:A:N3 2.44 0.46 2:A:132:C:H6' 1.81 0.46	1:B:69:G:H2'	1:B:70:G:H8	1.72	0.54
2:A:116:C:H2' 2:A:117:A:C8 2.42 0.54 1:B:69:G:H2' 1:B:70:G:C8 2.43 0.53 1:B:66:C:H2' 1:B:67:U:H6 1.76 0.51 1:B:24:A:H2' 1:B:25:G:H8 1.74 0.51 2:A:31:U:H2' 2:A:32:C:C6 2.45 0.51 1:B:64:U:H2' 1:B:65:C:C6 2.46 0.51 1:B:16:G:H21 1:B:60:G:H8 1.60 0.50 2:A:59:G:H2' 2:A:60:A:C8 2.37 0.50 1:B:30:U:H2' 1:B:31:C:C6 2.47 0.49 1:B:30:U:H2' 1:B:31:C:C6 2.47 0.49 1:B:38:A:H2' 1:B:39:A:O4' 2.12 0.48 2:A:37:G:O6 2:A:56:G:O2' 2.18 0.48 1:B:29:U:H2' 1:B:30:U:C6 2.49 0.47 1:B:16:G:O2' 1:B:61:U:O2 2.29 0.47 2:A:30:U:H2' 2:A:31:U:H6 1.79 0.47 1:B:30:U:H2' 1:B:31:C:H6 1.80 0.46 2:A:90:A:H2' 2:A:91:G:C8 2.51 0.46 2:A:18:C:O2' 2:A:58:A:N3 2.44 <td< td=""><td>1:B:43:A:H2'</td><td>1:B:44:G:C8</td><td>2.42</td><td>0.54</td></td<>	1:B:43:A:H2'	1:B:44:G:C8	2.42	0.54
1:B:69:G:H2' 1:B:70:G:C8 2.43 0.53 1:B:66:C:H2' 1:B:67:U:H6 1.76 0.51 1:B:24:A:H2' 1:B:25:G:H8 1.74 0.51 2:A:31:U:H2' 2:A:32:C:C6 2.45 0.51 1:B:64:U:H2' 1:B:65:C:C6 2.46 0.51 1:B:16:G:H21 1:B:60:G:H8 1.60 0.50 2:A:59:G:H2' 2:A:60:A:C8 2.37 0.50 1:B:30:U:H2' 1:B:31:C:C6 2.47 0.49 1:B:38:A:H2' 1:B:39:A:O4' 2.12 0.48 2:A:37:G:O6 2:A:56:G:O2' 2.18 0.48 1:B:29:U:H2' 1:B:30:U:C6 2.49 0.47 1:B:16:G:O2' 1:B:61:U:O2 2.29 0.47 2:A:30:U:H2' 2:A:31:U:H6 1.79 0.47 1:B:30:U:H2' 1:B:31:C:H6 1.80 0.46 2:A:90:A:H2' 2:A:91:G:C8 2.51 0.46 2:A:18:C:O2' 2:A:58:A:N3 2.44 0.46 2:A:132:G:H2' 2:A:133:C:H6 1.81 0.45	2:A:29:C:H2'	2:A:30:U:H5"	1.89	0.54
1:B:66:C:H2' 1:B:67:U:H6 1.76 0.51 1:B:24:A:H2' 1:B:25:G:H8 1.74 0.51 2:A:31:U:H2' 2:A:32:C:C6 2.45 0.51 1:B:64:U:H2' 1:B:65:C:C6 2.46 0.51 1:B:16:G:H21 1:B:60:G:H8 1.60 0.50 2:A:59:G:H2' 2:A:60:A:C8 2.37 0.50 1:B:30:U:H2' 1:B:31:C:C6 2.47 0.49 1:B:38:A:H2' 1:B:39:A:O4' 2.12 0.48 2:A:37:G:O6 2:A:56:G:O2' 2.18 0.48 1:B:29:U:H2' 1:B:30:U:C6 2.49 0.47 1:B:16:G:O2' 1:B:61:U:O2 2.29 0.47 2:A:30:U:H2' 2:A:31:U:H6 1.79 0.47 1:B:30:U:H2' 1:B:31:C:H6 1.80 0.46 2:A:90:A:H2' 2:A:58:A:N3 2.44 0.46 2:A:18:C:O2' 2:A:58:A:N3 2.44 0.46 2:A:132:G:H2' 2:A:133:C:H6 1.81 0.45	2:A:116:C:H2'	2:A:117:A:C8	2.42	0.54
1:B:24:A:H2' 1:B:25:G:H8 1.74 0.51 2:A:31:U:H2' 2:A:32:C:C6 2.45 0.51 1:B:64:U:H2' 1:B:65:C:C6 2.46 0.51 1:B:16:G:H21 1:B:60:G:H8 1.60 0.50 2:A:59:G:H2' 2:A:60:A:C8 2.37 0.50 1:B:30:U:H2' 1:B:31:C:C6 2.47 0.49 1:B:38:A:H2' 1:B:39:A:O4' 2.12 0.48 2:A:37:G:O6 2:A:56:G:O2' 2.18 0.48 1:B:29:U:H2' 1:B:30:U:C6 2.49 0.47 1:B:16:G:O2' 1:B:61:U:O2 2.29 0.47 2:A:30:U:H2' 2:A:31:U:H6 1.79 0.47 1:B:30:U:H2' 1:B:31:C:H6 1.80 0.46 2:A:90:A:H2' 2:A:58:A:N3 2.44 0.46 2:A:18:C:O2' 2:A:58:A:N3 2.44 0.46 1:B:64:U:H2' 1:B:65:C:H6 1.81 0.45	1:B:69:G:H2'	1:B:70:G:C8	2.43	0.53
2:A:31:U:H2' 2:A:32:C:C6 2.45 0.51 1:B:64:U:H2' 1:B:65:C:C6 2.46 0.51 1:B:16:G:H21 1:B:60:G:H8 1.60 0.50 2:A:59:G:H2' 2:A:60:A:C8 2.37 0.50 1:B:30:U:H2' 1:B:31:C:C6 2.47 0.49 1:B:38:A:H2' 1:B:39:A:O4' 2.12 0.48 2:A:37:G:O6 2:A:56:G:O2' 2.18 0.48 1:B:29:U:H2' 1:B:30:U:C6 2.49 0.47 1:B:16:G:O2' 1:B:61:U:O2 2.29 0.47 2:A:30:U:H2' 2:A:31:U:H6 1.79 0.47 1:B:30:U:H2' 1:B:31:C:H6 1.80 0.46 2:A:90:A:H2' 2:A:91:G:C8 2.51 0.46 2:A:18:C:O2' 2:A:58:A:N3 2.44 0.46 1:B:64:U:H2' 1:B:65:C:H6 1.81 0.45	1:B:66:C:H2'	1:B:67:U:H6	1.76	0.51
1:B:64:U:H2' 1:B:65:C:C6 2.46 0.51 1:B:16:G:H21 1:B:60:G:H8 1.60 0.50 2:A:59:G:H2' 2:A:60:A:C8 2.37 0.50 1:B:30:U:H2' 1:B:31:C:C6 2.47 0.49 1:B:38:A:H2' 1:B:39:A:O4' 2.12 0.48 2:A:37:G:O6 2:A:56:G:O2' 2.18 0.48 1:B:29:U:H2' 1:B:30:U:C6 2.49 0.47 1:B:16:G:O2' 1:B:61:U:O2 2.29 0.47 2:A:30:U:H2' 2:A:31:U:H6 1.79 0.47 1:B:30:U:H2' 1:B:31:C:H6 1.80 0.46 2:A:90:A:H2' 2:A:91:G:C8 2.51 0.46 2:A:18:C:O2' 2:A:58:A:N3 2.44 0.46 1:B:64:U:H2' 1:B:65:C:H6 1.81 0.45	1:B:24:A:H2'	1:B:25:G:H8	1.74	0.51
1:B:16:G:H21 1:B:60:G:H8 1.60 0.50 2:A:59:G:H2' 2:A:60:A:C8 2.37 0.50 1:B:30:U:H2' 1:B:31:C:C6 2.47 0.49 1:B:38:A:H2' 1:B:39:A:O4' 2.12 0.48 2:A:37:G:O6 2:A:56:G:O2' 2.18 0.48 1:B:29:U:H2' 1:B:30:U:C6 2.49 0.47 1:B:16:G:O2' 1:B:61:U:O2 2.29 0.47 2:A:30:U:H2' 2:A:31:U:H6 1.79 0.47 1:B:30:U:H2' 1:B:31:C:H6 1.80 0.46 2:A:90:A:H2' 2:A:91:G:C8 2.51 0.46 2:A:18:C:O2' 2:A:58:A:N3 2.44 0.46 1:B:64:U:H2' 1:B:65:C:H6 1.81 0.45	2:A:31:U:H2'	2:A:32:C:C6	2.45	0.51
2:A:59:G:H2' 2:A:60:A:C8 2.37 0.50 1:B:30:U:H2' 1:B:31:C:C6 2.47 0.49 1:B:38:A:H2' 1:B:39:A:O4' 2.12 0.48 2:A:37:G:O6 2:A:56:G:O2' 2.18 0.48 1:B:29:U:H2' 1:B:30:U:C6 2.49 0.47 1:B:16:G:O2' 1:B:61:U:O2 2.29 0.47 2:A:30:U:H2' 2:A:31:U:H6 1.79 0.47 1:B:30:U:H2' 1:B:31:C:H6 1.80 0.46 2:A:90:A:H2' 2:A:91:G:C8 2.51 0.46 2:A:18:C:O2' 2:A:58:A:N3 2.44 0.46 1:B:64:U:H2' 1:B:65:C:H6 1.81 0.46 2:A:132:G:H2' 2:A:133:C:H6 1.81 0.45	1:B:64:U:H2'	1:B:65:C:C6	2.46	0.51
1:B:30:U:H2' 1:B:31:C:C6 2.47 0.49 1:B:38:A:H2' 1:B:39:A:O4' 2.12 0.48 2:A:37:G:O6 2:A:56:G:O2' 2.18 0.48 1:B:29:U:H2' 1:B:30:U:C6 2.49 0.47 1:B:16:G:O2' 1:B:61:U:O2 2.29 0.47 2:A:30:U:H2' 2:A:31:U:H6 1.79 0.47 1:B:30:U:H2' 1:B:31:C:H6 1.80 0.46 2:A:90:A:H2' 2:A:91:G:C8 2.51 0.46 2:A:18:C:O2' 2:A:58:A:N3 2.44 0.46 1:B:64:U:H2' 1:B:65:C:H6 1.81 0.46 2:A:132:G:H2' 2:A:133:C:H6 1.81 0.45	1:B:16:G:H21	1:B:60:G:H8	1.60	0.50
1:B:38:A:H2' 1:B:39:A:O4' 2.12 0.48 2:A:37:G:O6 2:A:56:G:O2' 2.18 0.48 1:B:29:U:H2' 1:B:30:U:C6 2.49 0.47 1:B:16:G:O2' 1:B:61:U:O2 2.29 0.47 2:A:30:U:H2' 2:A:31:U:H6 1.79 0.47 1:B:30:U:H2' 1:B:31:C:H6 1.80 0.46 2:A:90:A:H2' 2:A:91:G:C8 2.51 0.46 2:A:18:C:O2' 2:A:58:A:N3 2.44 0.46 1:B:64:U:H2' 1:B:65:C:H6 1.81 0.46 2:A:132:G:H2' 2:A:133:C:H6 1.81 0.45	2:A:59:G:H2'	2:A:60:A:C8	2.37	0.50
2:A:37:G:O6 2:A:56:G:O2' 2.18 0.48 1:B:29:U:H2' 1:B:30:U:C6 2.49 0.47 1:B:16:G:O2' 1:B:61:U:O2 2.29 0.47 2:A:30:U:H2' 2:A:31:U:H6 1.79 0.47 1:B:30:U:H2' 1:B:31:C:H6 1.80 0.46 2:A:90:A:H2' 2:A:91:G:C8 2.51 0.46 2:A:18:C:O2' 2:A:58:A:N3 2.44 0.46 1:B:64:U:H2' 1:B:65:C:H6 1.81 0.46 2:A:132:G:H2' 2:A:133:C:H6 1.81 0.45	1:B:30:U:H2'	1:B:31:C:C6	2.47	0.49
1:B:29:U:H2' 1:B:30:U:C6 2.49 0.47 1:B:16:G:O2' 1:B:61:U:O2 2.29 0.47 2:A:30:U:H2' 2:A:31:U:H6 1.79 0.47 1:B:30:U:H2' 1:B:31:C:H6 1.80 0.46 2:A:90:A:H2' 2:A:91:G:C8 2.51 0.46 2:A:18:C:O2' 2:A:58:A:N3 2.44 0.46 1:B:64:U:H2' 1:B:65:C:H6 1.81 0.46 2:A:132:G:H2' 2:A:133:C:H6 1.81 0.45	1:B:38:A:H2'	1:B:39:A:O4'	2.12	0.48
1:B:16:G:O2' 1:B:61:U:O2 2.29 0.47 2:A:30:U:H2' 2:A:31:U:H6 1.79 0.47 1:B:30:U:H2' 1:B:31:C:H6 1.80 0.46 2:A:90:A:H2' 2:A:91:G:C8 2.51 0.46 2:A:18:C:O2' 2:A:58:A:N3 2.44 0.46 1:B:64:U:H2' 1:B:65:C:H6 1.81 0.46 2:A:132:G:H2' 2:A:133:C:H6 1.81 0.45	2:A:37:G:O6	2:A:56:G:O2'	2.18	0.48
2:A:30:U:H2' 2:A:31:U:H6 1.79 0.47 1:B:30:U:H2' 1:B:31:C:H6 1.80 0.46 2:A:90:A:H2' 2:A:91:G:C8 2.51 0.46 2:A:18:C:O2' 2:A:58:A:N3 2.44 0.46 1:B:64:U:H2' 1:B:65:C:H6 1.81 0.46 2:A:132:G:H2' 2:A:133:C:H6 1.81 0.45	1:B:29:U:H2'	1:B:30:U:C6	2.49	0.47
2:A:30:U:H2' 2:A:31:U:H6 1.79 0.47 1:B:30:U:H2' 1:B:31:C:H6 1.80 0.46 2:A:90:A:H2' 2:A:91:G:C8 2.51 0.46 2:A:18:C:O2' 2:A:58:A:N3 2.44 0.46 1:B:64:U:H2' 1:B:65:C:H6 1.81 0.46 2:A:132:G:H2' 2:A:133:C:H6 1.81 0.45	1:B:16:G:O2'		2.29	
1:B:30:U:H2' 1:B:31:C:H6 1.80 0.46 2:A:90:A:H2' 2:A:91:G:C8 2.51 0.46 2:A:18:C:O2' 2:A:58:A:N3 2.44 0.46 1:B:64:U:H2' 1:B:65:C:H6 1.81 0.46 2:A:132:G:H2' 2:A:133:C:H6 1.81 0.45	2:A:30:U:H2'	2:A:31:U:H6	1.79	0.47
2:A:90:A:H2' 2:A:91:G:C8 2.51 0.46 2:A:18:C:O2' 2:A:58:A:N3 2.44 0.46 1:B:64:U:H2' 1:B:65:C:H6 1.81 0.46 2:A:132:G:H2' 2:A:133:C:H6 1.81 0.45	1:B:30:U:H2'			
2:A:18:C:O2' 2:A:58:A:N3 2.44 0.46 1:B:64:U:H2' 1:B:65:C:H6 1.81 0.46 2:A:132:G:H2' 2:A:133:C:H6 1.81 0.45	2:A:90:A:H2'	2:A:91:G:C8		
1:B:64:U:H2' 1:B:65:C:H6 1.81 0.46 2:A:132:G:H2' 2:A:133:C:H6 1.81 0.45				0.46
2:A:132:G:H2' 2:A:133:C:H6 1.81 0.45	1:B:64:U:H2'		1.81	

Continued on next page...



Continued from previous page...

A 4 1	A + 0	Interatomic	Clash
Atom-1	Atom-2	${\rm distance}(\mathring{\rm A})$	overlap (Å)
2:A:11:C:H2'	2:A:12:G:H8	1.81	0.45
1:B:26:C:N3	1:B:27:G:C8	2.84	0.45
2:A:132:G:H2'	2:A:133:C:C6	2.52	0.44
1:B:44:G:H2'	1:B:45:A:C8	2.53	0.44
1:B:71:C:H2'	1:B:72:C:C6	2.53	0.43
2:A:99:G:H2'	2:A:100:C:H6	1.82	0.43
2:A:90:A:N3	2:A:163:C:O2'	2.36	0.43
1:B:68:A:H2'	1:B:69:G:H8	1.84	0.43
1:B:27:G:C5	1:B:28:C:C5	3.07	0.42
2:A:34:G:H2'	2:A:35:A:C8	2.54	0.42
1:B:32:G:H2'	1:B:33:C:H6	1.84	0.42
1:B:68:A:H2'	1:B:69:G:C8	2.55	0.42
2:A:31:U:H2'	2:A:32:C:H6	1.85	0.42
2:A:11:C:H2'	2:A:12:G:C8	2.55	0.42
2:A:75:C:H3'	2:A:76:C:H6	1.84	0.42
1:B:28:C:H2'	1:B:29:U:C6	2.55	0.41
2:A:23:G:H2'	2:A:24:G:C8	2.55	0.41
1:B:66:C:H2'	1:B:67:U:C6	2.55	0.40
2:A:108:A:H2'	2:A:109:A:C8	2.56	0.40
2:A:116:C:H2'	2:A:117:A:H8	1.86	0.40
2:A:30:U:H2'	2:A:31:U:C6	2.55	0.40

There are no symmetry-related clashes.

5.3 Torsion angles (i)

5.3.1 Protein backbone (i)

There are no protein molecules in this entry.

5.3.2 Protein sidechains (i)

There are no protein molecules in this entry.

5.3.3 RNA (i)

Mol	Chain	Analysed	Backbone Outliers	Pucker Outliers
1	В	76/77 (98%)	8 (10%)	0
2	A	159/166 (95%)	17 (10%)	0

Continued on next page...



Continued from previous page...

Mol	Chain	Analysed	Backbone Outliers	Pucker Outliers
All	All	235/243~(96%)	25 (10%)	0

All (25) RNA backbone outliers are listed below:

Mol	Chain	Res	Type A U U A G G C A G C A G U U U A A G C C C C C C C C C C C C C C C C C
1	B B	9	A
1	В	20	U
1	В	21	U
1	В	22	A
1 1 1 1	В	23	G
1	В	27	G
1	В	49	С
1	В	77	A
2	A	15	G
2	A	27	G
2	A	44	С
2	A	50	G
2	A	71	U
2	A	72	U
2	A	91	G
2	A	92	U
2	A	97	С
2	A	98	G
2	A	123	G
2	A	9 20 21 22 23 27 49 77 15 27 44 50 71 72 91 92 97 98 123 139	U
2	A	146	A
2	A	147	A
2 2 2 2 2 2 2 2 2 2 2 2 2 2 2 2 2 2 2	B B B B B B A A A A A A A A A A A A A A	146 147 149	G
2	A	163	С
2	A	166	CCC

There are no RNA pucker outliers to report.

5.4 Non-standard residues in protein, DNA, RNA chains (i)

1 non-standard protein/DNA/RNA residue is modelled in this entry.

In the following table, the Counts columns list the number of bonds (or angles) for which Mogul statistics could be retrieved, the number of bonds (or angles) that are observed in the model and the number of bonds (or angles) that are defined in the Chemical Component Dictionary. The Link column lists molecule types, if any, to which the group is linked. The Z score for a bond length (or angle) is the number of standard deviations the observed value is removed from the



expected value. A bond length (or angle) with |Z| > 2 is considered an outlier worth inspection. RMSZ is the root-mean-square of all Z scores of the bond lengths (or angles).

	Mol	Type	Chain	Res	Link	Bond lengths			Bond angles		
				nes	Lilik	Counts	RMSZ	# Z > 2	Counts	RMSZ	# Z > 2
	2	CCC	A	166	2	20,25,26	4.51	17 (85%)	28,38,41	0.99	2 (7%)

In the following table, the Chirals column lists the number of chiral outliers, the number of chiral centers analysed, the number of these observed in the model and the number defined in the Chemical Component Dictionary. Similar counts are reported in the Torsion and Rings columns. '-' means no outliers of that kind were identified.

Mol	Type	Chain	Res	Link	Chirals	Torsions	Rings
2	CCC	A	166	2	-	2/7/35/36	0/3/3/3

All (17) bond length outliers are listed below:

Mol	Chain	Res	Type	Atoms	Z	$\operatorname{Observed}(\text{\AA})$	Ideal(Å)
2	A	166	CCC	C2'-C1'	-9.66	1.28	1.53
2	A	166	CCC	O4'-C1'	7.62	1.60	1.42
2	A	166	CCC	C6-C5	6.37	1.49	1.35
2	A	166	CCC	C2-N3	6.15	1.48	1.36
2	A	166	CCC	O2'-C2'	-5.19	1.33	1.45
2	A	166	CCC	C4-N3	5.15	1.44	1.34
2	A	166	CCC	C4-N4	4.92	1.45	1.33
2	A	166	CCC	C2-N1	4.58	1.49	1.40
2	A	166	CCC	C2'-C3'	3.93	1.61	1.53
2	A	166	CCC	O4'-C4'	-3.20	1.37	1.45
2	A	166	CCC	C6-N1	2.96	1.45	1.38
2	A	166	CCC	O3'-C3'	2.88	1.51	1.45
2	A	166	CCC	O2-C2	-2.62	1.18	1.23
2	A	166	CCC	C3'-C4'	-2.61	1.45	1.52
2	A	166	CCC	PC-O2C	2.57	1.67	1.55
2	A	166	CCC	C5-C4	2.48	1.48	1.42
2	A	166	CCC	O5'-C5'	-2.23	1.39	1.44

All (2) bond angle outliers are listed below:

	Mol	Chain	Res	Type	Atoms	Z	$Observed(^o)$	$\operatorname{Ideal}({}^{o})$
	2	A	166	CCC	O2'-PC-O1C	-2.41	109.39	115.76
Ī	2	A	166	CCC	O3'-PC-O1C	-2.02	110.43	115.76

There are no chirality outliers.



All (2) torsion outliers are listed below:

Mol	Chain	Res	Type	Atoms
2	A	166	CCC	O4'-C4'-C5'-O5'
2	A	166	CCC	C3'-C4'-C5'-O5'

There are no ring outliers.

No monomer is involved in short contacts.

5.5 Carbohydrates (i)

There are no monosaccharides in this entry.

5.6 Ligand geometry (i)

Of 15 ligands modelled in this entry, 15 are monoatomic - leaving 0 for Mogul analysis.

There are no bond length outliers.

There are no bond angle outliers.

There are no chirality outliers.

There are no torsion outliers.

There are no ring outliers.

No monomer is involved in short contacts.

5.7 Other polymers (i)

There are no such residues in this entry.

5.8 Polymer linkage issues (i)

There are no chain breaks in this entry.



6 Fit of model and data (i)

6.1 Protein, DNA and RNA chains (i)

In the following table, the column labelled '#RSRZ>2' contains the number (and percentage) of RSRZ outliers, followed by percent RSRZ outliers for the chain as percentile scores relative to all X-ray entries and entries of similar resolution. The OWAB column contains the minimum, median, 95^{th} percentile and maximum values of the occupancy-weighted average B-factor per residue. The column labelled 'Q< 0.9' lists the number of (and percentage) of residues with an average occupancy less than 0.9.

Mol	Chain	Analysed	<RSRZ $>$	$\#\mathrm{RSRZ}{>}2$		>2	$OWAB(Å^2)$	Q < 0.9
1	В	77/77 (100%)	-0.25	2 (2%)	56	53	69, 117, 177, 269	0
2	A	160/166 (96%)	-0.24	4 (2%)	57	56	60, 108, 169, 222	0
All	All	237/243 (97%)	-0.25	6 (2%)	57	56	60, 109, 175, 269	0

All (6) RSRZ outliers are listed below:

Mol	Chain	Res	Type	RSRZ
2	A	49	A	3.7
1	В	21	U	3.7
1	В	20	U	3.5
2	A	150	С	2.8
2	A	149	G	2.5
2	A	15	G	2.0

6.2 Non-standard residues in protein, DNA, RNA chains (i)

In the following table, the Atoms column lists the number of modelled atoms in the group and the number defined in the chemical component dictionary. The B-factors column lists the minimum, median, 95^{th} percentile and maximum values of B factors of atoms in the group. The column labelled 'Q< 0.9' lists the number of atoms with occupancy less than 0.9.

Mol	Type	Chain	Res	Atoms	RSCC	RSR	$\mathbf{B} ext{-}\mathbf{factors}(\mathbf{\mathring{A}}^2)$	Q < 0.9
2	CCC	A	166	23/24	0.91	0.18	60,81,111,116	0

6.3 Carbohydrates (i)

There are no monosaccharides in this entry.



6.4 Ligands (i)

In the following table, the Atoms column lists the number of modelled atoms in the group and the number defined in the chemical component dictionary. The B-factors column lists the minimum, median, 95^{th} percentile and maximum values of B factors of atoms in the group. The column labelled 'Q< 0.9' lists the number of atoms with occupancy less than 0.9.

Mol	Type	Chain	Res	Atoms	RSCC	RSR	$\mathbf{B} ext{-}\mathbf{factors}(\mathbf{\mathring{A}}^2)$	Q < 0.9
3	MG	В	102	1/1	-0.09	0.55	101,101,101,101	0
3	MG	A	202	1/1	0.51	0.46	96,96,96,96	0
4	K	A	211	1/1	0.68	0.44	142,142,142,142	0
3	MG	A	203	1/1	0.70	0.14	61,61,61,61	0
3	MG	A	206	1/1	0.74	0.41	83,83,83,83	0
3	MG	A	209	1/1	0.78	0.37	105,105,105,105	0
3	MG	В	101	1/1	0.79	0.42	103,103,103,103	0
3	MG	A	208	1/1	0.84	0.28	104,104,104,104	0
3	MG	A	201	1/1	0.85	0.14	78,78,78,78	0
3	MG	A	207	1/1	0.88	0.48	93,93,93,93	0
3	MG	A	204	1/1	0.93	0.37	94,94,94,94	0
3	MG	A	205	1/1	0.94	0.33	88,88,88,88	0
4	K	В	104	1/1	0.96	0.36	109,109,109,109	0
4	K	В	103	1/1	0.97	0.38	113,113,113,113	0
4	K	A	210	1/1	0.99	0.34	138,138,138,138	0

6.5 Other polymers (i)

There are no such residues in this entry.

