

# wwPDB X-ray Structure Validation Summary Report (i)

#### Sep 12, 2023 – 03:12 AM EDT

PDB ID	:	4M1I
Title	:	X-ray crystal structure of Chlamydia trachomatis $Mn(II)Fe(II)$ -NrdB
Authors	:	Boal, A.K.; Rosenzweig, A.C.
Deposited on	:	2013-08-02
Resolution	:	1.80 Å(reported)

This is a wwPDB X-ray Structure Validation Summary Report for a publicly released PDB entry.

We welcome your comments at validation@mail.wwpdb.org A user guide is available at https://www.wwpdb.org/validation/2017/XrayValidationReportHelp with specific help available everywhere you see the (i) symbol.

The types of validation reports are described at http://www.wwpdb.org/validation/2017/FAQs#types.

The following versions of software and data (see references (1)) were used in the production of this report:

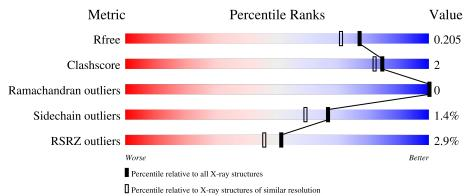
MolProbity	:	4.02b-467
Mogul	:	1.8.5 (274361), CSD as541be (2020)
Xtriage (Phenix)	:	1.13
$\mathrm{EDS}$	:	2.35.1
buster-report	:	1.1.7(2018)
Percentile statistics	:	20191225.v01 (using entries in the PDB archive December 25th 2019)
Refmac	:	5.8.0158
CCP4	:	7.0.044 (Gargrove)
Ideal geometry (proteins)	:	Engh & Huber $(2001)$
Ideal geometry (DNA, RNA)	:	Parkinson et al. (1996)
Validation Pipeline (wwPDB-VP)	:	2.35.1

# 1 Overall quality at a glance (i)

The following experimental techniques were used to determine the structure:  $X\text{-}RAY \, DIFFRACTION$ 

The reported resolution of this entry is 1.80 Å.

Percentile scores (ranging between 0-100) for global validation metrics of the entry are shown in the following graphic. The table shows the number of entries on which the scores are based.



Metric	$egin{array}{c} { m Whole \ archive} \ (\#{ m Entries}) \end{array}$	${f Similar\ resolution}\ (\#{ m Entries,\ resolution\ range}({ m \AA}))$
$R_{free}$	130704	5950 (1.80-1.80)
Clashscore	141614	6793(1.80-1.80)
Ramachandran outliers	138981	6697 (1.80-1.80)
Sidechain outliers	138945	6696 (1.80-1.80)
RSRZ outliers	127900	5850 (1.80-1.80)

The table below summarises the geometric issues observed across the polymeric chains and their fit to the electron density. The red, orange, yellow and green segments of the lower bar indicate the fraction of residues that contain outliers for >=3, 2, 1 and 0 types of geometric quality criteria respectively. A grey segment represents the fraction of residues that are not modelled. The numeric value for each fraction is indicated below the corresponding segment, with a dot representing fractions <=5% The upper red bar (where present) indicates the fraction of residues that have poor fit to the electron density. The numeric value is given above the bar.

Mol	Chain	Length	Quality of chain		
1	А	366	85%	6%	9%
1	В	366	84%	6%	10%
1	С	366	4% 87%	•	9%
1	D	366	83%	7%	10%

The following table lists non-polymeric compounds, carbohydrate monomers and non-standard



residues in protein, DNA, RNA chains that are outliers for geometric or electron-density-fit criteria:

Mol	Type	Chain	Res	Chirality	Geometry	Clashes	Electron density
5	ACY	В	403	-	-	Х	Х



# 2 Entry composition (i)

There are 6 unique types of molecules in this entry. The entry contains 11966 atoms, of which 0 are hydrogens and 0 are deuteriums.

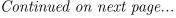
In the tables below, the ZeroOcc column contains the number of atoms modelled with zero occupancy, the AltConf column contains the number of residues with at least one atom in alternate conformation and the Trace column contains the number of residues modelled with at most 2 atoms.

Mol	Chain	Residues	Atoms				ZeroOcc	AltConf	Trace	
1	Δ	333	Total	С	Ν	0	$\mathbf{S}$	0	0	0
	А	ააა	2734	1754	466	502	12	0	0	0
1	1 B 3	329	Total	С	Ν	0	S	0	0	0
	D		2699	1733	461	493	12	0		U
1	С	333	Total	С	Ν	0	S	0	0	0
		აია	2738	1757	467	502	12	0	0	0
1	1 D	220	Total	С	Ν	0	S	0	0	0
	330	2718	1745	462	499	12	0	0	0	

• Molecule 1 is a protein called Ribonucleoside-diphosphate reductase subunit beta.

There are 80 discrepancies between the modelled and reference sequences:

Chain	Residue	Modelled	Actual	Comment	Reference
А	-19	MET	-	expression tag	UNP 084835
А	-18	GLY	-	expression tag	UNP 084835
А	-17	SER	-	expression tag	UNP 084835
А	-16	SER	-	expression tag	UNP 084835
А	-15	HIS	-	expression tag	UNP 084835
A	-14	HIS	-	expression tag	UNP 084835
А	-13	HIS	-	expression tag	UNP 084835
А	-12	HIS	-	expression tag	UNP 084835
А	-11	HIS	-	expression tag	UNP 084835
А	-10	HIS	-	expression tag	UNP 084835
А	-9	SER	-	expression tag	UNP 084835
А	-8	SER	-	expression tag	UNP 084835
А	-7	GLY	-	expression tag	UNP 084835
А	-6	LEU	-	expression tag	UNP 084835
А	-5	VAL	-	expression tag	UNP 084835
А	-4	PRO	-	expression tag	UNP 084835
А	-3	ARG	-	expression tag	UNP 084835
А	-2	GLY	-	expression tag	UNP 084835
А	-1	SER	-	expression tag	UNP 084835
А	0	HIS	-	expression tag	UNP 084835
В	-19	MET	-	expression tag	UNP 084835



ChainResidueModelledActualCommentReferenceB-18GLY-expression tagUNP 084835B-16SER-expression tagUNP 084835B-15HIS-expression tagUNP 084835B-13HIS-expression tagUNP 084835B-13HIS-expression tagUNP 084835B-11HIS-expression tagUNP 084835B-10HIS-expression tagUNP 084835B-10HIS-expression tagUNP 084835B-9SER-expression tagUNP 084835B-7GLY-expression tagUNP 084835B-7GLY-expression tagUNP 084835B-6LEU-expression tagUNP 084835B-5VAL-expression tagUNP 084835B-3ARG-expression tagUNP 084835B-1SER-expression tagUNP 084835B-1SER-expression tagUNP 084835B-1SER-expression tagUNP 084835C-19MET-expression tagUNP 084835C-19MET-expression tagUNP 084835C-17SER-expression tagUNP 084835C-18GLY <td< th=""><th></th><th colspan="7">Continued from previous page</th></td<>		Continued from previous page						
$ \begin{array}{c c c c c c c c c c c c c c c c c c c $	Chain	Residue	Modelled	Actual	Comment	Reference		
$ \begin{array}{c c c c c c c c c c c c c c c c c c c $				-	1 0			
$ \begin{array}{c c c c c c c c c c c c c c c c c c c $				-				
$ \begin{array}{c c c c c c c c c c c c c c c c c c c $				-	- *			
B-13HIS-expression tagUNP 084835B-12HIS-expression tagUNP 084835B-11HIS-expression tagUNP 084835B-10HIS-expression tagUNP 084835B-9SER-expression tagUNP 084835B-9SER-expression tagUNP 084835B-7GLY-expression tagUNP 084835B-6LEU-expression tagUNP 084835B-5VAL-expression tagUNP 084835B-3ARG-expression tagUNP 084835B-3ARG-expression tagUNP 084835B-1SER-expression tagUNP 084835C-19MET-expression tagUNP 084835C-19MET-expression tagUNP 084835C-16SER-expression tagUNP 084835C-17SER-expression tagUNP 084835C-16SER-expression tagUNP 084835C-11HIS-expression tagUNP 084835C-14HIS-expression tagUNP 084835C-11HIS-expression tagUNP 084835C-11HIS-expression tagUNP 084835C-11HIS- <t< td=""><td></td><td></td><td></td><td>-</td><td></td><td></td></t<>				-				
$ \begin{array}{c c c c c c c c c c c c c c c c c c c $				-	expression tag			
$ \begin{array}{c c c c c c c c c c c c c c c c c c c $	B	-13		-	expression tag			
$ \begin{array}{c c c c c c c c c c c c c c c c c c c $		-12	HIS	-	expression tag			
B-9SER-expression tagUNP 084835B-8SER-expression tagUNP 084835B-7GLY-expression tagUNP 084835B-6LEU-expression tagUNP 084835B-5VAL-expression tagUNP 084835B-3ARG-expression tagUNP 084835B-3ARG-expression tagUNP 084835B-2GLY-expression tagUNP 084835B-1SER-expression tagUNP 084835C-19MET-expression tagUNP 084835C-19MET-expression tagUNP 084835C-18GLY-expression tagUNP 084835C-16SER-expression tagUNP 084835C-16SER-expression tagUNP 084835C-11HIS-expression tagUNP 084835C-12HIS-expression tagUNP 084835C-11HIS-expression tagUNP 084835C-12HIS-expression tagUNP 084835C-14HIS-expression tagUNP 084835C-10HIS-expression tagUNP 084835C-3ARG-expression tagUNP 084835C-6LEU-e	В	-11	HIS	-	expression tag	UNP 084835		
B-8SER-expression tagUNP 084835B-7GLY-expression tagUNP 084835B-6LEU-expression tagUNP 084835B-5VAL-expression tagUNP 084835B-4PRO-expression tagUNP 084835B-3ARG-expression tagUNP 084835B-2GLY-expression tagUNP 084835B-1SER-expression tagUNP 084835C-19MET-expression tagUNP 084835C-19MET-expression tagUNP 084835C-11SER-expression tagUNP 084835C-16SER-expression tagUNP 084835C-16SER-expression tagUNP 084835C-16SER-expression tagUNP 084835C-11HIS-expression tagUNP 084835C-12HIS-expression tagUNP 084835C-10HIS-expression tagUNP 084835C-10HIS-expression tagUNP 084835C-3SER-expression tagUNP 084835C-6LEU-expression tagUNP 084835C-6LEU-expression tagUNP 084835C-5VAL-ex	В	-10	HIS	-	expression tag	UNP 084835		
$ \begin{array}{c ccccccccccccccccccccccccccccccccccc$	В	-9	SER	-	expression tag	UNP 084835		
B-6LEU-expression tagUNP 084835B-5VAL-expression tagUNP 084835B-4PRO-expression tagUNP 084835B-3ARG-expression tagUNP 084835B-2GLY-expression tagUNP 084835B-1SER-expression tagUNP 084835B0HIS-expression tagUNP 084835C-19MET-expression tagUNP 084835C-11SER-expression tagUNP 084835C-16SER-expression tagUNP 084835C-16SER-expression tagUNP 084835C-16SER-expression tagUNP 084835C-14HIS-expression tagUNP 084835C-12HIS-expression tagUNP 084835C-11HIS-expression tagUNP 084835C-10HIS-expression tagUNP 084835C-9SER-expression tagUNP 084835C-10HIS-expression tagUNP 084835C-10HIS-expression tagUNP 084835C-9SER-expression tagUNP 084835C-7GLY-expression tagUNP 084835C-6LEU-ex	В	-8	SER	-	expression tag	UNP 084835		
B $-5$ VAL $-$ expression tagUNP 084835B $-4$ PRO $-$ expression tagUNP 084835B $-3$ ARG $-$ expression tagUNP 084835B $-2$ GLY $-$ expression tagUNP 084835B $-1$ SER $-$ expression tagUNP 084835B $0$ HIS $-$ expression tagUNP 084835C $-19$ MET $-$ expression tagUNP 084835C $-16$ SER $-$ expression tagUNP 084835C $-11$ HIS $-$ expression tagUNP 084835C $-14$ HIS $-$ expression tagUNP 084835C $-11$ HIS $-$ expression tagUNP 084835C $-12$ HIS $-$ expression tagUNP 084835C $-11$ HIS $-$ expression tagUNP 084835C $-9$ SER $-$ expression tagUNP 084835C $-9$ SER $-$ expression tagUNP 084835C $-9$ SER $-$ expression tagUNP 084835C $-7$ GLY $-$ expression tagUNP 084835C $-6$ LEU $-$ expression ta	В	-7	GLY	-	expression tag	UNP 084835		
B-4PRO-expression tagUNP 084835B-3ARG-expression tagUNP 084835B-2GLY-expression tagUNP 084835B-1SER-expression tagUNP 084835B0HIS-expression tagUNP 084835C-19MET-expression tagUNP 084835C-18GLY-expression tagUNP 084835C-16SER-expression tagUNP 084835C-16SER-expression tagUNP 084835C-16SER-expression tagUNP 084835C-13HIS-expression tagUNP 084835C-14HIS-expression tagUNP 084835C-12HIS-expression tagUNP 084835C-11HIS-expression tagUNP 084835C-10HIS-expression tagUNP 084835C-2SER-expression tagUNP 084835C-3ARG-expression tagUNP 084835C-4PRO-expression tagUNP 084835C-3ARG-expression tagUNP 084835C-3ARG-expression tagUNP 084835C-3ARG-expression tagUNP 084835C-1SER-exp	В	-6	LEU	-	expression tag	UNP 084835		
B-3ARG-expression tagUNP 084835B-2GLY-expression tagUNP 084835B-1SER-expression tagUNP 084835B0HIS-expression tagUNP 084835C-19MET-expression tagUNP 084835C-18GLY-expression tagUNP 084835C-16SER-expression tagUNP 084835C-16SER-expression tagUNP 084835C-16SER-expression tagUNP 084835C-14HIS-expression tagUNP 084835C-13HIS-expression tagUNP 084835C-11HIS-expression tagUNP 084835C-10HIS-expression tagUNP 084835C-10HIS-expression tagUNP 084835C-3SER-expression tagUNP 084835C-6LEU-expression tagUNP 084835C-7GLY-expression tagUNP 084835C-3ARG-expression tagUNP 084835C-3ARG-expression tagUNP 084835C-3ARG-expression tagUNP 084835C-3ARG-expression tagUNP 084835C-1SER-exp	В	-5	VAL	-	expression tag	UNP 084835		
$\begin{array}{c c c c c c c c c c c c c c c c c c c $	В	-4	PRO	-	expression tag	UNP 084835		
B-1SER-expression tagUNP 084835B0HIS-expression tagUNP 084835C-19MET-expression tagUNP 084835C-18GLY-expression tagUNP 084835C-17SER-expression tagUNP 084835C-16SER-expression tagUNP 084835C-16SER-expression tagUNP 084835C-14HIS-expression tagUNP 084835C-13HIS-expression tagUNP 084835C-12HIS-expression tagUNP 084835C-10HIS-expression tagUNP 084835C-10HIS-expression tagUNP 084835C-9SER-expression tagUNP 084835C-7GLY-expression tagUNP 084835C-7GLY-expression tagUNP 084835C-6LEU-expression tagUNP 084835C-5VAL-expression tagUNP 084835C-3ARG-expression tagUNP 084835C-1SER-expression tagUNP 084835C-1SER-expression tagUNP 084835C-10HIS-expression tagUNP 084835C-18GLY-e	В	-3	ARG	-	expression tag	UNP 084835		
B0HIS-expression tagUNP 084835C-19MET-expression tagUNP 084835C-18GLY-expression tagUNP 084835C-17SER-expression tagUNP 084835C-16SER-expression tagUNP 084835C-16SER-expression tagUNP 084835C-15HIS-expression tagUNP 084835C-13HIS-expression tagUNP 084835C-11HIS-expression tagUNP 084835C-12HIS-expression tagUNP 084835C-10HIS-expression tagUNP 084835C-10HIS-expression tagUNP 084835C-9SER-expression tagUNP 084835C-9SER-expression tagUNP 084835C-7GLY-expression tagUNP 084835C-6LEU-expression tagUNP 084835C-5VAL-expression tagUNP 084835C-3ARG-expression tagUNP 084835C-1SER-expression tagUNP 084835C-1SER-expression tagUNP 084835D-19MET-expression tagUNP 084835D-18GLY-	В	-2	GLY	-	expression tag	UNP 084835		
C-19MET-expression tagUNP 084835C-18GLY-expression tagUNP 084835C-17SER-expression tagUNP 084835C-16SER-expression tagUNP 084835C-15HIS-expression tagUNP 084835C-13HIS-expression tagUNP 084835C-13HIS-expression tagUNP 084835C-12HIS-expression tagUNP 084835C-11HIS-expression tagUNP 084835C-10HIS-expression tagUNP 084835C-10HIS-expression tagUNP 084835C-9SER-expression tagUNP 084835C-7GLY-expression tagUNP 084835C-6LEU-expression tagUNP 084835C-5VAL-expression tagUNP 084835C-3ARG-expression tagUNP 084835C-3ARG-expression tagUNP 084835C-1SER-expression tagUNP 084835D-19MET-expression tagUNP 084835D-18GLY-expression tagUNP 084835	В	-1	SER	-	expression tag	UNP 084835		
$ \begin{array}{c c c c c c c c c c c c c c c c c c c $	В	0	HIS	-	expression tag	UNP 084835		
C-17SER-expression tagUNP 084835C-16SER-expression tagUNP 084835C-15HIS-expression tagUNP 084835C-14HIS-expression tagUNP 084835C-13HIS-expression tagUNP 084835C-13HIS-expression tagUNP 084835C-12HIS-expression tagUNP 084835C-10HIS-expression tagUNP 084835C-10HIS-expression tagUNP 084835C-9SER-expression tagUNP 084835C-9SER-expression tagUNP 084835C-7GLY-expression tagUNP 084835C-6LEU-expression tagUNP 084835C-5VAL-expression tagUNP 084835C-3ARG-expression tagUNP 084835C-3ARG-expression tagUNP 084835C-1SER-expression tagUNP 084835C-1SER-expression tagUNP 084835D-19MET-expression tagUNP 084835D-18GLY-expression tagUNP 084835	С	-19	MET	-	expression tag	UNP 084835		
C-16SER-expression tagUNP 084835C-15HIS-expression tagUNP 084835C-14HIS-expression tagUNP 084835C-13HIS-expression tagUNP 084835C-12HIS-expression tagUNP 084835C-11HIS-expression tagUNP 084835C-10HIS-expression tagUNP 084835C-9SER-expression tagUNP 084835C-9SER-expression tagUNP 084835C-9SER-expression tagUNP 084835C-7GLY-expression tagUNP 084835C-6LEU-expression tagUNP 084835C-5VAL-expression tagUNP 084835C-3ARG-expression tagUNP 084835C-1SER-expression tagUNP 084835C-1SER-expression tagUNP 084835C-1SER-expression tagUNP 084835D-19MET-expression tagUNP 084835D-18GLY-expression tagUNP 084835	С	-18	GLY	-	expression tag	UNP 084835		
$\begin{array}{c c c c c c c c c c c c c c c c c c c $	С	-17	SER	-	expression tag	UNP 084835		
$\begin{array}{c c c c c c c c c c c c c c c c c c c $	С	-16	SER	-	expression tag	UNP 084835		
$\begin{array}{c c c c c c c c c c c c c c c c c c c $	С	-15	HIS	-	expression tag	UNP 084835		
$\begin{array}{c c c c c c c c c c c c c c c c c c c $	С	-14	HIS	-	expression tag	UNP 084835		
$\begin{array}{c c c c c c c c c c c c c c c c c c c $	С	-13	HIS	-	expression tag	UNP 084835		
$\begin{array}{c c c c c c c c c c c c c c c c c c c $	С	-12	HIS	-	expression tag	UNP 084835		
$\begin{array}{c ccccccccccccccccccccccccccccccccccc$	С	-11	HIS	-				
C-8SER-expression tagUNP 084835C-7GLY-expression tagUNP 084835C-6LEU-expression tagUNP 084835C-5VAL-expression tagUNP 084835C-3ARG-expression tagUNP 084835C-3ARG-expression tagUNP 084835C-2GLY-expression tagUNP 084835C-1SER-expression tagUNP 084835C0HIS-expression tagUNP 084835D-19MET-expression tagUNP 084835D-18GLY-expression tagUNP 084835	С	-10	HIS	-	expression tag	UNP 084835		
$\begin{array}{c c c c c c c c c c c c c c c c c c c $	С	-9	SER	-	expression tag	UNP 084835		
$\begin{array}{c c c c c c c c c c c c c c c c c c c $	С	-8	SER	-	expression tag	UNP 084835		
$\begin{array}{c c c c c c c c c c c c c c c c c c c $	С	-7	GLY	-	expression tag	UNP 084835		
$\begin{array}{c c c c c c c c c c c c c c c c c c c $	С	-6	LEU	-	expression tag	UNP 084835		
C-3ARG-expression tagUNP 084835C-2GLY-expression tagUNP 084835C-1SER-expression tagUNP 084835C0HIS-expression tagUNP 084835D-19MET-expression tagUNP 084835D-18GLY-expression tagUNP 084835	С	-5	VAL	-	expression tag	UNP 084835		
C-2GLY-expression tagUNP O84835C-1SER-expression tagUNP O84835C0HIS-expression tagUNP O84835D-19MET-expression tagUNP O84835D-18GLY-expression tagUNP O84835	С	-4	PRO	-	expression tag	UNP 084835		
C         -2         GLY         -         expression tag         UNP 084835           C         -1         SER         -         expression tag         UNP 084835           C         0         HIS         -         expression tag         UNP 084835           D         -19         MET         -         expression tag         UNP 084835           D         -18         GLY         -         expression tag         UNP 084835	С	-3	ARG	-				
C0HIS-expression tagUNP O84835D-19MET-expression tagUNP O84835D-18GLY-expression tagUNP O84835	С	-2	GLY	-		UNP 084835		
D-19MET-expression tagUNP 084835D-18GLY-expression tagUNP 084835	С	-1	SER	-	expression tag	UNP 084835		
D -18 GLY - expression tag UNP O84835	С	0	HIS	-	expression tag	UNP 084835		
	D	-19	MET	-	expression tag	UNP 084835		
D -17 SER - expression tag UNP 084835	D	-18	GLY	-	expression tag	UNP 084835		
	D	-17	SER	-	expression tag	UNP 084835		

Continued on next page...



Chain	Residue	Modelled	Actual	Comment	Reference
D	-16	SER	-	expression tag	UNP 084835
D	-15	HIS	-	expression tag	UNP 084835
D	-14	HIS	-	expression tag	UNP 084835
D	-13	HIS	-	expression tag	UNP 084835
D	-12	HIS	-	expression tag	UNP 084835
D	-11	HIS	-	expression tag	UNP 084835
D	-10	HIS	-	expression tag	UNP 084835
D	-9	SER	-	expression tag	UNP 084835
D	-8	SER	-	expression tag	UNP 084835
D	-7	GLY	-	expression tag	UNP 084835
D	-6	LEU	-	expression tag	UNP 084835
D	-5	VAL	-	expression tag	UNP 084835
D	-4	PRO	-	expression tag	UNP 084835
D	-3	ARG	-	expression tag	UNP 084835
D	-2	GLY	-	expression tag	UNP 084835
D	-1	SER	-	expression tag	UNP 084835
D	0	HIS	_	expression tag	UNP 084835

• Molecule 2 is MANGANESE (II) ION (three-letter code: MN) (formula: Mn).

Mol	Chain	Residues	Atoms	ZeroOcc	AltConf
2	А	1	Total Mn 1 1	0	0
2	В	1	Total Mn 1 1	0	0
2	С	1	Total Mn 1 1	0	0
2	D	1	Total Mn 1 1	0	0

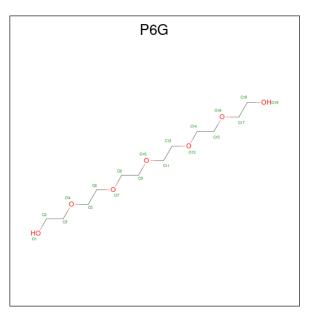
• Molecule 3 is FE (III) ION (three-letter code: FE) (formula: Fe).

Mol	Chain	Residues	Atoms	ZeroOcc	AltConf
3	А	1	Total Fe 1 1	0	0
3	В	1	Total Fe 1 1	0	0
3	С	1	Total Fe 1 1	0	0
3	D	1	Total Fe 1 1	0	0

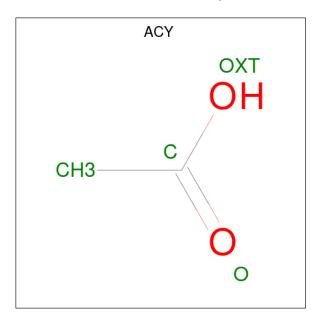




• Molecule 4 is HEXAETHYLENE GLYCOL (three-letter code: P6G) (formula:  $C_{12}H_{26}O_7$ ).



Mol	Chain	Residues	Atoms	ZeroOcc	AltConf
4	А	1	Total         C         O           19         12         7	0	0
4	С	1	Total         C         O           19         12         7	0	0



Mol	Chain	Residues	Atoms		ZeroOcc	AltConf	
5	В	1	Total 4	С 2	O 2	0	0



• Molecule 6 is water.

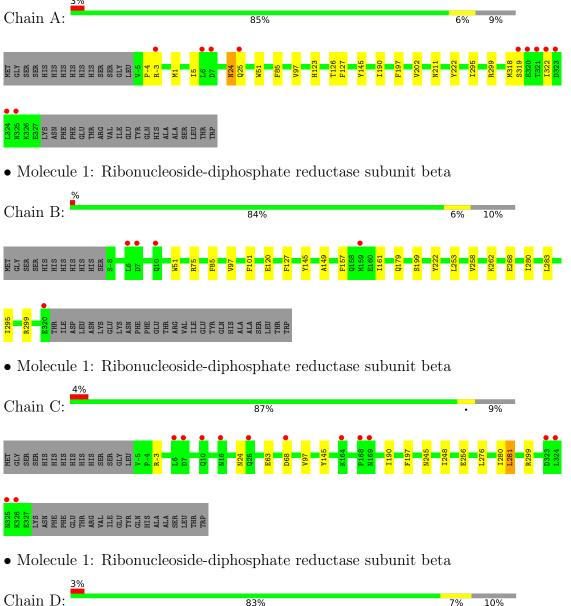
Mol	Chain	Residues	Atoms	ZeroOcc	AltConf
6	А	289	Total O 289 289	0	0
6	В	268	Total         O           268         268	0	0
6	С	226	Total O 226 226	0	0
6	D	244	Total O 244 244	0	0



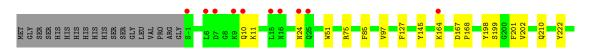
# 3 Residue-property plots (i)


These plots are drawn for all protein, RNA, DNA and oligosaccharide chains in the entry. The first graphic for a chain summarises the proportions of the various outlier classes displayed in the second graphic. The second graphic shows the sequence view annotated by issues in geometry and electron density. Residues are color-coded according to the number of geometric quality criteria for which they contain at least one outlier: green = 0, yellow = 1, orange = 2 and red = 3 or more. A red dot above a residue indicates a poor fit to the electron density (RSRZ > 2). Stretches of 2 or more consecutive residues without any outlier are shown as a green connector. Residues present in the sample, but not in the model, are shown in grey.

• Molecule 1: Ribonucleoside-diphosphate reductase subunit beta











## 4 Data and refinement statistics (i)

Property	Value	Source
Space group	P 1 21 1	Depositor
Cell constants	74.90Å 97.45Å 99.31Å	Depositor
a, b, c, $\alpha$ , $\beta$ , $\gamma$	$90.00^{\circ}$ $97.77^{\circ}$ $90.00^{\circ}$	Depositor
Resolution (Å)	30.85 - 1.80	Depositor
	30.85 - 1.80	EDS
% Data completeness	99.8 (30.85 - 1.80)	Depositor
(in resolution range)	99.8 (30.85 - 1.80)	EDS
$R_{merge}$	(Not available)	Depositor
$R_{sym}$	0.12	Depositor
$< I/\sigma(I) > 1$	$2.55 (at 1.80 \text{\AA})$	Xtriage
Refinement program	REFMAC 5.5.0109	Depositor
$R, R_{free}$	0.172 , $0.202$	Depositor
It, It <sub>free</sub>	0.176 , $0.205$	DCC
$R_{free}$ test set	6567 reflections $(5.03%)$	wwPDB-VP
Wilson B-factor ( $Å^2$ )	19.3	Xtriage
Anisotropy	0.080	Xtriage
Bulk solvent $k_{sol}(e/Å^3)$ , $B_{sol}(Å^2)$	0.38 , $45.3$	EDS
L-test for twinning <sup>2</sup>	$ \langle L  \rangle = 0.50, \langle L^2 \rangle = 0.33$	Xtriage
Estimated twinning fraction	No twinning to report.	Xtriage
$F_o, F_c$ correlation	0.96	EDS
Total number of atoms	11966	wwPDB-VP
Average B, all atoms $(Å^2)$	21.0	wwPDB-VP

Xtriage's analysis on translational NCS is as follows: The largest off-origin peak in the Patterson function is 4.01% of the height of the origin peak. No significant pseudotranslation is detected.

<sup>&</sup>lt;sup>2</sup>Theoretical values of  $\langle |L| \rangle$ ,  $\langle L^2 \rangle$  for acentric reflections are 0.5, 0.333 respectively for untwinned datasets, and 0.375, 0.2 for perfectly twinned datasets.



<sup>&</sup>lt;sup>1</sup>Intensities estimated from amplitudes.

# 5 Model quality (i)

## 5.1 Standard geometry (i)

Bond lengths and bond angles in the following residue types are not validated in this section: MN, FE, P6G, ACY

The Z score for a bond length (or angle) is the number of standard deviations the observed value is removed from the expected value. A bond length (or angle) with |Z| > 5 is considered an outlier worth inspection. RMSZ is the root-mean-square of all Z scores of the bond lengths (or angles).

Mol	Chain	Bond	lengths	Bond angles	
	Unam	RMSZ	# Z  > 5	RMSZ	# Z  > 5
1	А	0.43	0/2795	0.52	0/3782
1	В	0.44	0/2760	0.52	0/3733
1	С	0.42	0/2799	0.51	0/3786
1	D	0.41	0/2778	0.51	0/3756
All	All	0.42	0/11132	0.51	0/15057

There are no bond length outliers.

There are no bond angle outliers.

There are no chirality outliers.

There are no planarity outliers.

### 5.2 Too-close contacts (i)

In the following table, the Non-H and H(model) columns list the number of non-hydrogen atoms and hydrogen atoms in the chain respectively. The H(added) column lists the number of hydrogen atoms added and optimized by MolProbity. The Clashes column lists the number of clashes within the asymmetric unit, whereas Symm-Clashes lists symmetry-related clashes.

Mol	Chain	Non-H	H(model)	H(added)	Clashes	Symm-Clashes
1	А	2734	0	2707	14	0
1	В	2699	0	2679	15	0
1	С	2738	0	2718	10	0
1	D	2718	0	2699	16	0
2	А	1	0	0	0	0
2	В	1	0	0	0	0
2	С	1	0	0	0	0
2	D	1	0	0	0	0
3	А	1	0	0	0	0

Continued on next page...



Mol	Chain	Non-H	H(model)	H(added)	Clashes	Symm-Clashes
3	В	1	0	0	0	0
3	С	1	0	0	0	0
3	D	1	0	0	0	0
4	А	19	0	26	0	0
4	С	19	0	26	1	0
5	В	4	0	3	2	0
6	А	289	0	0	2	0
6	В	268	0	0	3	0
6	С	226	0	0	1	0
6	D	244	0	0	1	0
All	All	11966	0	10858	49	0

The all-atom clashscore is defined as the number of clashes found per 1000 atoms (including hydrogen atoms). The all-atom clashscore for this structure is 2.

The worst 5 of 49 close contacts within the same asymmetric unit are listed below, sorted by their clash magnitude.

Atom-1	Atom-2	Interatomic distance (Å)	Clash overlap (Å)
1:C:97:VAL:HG13	1:D:97:VAL:HG13	1.64	0.76
1:B:157:PHE:CZ	1:B:161:ILE:HD11	2.21	0.75
1:A:24:ASN:HD22	1:A:24:ASN:H	1.37	0.72
5:B:403:ACY:OXT	6:B:530:HOH:O	2.10	0.69
1:B:258:VAL:HG12	1:B:262:LYS:HE3	1.76	0.68

There are no symmetry-related clashes.

#### 5.3 Torsion angles (i)

#### 5.3.1 Protein backbone (i)

In the following table, the Percentiles column shows the percent Ramachandran outliers of the chain as a percentile score with respect to all X-ray entries followed by that with respect to entries of similar resolution.

The Analysed column shows the number of residues for which the backbone conformation was analysed, and the total number of residues.

Mol	Chain	Analysed	Favoured	Allowed	Outliers	Perce	ntiles
1	А	331/366~(90%)	329~(99%)	2(1%)	0	100	100
1	В	327/366~(89%)	325 (99%)	2 (1%)	0	100	100

Continued on next page...



Mol	Chain	Analysed	Favoured	Allowed	Outliers	Perce	ntiles
1	С	331/366~(90%)	329~(99%)	2(1%)	0	100	100
1	D	328/366~(90%)	326~(99%)	2(1%)	0	100	100
All	All	1317/1464~(90%)	1309 (99%)	8 (1%)	0	100	100

There are no Ramachandran outliers to report.

#### 5.3.2 Protein sidechains (i)

In the following table, the Percentiles column shows the percent sidechain outliers of the chain as a percentile score with respect to all X-ray entries followed by that with respect to entries of similar resolution.

The Analysed column shows the number of residues for which the side chain conformation was analysed, and the total number of residues.

Mol	Chain	Analysed	Rotameric	Outliers	Percentiles
1	А	297/327~(91%)	292~(98%)	5(2%)	60 51
1	В	293/327~(90%)	292 (100%)	1 (0%)	92 91
1	С	298/327~(91%)	293~(98%)	5(2%)	60 51
1	D	296/327~(90%)	291~(98%)	5 (2%)	60 51
All	All	1184/1308~(90%)	1168~(99%)	16 (1%)	67 59

 $5~{\rm of}~16$  residues with a non-rotameric side chain are listed below:

Mol	Chain	Res	Type
1	D	145	TYR
1	D	24	ASN
1	С	145	TYR
1	D	11	LYS
1	С	68	ASP

Sometimes side chains can be flipped to improve hydrogen bonding and reduce clashes. 5 of 31 such side chains are listed below:

Mol	Chain	Res	Type
1	В	255	GLN
1	D	158	GLN
1	С	49	ASN
1	D	208	HIS
1	D	49	ASN



#### 5.3.3 RNA (i)

There are no RNA molecules in this entry.

### 5.4 Non-standard residues in protein, DNA, RNA chains (i)

There are no non-standard protein/DNA/RNA residues in this entry.

#### 5.5 Carbohydrates (i)

There are no monosaccharides in this entry.

#### 5.6 Ligand geometry (i)

Of 11 ligands modelled in this entry, 8 are monoatomic - leaving 3 for Mogul analysis.

In the following table, the Counts columns list the number of bonds (or angles) for which Mogul statistics could be retrieved, the number of bonds (or angles) that are observed in the model and the number of bonds (or angles) that are defined in the Chemical Component Dictionary. The Link column lists molecule types, if any, to which the group is linked. The Z score for a bond length (or angle) is the number of standard deviations the observed value is removed from the expected value. A bond length (or angle) with |Z| > 2 is considered an outlier worth inspection. RMSZ is the root-mean-square of all Z scores of the bond lengths (or angles).

Mol	Type	Chain	Res	Link	Bond lengths			Bond angles		
			nes	LIIIK	Counts	RMSZ	# Z >2	Counts	RMSZ	# Z  > 2
4	P6G	А	403	-	18,18,18	0.50	0	17,17,17	0.21	0
4	P6G	С	403	-	18,18,18	0.51	0	17,17,17	0.34	0
5	ACY	В	403	-	3,3,3	0.83	0	3,3,3	0.71	0

In the following table, the Chirals column lists the number of chiral outliers, the number of chiral centers analysed, the number of these observed in the model and the number defined in the Chemical Component Dictionary. Similar counts are reported in the Torsion and Rings columns. '-' means no outliers of that kind were identified.

Mol	Type	Chain	Res	Link	Chirals	Torsions	Rings
4	P6G	А	403	-	-	3/16/16/16	-
4	P6G	С	403	-	-	5/16/16/16	-

There are no bond length outliers.

There are no bond angle outliers.

There are no chirality outliers.



Mol	Chain	Res	Type	Atoms
4	С	403	P6G	O4-C5-C6-O7
4	С	403	P6G	O7-C8-C9-O10
4	С	403	P6G	C9-C8-O7-C6
4	А	403	P6G	O16-C17-C18-O19
4	С	403	P6G	C8-C9-O10-C11

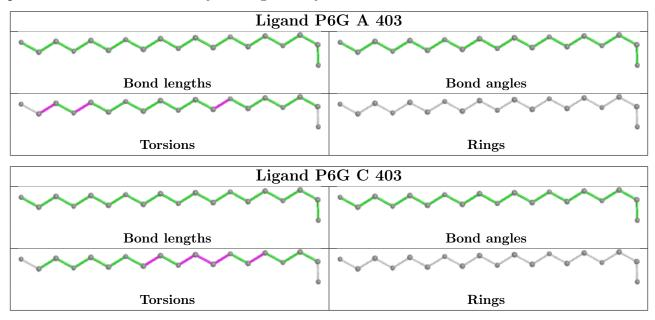
5 of 8 torsion outliers are listed below:

There are no ring outliers.

2 monomers are involved in 3 short contacts:

	Mol	Chain	Res	Type	Clashes	Symm-Clashes
ſ	4	С	403	P6G	1	0
	5	В	403	ACY	2	0

The following is a two-dimensional graphical depiction of Mogul quality analysis of bond lengths, bond angles, torsion angles, and ring geometry for all instances of the Ligand of Interest. In addition, ligands with molecular weight > 250 and outliers as shown on the validation Tables will also be included. For torsion angles, if less then 5% of the Mogul distribution of torsion angles is within 10 degrees of the torsion angle in question, then that torsion angle is considered an outlier. Any bond that is central to one or more torsion angles identified as an outlier by Mogul will be highlighted in the graph. For rings, the root-mean-square deviation (RMSD) between the ring in question and similar rings identified by Mogul is calculated over all ring torsion angles. If the average RMSD is greater than 60 degrees and the minimal RMSD between the ring in question and any Mogul-identified rings is also greater than 60 degrees, then that ring is considered an outlier. The outliers are highlighted in purple. The color gray indicates Mogul did not find sufficient equivalents in the CSD to analyse the geometry.





## 5.7 Other polymers (i)

There are no such residues in this entry.

## 5.8 Polymer linkage issues (i)

There are no chain breaks in this entry.



# 6 Fit of model and data (i)

## 6.1 Protein, DNA and RNA chains (i)

In the following table, the column labelled '#RSRZ> 2' contains the number (and percentage) of RSRZ outliers, followed by percent RSRZ outliers for the chain as percentile scores relative to all X-ray entries and entries of similar resolution. The OWAB column contains the minimum, median,  $95^{th}$  percentile and maximum values of the occupancy-weighted average B-factor per residue. The column labelled 'Q< 0.9' lists the number of (and percentage) of residues with an average occupancy less than 0.9.

Mol	Chain	Analysed	$\langle RSRZ \rangle$	# RSRZ > 2	$OWAB(Å^2)$	$\mathbf{Q}{<}0.9$
1	А	333/366~(90%)	-0.07	11 (3%) 46 40	8, 16, 33, 51	0
1	В	329/366~(89%)	-0.08	5 (1%) 73 70	8, 18, 29, 40	0
1	С	333/366~(90%)	0.07	13 (3%) 39 33	12, 22, 35, 43	0
1	D	330/366~(90%)	0.05	10 (3%) 50 44	11, 20, 36, 54	0
All	All	1325/1464~(90%)	-0.01	39 (2%) 51 46	8, 19, 34, 54	0

The worst 5 of 39 RSRZ outliers are listed below:

Mol	Chain	Res	Type	RSRZ
1	А	324	LEU	8.0
1	D	6	LEU	7.6
1	В	6	LEU	6.8
1	С	6	LEU	5.5
1	А	322	ILE	4.5

### 6.2 Non-standard residues in protein, DNA, RNA chains (i)

There are no non-standard protein/DNA/RNA residues in this entry.

### 6.3 Carbohydrates (i)

There are no monosaccharides in this entry.

### 6.4 Ligands (i)

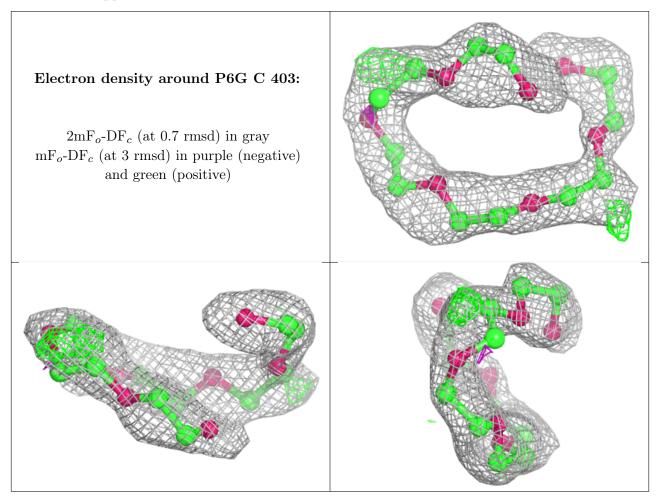
In the following table, the Atoms column lists the number of modelled atoms in the group and the number defined in the chemical component dictionary. The B-factors column lists the minimum, median,  $95^{th}$  percentile and maximum values of B factors of atoms in the group. The column labelled 'Q< 0.9' lists the number of atoms with occupancy less than 0.9.




4M1I

Mol	Type	Chain	Res	Atoms	RSCC	RSR	$\mathbf{B} ext{-factors}(\mathrm{\AA}^2)$	Q<0.9
5	ACY	В	403	4/4	0.48	0.51	43,44,44,44	0
4	P6G	С	403	19/19	0.68	0.21	47,52,56,56	0
4	P6G	А	403	19/19	0.88	0.13	32,38,42,42	0
3	$\mathbf{FE}$	В	401	1/1	0.99	0.04	$17,\!17,\!17,\!17$	0
3	$\mathbf{FE}$	D	401	1/1	0.99	0.06	$19,\!19,\!19,\!19$	0
2	MN	А	401	1/1	0.99	0.04	$14,\!14,\!14,\!14$	0
2	MN	С	402	1/1	0.99	0.04	16, 16, 16, 16	1
2	MN	D	402	1/1	0.99	0.05	$15,\!15,\!15,\!15$	1
2	MN	В	402	1/1	1.00	0.04	$15,\!15,\!15,\!15$	1
3	$\mathbf{FE}$	С	401	1/1	1.00	0.04	$18,\!18,\!18,\!18$	0
3	$\mathbf{FE}$	А	402	1/1	1.00	0.04	16,16,16,16	0

The following is a graphical depiction of the model fit to experimental electron density of all instances of the Ligand of Interest. In addition, ligands with molecular weight > 250 and outliers as shown on the geometry validation Tables will also be included. Each fit is shown from different orientation to approximate a three-dimensional view.







## 6.5 Other polymers (i)

There are no such residues in this entry.

