

# Full wwPDB X-ray Structure Validation Report (i)

#### Jan 17, 2023 - 05:14 PM EST

PDB ID	:	1VQY
Title	:	CRYSTAL STRUCTURE OF a NIPSNAP FAMILY PROTEIN (ATU5224)
		FROM AGROBACTERIUM TUMEFACIENS STR. C58 AT 2.40 A RESO-
		LUTION
Authors	:	Joint Center for Structural Genomics (JCSG)
Deposited on		
Resolution	:	2.40 Å(reported)

This is a Full wwPDB X-ray Structure Validation Report for a publicly released PDB entry.

We welcome your comments at *validation@mail.wwpdb.org* A user guide is available at https://www.wwpdb.org/validation/2017/XrayValidationReportHelp with specific help available everywhere you see the (i) symbol.

The types of validation reports are described at http://www.wwpdb.org/validation/2017/FAQs#types.

The following versions of software and data (see references (1)) were used in the production of this report:

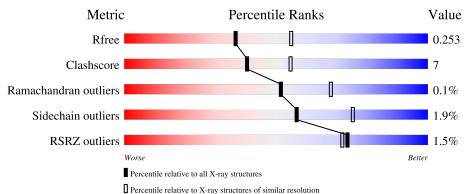
MolProbity	:	4.02b-467
Mogul	:	1.8.5 (274361), CSD as541be (2020)
Xtriage (Phenix)	:	1.13
$\mathrm{EDS}$	:	2.31.2
Percentile statistics	:	20191225.v01 (using entries in the PDB archive December 25th 2019)
Refmac	:	5.8.0158
CCP4	:	7.0.044 (Gargrove)
Ideal geometry (proteins)	:	Engh & Huber (2001)
Ideal geometry (DNA, RNA)	:	Parkinson et al. (1996)
Validation Pipeline (wwPDB-VP)	:	2.31.2

# 1 Overall quality at a glance (i)

The following experimental techniques were used to determine the structure:  $X\text{-}RAY \, DIFFRACTION$ 

The reported resolution of this entry is 2.40 Å.

Percentile scores (ranging between 0-100) for global validation metrics of the entry are shown in the following graphic. The table shows the number of entries on which the scores are based.



Metric	$\begin{array}{c} \textbf{Whole archive} \\ (\#\textbf{Entries}) \end{array}$	${f Similar\ resolution}\ (\#{ m Entries,\ resolution\ range}({ m \AA}))$
$R_{free}$	130704	3907 (2.40-2.40)
Clashscore	141614	4398 (2.40-2.40)
Ramachandran outliers	138981	4318 (2.40-2.40)
Sidechain outliers	138945	4319 (2.40-2.40)
RSRZ outliers	127900	3811 (2.40-2.40)

The table below summarises the geometric issues observed across the polymeric chains and their fit to the electron density. The red, orange, yellow and green segments of the lower bar indicate the fraction of residues that contain outliers for >=3, 2, 1 and 0 types of geometric quality criteria respectively. A grey segment represents the fraction of residues that are not modelled. The numeric value for each fraction is indicated below the corresponding segment, with a dot representing fractions <=5% The upper red bar (where present) indicates the fraction of residues that have poor fit to the electron density. The numeric value is given above the bar.

Mol	Chain	Length	Quality of chain	
1	А	116	78% 12%	9%
1	В	116	91%	7% ••
1	С	116	82% 9%	9%
1	D	116	% 	10%
1	Е	116	76% 14%	10%



Mol	Chain	Length	Quality of chain			
1	F	116	78%	11%	•	9%
1	G	116	2% <b>7</b> 9%	10%	•	9%
1	Н	116	78%	11%	·	9%



## 2 Entry composition (i)

There are 3 unique types of molecules in this entry. The entry contains 7283 atoms, of which 0 are hydrogens and 0 are deuteriums.

In the tables below, the ZeroOcc column contains the number of atoms modelled with zero occupancy, the AltConf column contains the number of residues with at least one atom in alternate conformation and the Trace column contains the number of residues modelled with at most 2 atoms.

Mol	Chain	Residues		A	toms			ZeroOcc	AltConf	Trace
1		105	Total	С	Ν	0	Se	0	0	0
1	А	105	839	539	146	151	3	0	0	0
1	В	114	Total	С	Ν	0	Se	0	0	0
1	D	114	924	590	166	165	3	0	0	0
1	С	105	Total	С	Ν	0	Se	0	0	0
	C	100	841	540	147	151	3	0	0	U
1	D	104	Total	С	Ν	0	Se	0	0	0
	D	104	830	535	145	147	3			U
1	Е	104	Total	С	Ν	0	Se	0	0	0
	Ľ		839	539	148	149	3	0	0	0
1	F	105	Total	С	Ν	0	Se	0	0	0
1	Г	105	843	541	149	150	3	0	0	0
1	G	105	Total	С	Ν	0	Se	0	0	0
	G	105	852	545	151	153	3		0	0
1	Н	H 105	Total	С	Ν	0	Se	0	0	0
	11	105	830	535	144	148	3			0

• Molecule 1 is a protein called hypothetical protein AGR\_pAT\_315.

There are 120 discrepancies between the modelled and reference sequences:

Chain	Residue	Modelled	Actual	Comment	Reference
А	-11	MSE	-	expression tag	UNP Q8UK99
А	-10	GLY	-	expression tag	UNP Q8UK99
А	-9	SER	-	expression tag	UNP Q8UK99
А	-8	ASP	-	expression tag	UNP Q8UK99
А	-7	LYS	-	expression tag	UNP Q8UK99
А	-6	ILE	-	expression tag	UNP Q8UK99
А	-5	HIS	-	expression tag	UNP Q8UK99
А	-4	HIS	-	expression tag	UNP Q8UK99
А	-3	HIS	-	expression tag	UNP Q8UK99
А	-2	HIS	-	expression tag	UNP Q8UK99
А	-1	HIS	-	expression tag	UNP Q8UK99
А	0	HIS	-	expression tag	UNP Q8UK99
А	1	MSE	MET	modified residue	UNP Q8UK99



	Residue	Modelled	Actual	Comment	Reference
A	15	MSE	MET	modified residue	UNP Q8UK99
A	54	MSE	MET	modified residue	UNP Q8UK99
В	-11	MSE	_	expression tag	UNP Q8UK99
В	-10	GLY	_	expression tag	UNP Q8UK99
В	-9	SER	_	expression tag	UNP Q8UK99
В	-8	ASP	_	expression tag	UNP Q8UK99
В	-7	LYS	_	expression tag	UNP Q8UK99
В	-6	ILE	-	expression tag	UNP Q8UK99
В	-5	HIS	-	expression tag	UNP Q8UK99
В	-4	HIS	-	expression tag	UNP Q8UK99
В	-3	HIS	-	expression tag	UNP Q8UK99
В	-2	HIS	_	expression tag	UNP Q8UK99
В	-1	HIS	-	expression tag	UNP Q8UK99
В	0	HIS	-	expression tag	UNP Q8UK99
В	1	MSE	MET	modified residue	UNP Q8UK99
В	15	MSE	MET	modified residue	UNP Q8UK99
В	54	MSE	MET	modified residue	UNP Q8UK99
С	-11	MSE	-	expression tag	UNP Q8UK99
С	-10	GLY	-	expression tag	UNP Q8UK99
С	-9	SER	-	expression tag	UNP Q8UK99
С	-8	ASP	-	expression tag	UNP Q8UK99
С	-7	LYS	-	expression tag	UNP Q8UK99
С	-6	ILE	-	expression tag	UNP Q8UK99
С	-5	HIS	-	expression tag	UNP Q8UK99
С	-4	HIS	-	expression tag	UNP Q8UK99
С	-3	HIS	-	expression tag	UNP Q8UK99
С	-2	HIS	-	expression tag	UNP Q8UK99
С	-1	HIS	-	expression tag	UNP Q8UK99
С	0	HIS	-	expression tag	UNP Q8UK99
C	1	MSE	MET	modified residue	UNP Q8UK99
C	15	MSE	MET	modified residue	UNP Q8UK99
С	54	MSE	MET	modified residue	UNP Q8UK99
D	-11	MSE	-	expression tag	UNP Q8UK99
D	-10	GLY	-	expression tag	UNP Q8UK99
D	-9	SER	-	expression tag	UNP Q8UK99
D	-8	ASP	-	expression tag	UNP Q8UK99
D	-7	LYS	-	expression tag	UNP Q8UK99
D	-6	ILE	-	expression tag	UNP Q8UK99
D	-5	HIS	-	expression tag	UNP Q8UK99
D	-4	HIS	-	expression tag	UNP Q8UK99
	-3	HIS	_	expression tag	UNP Q8UK99
D D	-2	HIS		expression tag	UNP Q8UK99

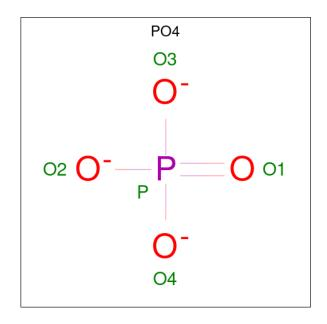


$ \begin{array}{c c c c c c c c c c c c c c c c c c c $	Chain	Residue	Modelled	Actual	Comment	Reference
$ \begin{array}{c c c c c c c c c c c c c c c c c c c $	D	-1	HIS	-	expression tag	UNP Q8UK99
$ \begin{array}{c c c c c c c c c c c c c c c c c c c $	D	0	HIS	-	expression tag	UNP Q8UK99
$ \begin{array}{c c c c c c c c c c c c c c c c c c c $	D	1	MSE	MET	modified residue	UNP Q8UK99
$ \begin{array}{c ccccccccccccccccccccccccccccccccccc$	D	15	MSE	MET	modified residue	UNP Q8UK99
$ \begin{array}{c c c c c c c c c c c c c c c c c c c $	D	54	MSE	MET	modified residue	UNP Q8UK99
$ \begin{array}{c c c c c c c c c c c c c c c c c c c $	Е	-11	MSE	-	expression tag	UNP Q8UK99
$ \begin{array}{c c c c c c c c c c c c c c c c c c c $	Е	-10	GLY	-	expression tag	UNP Q8UK99
$ \begin{array}{c ccccccccccccccccccccccccccccccccccc$	Е	-9	SER	_	expression tag	UNP Q8UK99
$ \begin{array}{c c c c c c c c c c c c c c c c c c c $	Е	-8	ASP	_	expression tag	UNP Q8UK99
E-5HIS-expression tagUNP Q8UK99E-4HIS-expression tagUNP Q8UK99E-3HIS-expression tagUNP Q8UK99E-2HIS-expression tagUNP Q8UK99E-1HIS-expression tagUNP Q8UK99E0HIS-expression tagUNP Q8UK99E1MSEMETmodified residueUNP Q8UK99E15MSEMETmodified residueUNP Q8UK99E54MSEMETmodified residueUNP Q8UK99F-11MSE-expression tagUNP Q8UK99F-10GLY-expression tagUNP Q8UK99F-10GLY-expression tagUNP Q8UK99F-7LYS-expression tagUNP Q8UK99F-7LYS-expression tagUNP Q8UK99F-6ILE-expression tagUNP Q8UK99F-3HIS-expression tagUNP Q8UK99F-3HIS-expression tagUNP Q8UK99F-1HIS-expression tagUNP Q8UK99F-1HIS-expression tagUNP Q8UK99F-1HIS-expression tagUNP Q8UK99F-1HIS-expression tagUNP Q8UK99F-1HIS- <td< td=""><td>Е</td><td>-7</td><td>LYS</td><td>_</td><td>expression tag</td><td>UNP Q8UK99</td></td<>	Е	-7	LYS	_	expression tag	UNP Q8UK99
$ \begin{array}{c c c c c c c c c c c c c c c c c c c $	Е	-6	ILE	_	expression tag	UNP Q8UK99
$ \begin{array}{c c c c c c c c c c c c c c c c c c c $	Е	-5	HIS	_	expression tag	UNP Q8UK99
E-2HIS-expression tagUNP Q8UK99E-1HIS-expression tagUNP Q8UK99E0HIS-expression tagUNP Q8UK99E1MSEMETmodified residueUNP Q8UK99E15MSEMETmodified residueUNP Q8UK99E54MSEMETmodified residueUNP Q8UK99F-11MSE-expression tagUNP Q8UK99F-10GLY-expression tagUNP Q8UK99F-9SER-expression tagUNP Q8UK99F-7LYS-expression tagUNP Q8UK99F-6ILE-expression tagUNP Q8UK99F-5HIS-expression tagUNP Q8UK99F-4HIS-expression tagUNP Q8UK99F-2HIS-expression tagUNP Q8UK99F-1HIS-expression tagUNP Q8UK99F-1HIS-expression tagUNP Q8UK99F-1HIS-expression tagUNP Q8UK99F-1HIS-expression tagUNP Q8UK99F-1HIS-expression tagUNP Q8UK99F-1HIS-expression tagUNP Q8UK99F1MSEMETmodified residueUNP Q8UK99G-1HIS-<	Е	-4	HIS	_	expression tag	UNP Q8UK99
E-1HIS-expression tagUNP Q8UK99E0HIS-expression tagUNP Q8UK99E1MSEMETmodified residueUNP Q8UK99E15MSEMETmodified residueUNP Q8UK99E54MSEMETmodified residueUNP Q8UK99F-11MSE-expression tagUNP Q8UK99F-10GLY-expression tagUNP Q8UK99F-9SER-expression tagUNP Q8UK99F-7LYS-expression tagUNP Q8UK99F-6ILE-expression tagUNP Q8UK99F-6ILE-expression tagUNP Q8UK99F-3HIS-expression tagUNP Q8UK99F-3HIS-expression tagUNP Q8UK99F-1HIS-expression tagUNP Q8UK99F-1HIS-expression tagUNP Q8UK99F1MSEMETmodified residueUNP Q8UK99F1MSEMETmodified residueUNP Q8UK99F1MSE-expression tagUNP Q8UK99G-11MSE-expression tagUNP Q8UK99G-10GLY-expression tagUNP Q8UK99G-10GLY-expression tagUNP Q8UK99G-10GLY-	Е	-3	HIS	-	expression tag	UNP Q8UK99
E0HIS-expression tagUNP Q8UK99E1MSEMETmodified residueUNP Q8UK99E15MSEMETmodified residueUNP Q8UK99E54MSEMETmodified residueUNP Q8UK99F-11MSE-expression tagUNP Q8UK99F-10GLY-expression tagUNP Q8UK99F-9SER-expression tagUNP Q8UK99F-8ASP-expression tagUNP Q8UK99F-7LYS-expression tagUNP Q8UK99F-6ILE-expression tagUNP Q8UK99F-5HIS-expression tagUNP Q8UK99F-3HIS-expression tagUNP Q8UK99F-1HIS-expression tagUNP Q8UK99F-1HIS-expression tagUNP Q8UK99F-1HIS-expression tagUNP Q8UK99F1MSEMETmodified residueUNP Q8UK99F1MSEMETmodified residueUNP Q8UK99F10GLY-expression tagUNP Q8UK99G-11MSE-expression tagUNP Q8UK99G-10GLY-expression tagUNP Q8UK99G-10GLY-expression tagUNP Q8UK99G-10GLY	Е	-2	HIS	-	expression tag	UNP Q8UK99
E1MSEMETmodified residueUNP Q8UK99E15MSEMETmodified residueUNP Q8UK99E54MSEMETmodified residueUNP Q8UK99F-11MSE-expression tagUNP Q8UK99F-10GLY-expression tagUNP Q8UK99F-9SER-expression tagUNP Q8UK99F-8ASP-expression tagUNP Q8UK99F-7LYS-expression tagUNP Q8UK99F-6ILE-expression tagUNP Q8UK99F-5HIS-expression tagUNP Q8UK99F-4HIS-expression tagUNP Q8UK99F-3HIS-expression tagUNP Q8UK99F-1HIS-expression tagUNP Q8UK99F1MSEMETmodified residueUNP Q8UK99F1MSEMETmodified residueUNP Q8UK99F1MSEMETmodified residueUNP Q8UK99F1MSEMETmodified residueUNP Q8UK99G-11MSE-expression tagUNP Q8UK99G-10GLY-expression tagUNP Q8UK99G-9SER-expression tagUNP Q8UK99G-8ASP-expression tagUNP Q8UK99G-6ILE <td>Е</td> <td>-1</td> <td>HIS</td> <td>-</td> <td>expression tag</td> <td>UNP Q8UK99</td>	Е	-1	HIS	-	expression tag	UNP Q8UK99
E15MSEMETmodified residueUNP Q8UK99E54MSEMETmodified residueUNP Q8UK99F-11MSE-expression tagUNP Q8UK99F-10GLY-expression tagUNP Q8UK99F-9SER-expression tagUNP Q8UK99F-8ASP-expression tagUNP Q8UK99F-7LYS-expression tagUNP Q8UK99F-6ILE-expression tagUNP Q8UK99F-5HIS-expression tagUNP Q8UK99F-4HIS-expression tagUNP Q8UK99F-3HIS-expression tagUNP Q8UK99F-1HIS-expression tagUNP Q8UK99F1MSEMETmodified residueUNP Q8UK99F1MSEMETmodified residueUNP Q8UK99F1MSEMETmodified residueUNP Q8UK99F1MSEMETmodified residueUNP Q8UK99G-10GLY-expression tagUNP Q8UK99G-9SER-expression tagUNP Q8UK99G-8ASP-expression tagUNP Q8UK99G-6ILE-expression tagUNP Q8UK99G-6ILE-expression tagUNP Q8UK99	Е	0	HIS	-	expression tag	UNP Q8UK99
E54MSEMETmodified residueUNP Q8UK99F-11MSE-expression tagUNP Q8UK99F-10GLY-expression tagUNP Q8UK99F-9SER-expression tagUNP Q8UK99F-8ASP-expression tagUNP Q8UK99F-7LYS-expression tagUNP Q8UK99F-6ILE-expression tagUNP Q8UK99F-5HIS-expression tagUNP Q8UK99F-3HIS-expression tagUNP Q8UK99F-3HIS-expression tagUNP Q8UK99F-1HIS-expression tagUNP Q8UK99F-1HIS-expression tagUNP Q8UK99F54MSEMETmodified residueUNP Q8UK99F15MSEMETmodified residueUNP Q8UK99G-10GLY-expression tagUNP Q8UK99G-8ASP-expression tagUNP Q8UK99G-7LYS-expression tagUNP Q8UK99G-6ILE-expression tagUNP Q8UK99G-6ILE-expression tagUNP Q8UK99G-6ILE-expression tagUNP Q8UK99	E	1	MSE	MET	modified residue	UNP Q8UK99
$ \begin{array}{c c c c c c c c c c c c c c c c c c c $	Е	15	MSE	MET	modified residue	UNP Q8UK99
F-10GLY-expression tagUNP Q8UK99F-9SER-expression tagUNP Q8UK99F-8ASP-expression tagUNP Q8UK99F-7LYS-expression tagUNP Q8UK99F-6ILE-expression tagUNP Q8UK99F-5HIS-expression tagUNP Q8UK99F-4HIS-expression tagUNP Q8UK99F-3HIS-expression tagUNP Q8UK99F-1HIS-expression tagUNP Q8UK99F-1HIS-expression tagUNP Q8UK99F1MSEMETmodified residueUNP Q8UK99F1MSEMETmodified residueUNP Q8UK99F54MSEMETmodified residueUNP Q8UK99G-10GLY-expression tagUNP Q8UK99G-7LYS-expression tagUNP Q8UK99G-6ILE-expression tagUNP Q8UK99	Е	54	MSE	MET	modified residue	UNP Q8UK99
F-9SER-expression tagUNP Q8UK99F-8ASP-expression tagUNP Q8UK99F-7LYS-expression tagUNP Q8UK99F-6ILE-expression tagUNP Q8UK99F-5HIS-expression tagUNP Q8UK99F-4HIS-expression tagUNP Q8UK99F-3HIS-expression tagUNP Q8UK99F-3HIS-expression tagUNP Q8UK99F-1HIS-expression tagUNP Q8UK99F-1HIS-expression tagUNP Q8UK99F1MSEMETmodified residueUNP Q8UK99F15MSEMETmodified residueUNP Q8UK99G-10GLY-expression tagUNP Q8UK99G-8ASP-expression tagUNP Q8UK99G-7LYS-expression tagUNP Q8UK99G-6ILE-expression tagUNP Q8UK99G-6ILE-expression tagUNP Q8UK99G-6ILE-expression tagUNP Q8UK99	F	-11	MSE	-	expression tag	UNP Q8UK99
F-8ASP-expression tagUNP Q8UK99F-7LYS-expression tagUNP Q8UK99F-6ILE-expression tagUNP Q8UK99F-5HIS-expression tagUNP Q8UK99F-3HIS-expression tagUNP Q8UK99F-3HIS-expression tagUNP Q8UK99F-2HIS-expression tagUNP Q8UK99F-1HIS-expression tagUNP Q8UK99F0HIS-expression tagUNP Q8UK99F1MSEMETmodified residueUNP Q8UK99F15MSEMETmodified residueUNP Q8UK99G-11MSE-expression tagUNP Q8UK99G-10GLY-expression tagUNP Q8UK99G-7LYS-expression tagUNP Q8UK99G-6ILE-expression tagUNP Q8UK99G-6ILE-expression tagUNP Q8UK99G-8ASP-expression tagUNP Q8UK99G-7LYS-expression tagUNP Q8UK99G-6ILE-expression tagUNP Q8UK99	F	-10	GLY	-	expression tag	UNP Q8UK99
F-7LYS-expression tagUNP Q8UK99F-6ILE-expression tagUNP Q8UK99F-5HIS-expression tagUNP Q8UK99F-4HIS-expression tagUNP Q8UK99F-3HIS-expression tagUNP Q8UK99F-2HIS-expression tagUNP Q8UK99F-1HIS-expression tagUNP Q8UK99F0HIS-expression tagUNP Q8UK99F1MSEMETmodified residueUNP Q8UK99F15MSEMETmodified residueUNP Q8UK99G-11MSE-expression tagUNP Q8UK99G-10GLY-expression tagUNP Q8UK99G-8ASP-expression tagUNP Q8UK99G-6ILE-expression tagUNP Q8UK99G-6ILE-expression tagUNP Q8UK99G-6ILE-expression tagUNP Q8UK99	F	-9	SER	-	expression tag	UNP Q8UK99
F-6ILE-expression tagUNP Q8UK99F-5HIS-expression tagUNP Q8UK99F-4HIS-expression tagUNP Q8UK99F-3HIS-expression tagUNP Q8UK99F-2HIS-expression tagUNP Q8UK99F-1HIS-expression tagUNP Q8UK99F0HIS-expression tagUNP Q8UK99F1MSEMETmodified residueUNP Q8UK99F15MSEMETmodified residueUNP Q8UK99F54MSEMETmodified residueUNP Q8UK99G-10GLY-expression tagUNP Q8UK99G-8ASP-expression tagUNP Q8UK99G-6ILE-expression tagUNP Q8UK99G-6ILE-expression tagUNP Q8UK99	F	-8	ASP	-	expression tag	UNP Q8UK99
F-5HIS-expression tagUNP Q8UK99F-4HIS-expression tagUNP Q8UK99F-3HIS-expression tagUNP Q8UK99F-3HIS-expression tagUNP Q8UK99F-2HIS-expression tagUNP Q8UK99F-1HIS-expression tagUNP Q8UK99F0HIS-expression tagUNP Q8UK99F1MSEMETmodified residueUNP Q8UK99F15MSEMETmodified residueUNP Q8UK99G-11MSE-expression tagUNP Q8UK99G-11MSE-expression tagUNP Q8UK99G-11MSE-expression tagUNP Q8UK99G-10GLY-expression tagUNP Q8UK99G-8ASP-expression tagUNP Q8UK99G-7LYS-expression tagUNP Q8UK99G-6ILE-expression tagUNP Q8UK99G-6ILE-expression tagUNP Q8UK99	F	-7	LYS	-	expression tag	UNP Q8UK99
F-4HIS-expression tagUNP Q8UK99F-3HIS-expression tagUNP Q8UK99F-2HIS-expression tagUNP Q8UK99F-1HIS-expression tagUNP Q8UK99F0HIS-expression tagUNP Q8UK99F1MSEMETmodified residueUNP Q8UK99F15MSEMETmodified residueUNP Q8UK99F54MSEMETmodified residueUNP Q8UK99G-11MSE-expression tagUNP Q8UK99G-10GLY-expression tagUNP Q8UK99G-9SER-expression tagUNP Q8UK99G-7LYS-expression tagUNP Q8UK99G-6ILE-expression tagUNP Q8UK99G-6ILE-expression tagUNP Q8UK99	F	-6	ILE	-	expression tag	UNP Q8UK99
F-3HIS-expression tagUNP Q8UK99F-2HIS-expression tagUNP Q8UK99F-1HIS-expression tagUNP Q8UK99F0HIS-expression tagUNP Q8UK99F1MSEMETmodified residueUNP Q8UK99F15MSEMETmodified residueUNP Q8UK99F54MSEMETmodified residueUNP Q8UK99G-11MSE-expression tagUNP Q8UK99G-10GLY-expression tagUNP Q8UK99G-8ASP-expression tagUNP Q8UK99G-7LYS-expression tagUNP Q8UK99G-6ILE-expression tagUNP Q8UK99G-6ILE-expression tagUNP Q8UK99	F	-5	HIS	_	expression tag	UNP Q8UK99
F-2HIS-expression tagUNP Q8UK99F-1HIS-expression tagUNP Q8UK99F0HIS-expression tagUNP Q8UK99F1MSEMETmodified residueUNP Q8UK99F15MSEMETmodified residueUNP Q8UK99F54MSEMETmodified residueUNP Q8UK99G-11MSE-expression tagUNP Q8UK99G-10GLY-expression tagUNP Q8UK99G-9SER-expression tagUNP Q8UK99G-7LYS-expression tagUNP Q8UK99G-6ILE-expression tagUNP Q8UK99G-6ILE-expression tagUNP Q8UK99	F	-4	HIS	_	expression tag	UNP Q8UK99
F-1HIS-expression tagUNP Q8UK99F0HIS-expression tagUNP Q8UK99F1MSEMETmodified residueUNP Q8UK99F15MSEMETmodified residueUNP Q8UK99F54MSEMETmodified residueUNP Q8UK99G-11MSE-expression tagUNP Q8UK99G-10GLY-expression tagUNP Q8UK99G-9SER-expression tagUNP Q8UK99G-7LYS-expression tagUNP Q8UK99G-6ILE-expression tagUNP Q8UK99	F	-3	HIS	_	expression tag	UNP Q8UK99
F0HIS-expression tagUNP Q8UK99F1MSEMETmodified residueUNP Q8UK99F15MSEMETmodified residueUNP Q8UK99F54MSEMETmodified residueUNP Q8UK99G-11MSE-expression tagUNP Q8UK99G-10GLY-expression tagUNP Q8UK99G-9SER-expression tagUNP Q8UK99G-8ASP-expression tagUNP Q8UK99G-7LYS-expression tagUNP Q8UK99G-6ILE-expression tagUNP Q8UK99	F	-2	HIS	_	expression tag	UNP Q8UK99
F1MSEMETmodified residueUNP Q8UK99F15MSEMETmodified residueUNP Q8UK99F54MSEMETmodified residueUNP Q8UK99G-11MSE-expression tagUNP Q8UK99G-10GLY-expression tagUNP Q8UK99G-9SER-expression tagUNP Q8UK99G-9SER-expression tagUNP Q8UK99G-7LYS-expression tagUNP Q8UK99G-6ILE-expression tagUNP Q8UK99	F	-1	HIS	-	expression tag	UNP Q8UK99
F15MSEMETmodified residueUNP Q8UK99F54MSEMETmodified residueUNP Q8UK99G-11MSE-expression tagUNP Q8UK99G-10GLY-expression tagUNP Q8UK99G-9SER-expression tagUNP Q8UK99G-8ASP-expression tagUNP Q8UK99G-7LYS-expression tagUNP Q8UK99G-6ILE-expression tagUNP Q8UK99	F	0	HIS	-	expression tag	UNP Q8UK99
F54MSEMETmodified residueUNP Q8UK99G-11MSE-expression tagUNP Q8UK99G-10GLY-expression tagUNP Q8UK99G-9SER-expression tagUNP Q8UK99G-8ASP-expression tagUNP Q8UK99G-7LYS-expression tagUNP Q8UK99G-6ILE-expression tagUNP Q8UK99	F	1	MSE	MET	modified residue	UNP Q8UK99
G-11MSE-expression tagUNP Q8UK99G-10GLY-expression tagUNP Q8UK99G-9SER-expression tagUNP Q8UK99G-8ASP-expression tagUNP Q8UK99G-7LYS-expression tagUNP Q8UK99G-6ILE-expression tagUNP Q8UK99	F	15	MSE	MET	modified residue	UNP Q8UK99
G-10GLY-expression tagUNP Q8UK99G-9SER-expression tagUNP Q8UK99G-8ASP-expression tagUNP Q8UK99G-7LYS-expression tagUNP Q8UK99G-6ILE-expression tagUNP Q8UK99	F	54	MSE	MET	modified residue	UNP Q8UK99
G-9SER-expression tagUNP Q8UK99G-8ASP-expression tagUNP Q8UK99G-7LYS-expression tagUNP Q8UK99G-6ILE-expression tagUNP Q8UK99	G	-11	MSE	-	expression tag	UNP Q8UK99
G-8ASP-expression tagUNP Q8UK99G-7LYS-expression tagUNP Q8UK99G-6ILE-expression tagUNP Q8UK99	G	-10	GLY	-	expression tag	UNP Q8UK99
G-7LYS-expression tagUNP Q8UK99G-6ILE-expression tagUNP Q8UK99	G	-9	SER	-	expression tag	UNP Q8UK99
G -6 ILE - expression tag UNP Q8UK99	G	-8	ASP	-	expression tag	UNP Q8UK99
	G	-7	LYS	-	expression tag	UNP Q8UK99
	G	-6	ILE	-	expression tag	UNP Q8UK99
G -5 HIS - expression tag UNP Q8UK99	G	-5	HIS	-	expression tag	UNP Q8UK99



Chain	Residue	Modelled	Actual	Comment	Reference
G	-4	HIS	-	expression tag	UNP Q8UK99
G	-3	HIS	-	expression tag	UNP Q8UK99
G	-2	HIS	-	expression tag	UNP Q8UK99
G	-1	HIS	-	expression tag	UNP Q8UK99
G	0	HIS	-	expression tag	UNP Q8UK99
G	1	MSE	MET	modified residue	UNP Q8UK99
G	15	MSE	MET	modified residue	UNP Q8UK99
G	54	MSE	MET	modified residue	UNP Q8UK99
Н	-11	MSE	-	expression tag	UNP Q8UK99
Н	-10	GLY	-	expression tag	UNP Q8UK99
Н	-9	SER	-	expression tag	UNP Q8UK99
Н	-8	ASP	-	expression tag	UNP Q8UK99
Н	-7	LYS	-	expression tag	UNP Q8UK99
Н	-6	ILE	-	expression tag	UNP Q8UK99
Н	-5	HIS	-	expression tag	UNP Q8UK99
Н	-4	HIS	-	expression tag	UNP Q8UK99
Н	-3	HIS	-	expression tag	UNP Q8UK99
Н	-2	HIS	-	expression tag	UNP Q8UK99
Н	-1	HIS	-	expression tag	UNP Q8UK99
Н	0	HIS	-	expression tag	UNP Q8UK99
Н	1	MSE	MET	modified residue	UNP Q8UK99
Н	15	MSE	MET	modified residue	UNP Q8UK99
Н	54	MSE	MET	modified residue	UNP Q8UK99

• Molecule 2 is PHOSPHATE ION (three-letter code: PO4) (formula: O<sub>4</sub>P).





Mol	Chain	Residues	Atoms			ZeroOcc	AltConf
2	G	1	Total 5	0 4	Р 1	0	0

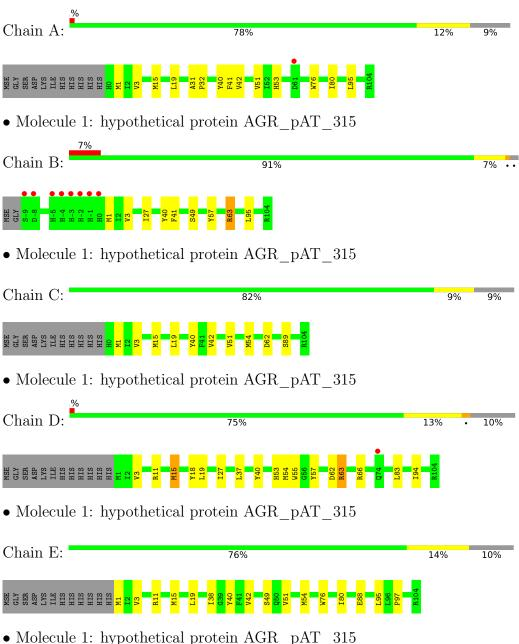
• Molecule 3 is water.

Mol	Chain	Residues	Atoms	ZeroOcc	AltConf
3	А	51	Total O 51 51	0	0
3	В	62	Total         O           62         62	0	0
3	С	69	Total         O           69         69	0	0
3	D	63	Total         O           63         63	0	0
3	Е	58	Total         O           58         58	0	0
3	F	59	Total O 59 59	0	0
3	G	48	Total         O           48         48	0	0
3	Н	70	TotalO7070	0	0



# 3 Residue-property plots (i)

These plots are drawn for all protein, RNA, DNA and oligosaccharide chains in the entry. The first graphic for a chain summarises the proportions of the various outlier classes displayed in the second graphic. The second graphic shows the sequence view annotated by issues in geometry and electron density. Residues are color-coded according to the number of geometric quality criteria for which they contain at least one outlier: green = 0, yellow = 1, orange = 2 and red = 3 or more. A red dot above a residue indicates a poor fit to the electron density (RSRZ > 2). Stretches of 2 or more consecutive residues without any outlier are shown as a green connector. Residues present in the sample, but not in the model, are shown in grey.



• Molecule 1: hypothetical protein AGR\_pAT\_315



Chain F:	78%	11% • 9%
MSE GLY SER ASP ASP ASP ASP HTS HTS HTS HTS HTS HTS HTS TT TT TT TT TT TT TT TT TT TT TT TT T	R11 R11 119 115 831 831 831 832 888 888 888 888 888 888 888 888 888	
• Molecule 1: hypot	thetical protein AGR_pAT_315	
Chain G:	79%	10% • 9%
MSE GLY SER ASP ASP ASP ASP HIS HIS HIS HIS HIS HIS TI N TI	NI15 NI15 N15 N15 N15 N42 N42 S49 S49 S49 S49 S49 S49 S49 S49 S49 S49	
• Molecule 1: hypot	the tical protein AGR_pAT_315 $$	
Chain H:	78%	11% • 9%
MSE GLY ASP ASP ASP ASP HIS HIS HIS HIS HIS HIS MI MI AD A C MI A A A A A A A A A A A A A A A A A A	M15 1119 1119 1119 1119 1119 1119 1119 1	



## 4 Data and refinement statistics (i)

Property	Value	Source
Space group	P 21 21 21	Depositor
Cell constants	68.03Å 110.92Å 129.93Å	Depositor
a, b, c, $\alpha$ , $\beta$ , $\gamma$	$90.00^{\circ}$ $90.00^{\circ}$ $90.00^{\circ}$	Depositor
Resolution (Å)	29.08 - 2.40	Depositor
Resolution (A)	29.08 - 2.40	EDS
% Data completeness	97.5 (29.08-2.40)	Depositor
(in resolution range)	97.6 (29.08-2.40)	EDS
R <sub>merge</sub>	(Not available)	Depositor
R <sub>sym</sub>	0.15	Depositor
$< I/\sigma(I) > 1$	$3.00 (at 2.39 \text{\AA})$	Xtriage
Refinement program	REFMAC 5.2.0005	Depositor
D D.	0.186 , $0.244$	Depositor
$R, R_{free}$	0.197 , $0.253$	DCC
$R_{free}$ test set	1913 reflections $(5.00\%)$	wwPDB-VP
Wilson B-factor $(Å^2)$	19.5	Xtriage
Anisotropy	0.392	Xtriage
Bulk solvent $k_{sol}(e/Å^3), B_{sol}(Å^2)$	0.30 , $32.4$	EDS
L-test for twinning <sup>2</sup>	$ \langle L  \rangle = 0.47, \langle L^2 \rangle = 0.30$	Xtriage
Estimated twinning fraction	No twinning to report.	Xtriage
$F_o, F_c$ correlation	0.92	EDS
Total number of atoms	7283	wwPDB-VP
Average B, all atoms $(Å^2)$	21.0	wwPDB-VP

Xtriage's analysis on translational NCS is as follows: The largest off-origin peak in the Patterson function is 8.48% of the height of the origin peak. No significant pseudotranslation is detected.

<sup>&</sup>lt;sup>2</sup>Theoretical values of  $\langle |L| \rangle$ ,  $\langle L^2 \rangle$  for acentric reflections are 0.5, 0.333 respectively for untwinned datasets, and 0.375, 0.2 for perfectly twinned datasets.



<sup>&</sup>lt;sup>1</sup>Intensities estimated from amplitudes.

# 5 Model quality (i)

## 5.1 Standard geometry (i)

Bond lengths and bond angles in the following residue types are not validated in this section: PO4

The Z score for a bond length (or angle) is the number of standard deviations the observed value is removed from the expected value. A bond length (or angle) with |Z| > 5 is considered an outlier worth inspection. RMSZ is the root-mean-square of all Z scores of the bond lengths (or angles).

Mol	Chain	Boi	Bond lengths		nd angles
MOI	Unam	RMSZ	# Z  > 5	RMSZ	# Z  > 5
1	А	0.60	0/852	0.66	0/1145
1	В	0.54	0/942	0.68	1/1266~(0.1%)
1	С	0.61	0/854	0.70	0/1148
1	D	0.60	1/844~(0.1%)	0.71	1/1137~(0.1%)
1	Е	0.58	0/853	0.69	0/1146
1	F	0.63	0/856	0.77	1/1149~(0.1%)
1	G	0.56	0/866	0.65	0/1163
1	Н	0.57	1/843~(0.1%)	0.72	2/1134~(0.2%)
All	All	0.59	2/6910~(0.0%)	0.70	5/9288~(0.1%)

All (2) bond length outliers are listed below:

Mol	Chain	Res	Type	Atoms	Z	Observed(Å)	Ideal(Å)
1	D	15	MSE	SE-CE	-5.95	1.60	1.95
1	Н	15	MSE	SE-CE	-5.61	1.62	1.95

All (5) bond angle outliers are listed below:

Mol	Chain	Res	Type	Atoms	Ζ	$Observed(^{o})$	$Ideal(^{o})$
1	D	63	ARG	NE-CZ-NH1	6.57	123.58	120.30
1	F	63	ARG	NE-CZ-NH1	5.55	123.07	120.30
1	В	63	ARG	NE-CZ-NH1	5.37	122.98	120.30
1	Н	63	ARG	NE-CZ-NH1	5.34	122.97	120.30
1	Н	66	ARG	NE-CZ-NH1	5.17	122.88	120.30

There are no chirality outliers.

There are no planarity outliers.



#### 5.2 Too-close contacts (i)

In the following table, the Non-H and H(model) columns list the number of non-hydrogen atoms and hydrogen atoms in the chain respectively. The H(added) column lists the number of hydrogen atoms added and optimized by MolProbity. The Clashes column lists the number of clashes within the asymmetric unit, whereas Symm-Clashes lists symmetry-related clashes.

Mol	Chain	Non-H	H(model)	H(added)	Clashes	Symm-Clashes
1	А	839	0	846	14	0
1	В	924	0	918	5	0
1	С	841	0	846	14	0
1	D	830	0	842	15	0
1	Е	839	0	858	17	0
1	F	843	0	858	12	0
1	G	852	0	862	14	0
1	Н	830	0	834	13	0
2	G	5	0	0	0	0
3	А	51	0	0	0	0
3	В	62	0	0	0	0
3	С	69	0	0	1	0
3	D	63	0	0	1	0
3	Ε	58	0	0	0	0
3	F	59	0	0	1	0
3	G	48	0	0	0	0
3	Н	70	0	0	1	0
All	All	7283	0	6864	98	0

The all-atom clashscore is defined as the number of clashes found per 1000 atoms (including hydrogen atoms). The all-atom clashscore for this structure is 7.

All (98) close contacts within the same asymmetric unit are listed below, sorted by their clash magnitude.

Atom-1	Atom-2	Interatomic distance (Å)	Clash overlap (Å)
1:E:11:ARG:HG3	1:E:88:GLU:HG2	1.64	0.80
1:H:15:MSE:HE3	1:H:19:LEU:HG	1.66	0.78
1:A:15:MSE:HE1	1:A:51:VAL:CG1	2.15	0.77
1:G:15:MSE:HE3	1:G:19:LEU:HG	1.70	0.73
1:D:3:VAL:HG11	1:D:54:MSE:HE3	1.72	0.70
1:G:15:MSE:HE3	1:G:19:LEU:CG	2.22	0.69
1:F:15:MSE:HE1	1:F:51:VAL:CG1	2.21	0.69
1:A:15:MSE:HE3	1:A:19:LEU:HD11	1.73	0.69
1:H:15:MSE:HE3	1:H:19:LEU:CG	2.24	0.68
1:E:15:MSE:HE3	1:E:19:LEU:HG	1.77	0.67



Continued from pr	evious page	Interatomic	Clash
Atom-1	Atom-2	distance (Å)	overlap (Å)
1:C:3:VAL:HG11	1:C:54:MSE:HE3	1.77	0.67
1:F:15:MSE:HE3	1:F:19:LEU:HG	1.77	0.67
1:C:62:ASP:OD2	3:C:168:HOH:O	2.13	0.66
1:C:15:MSE:HE1	1:C:51:VAL:CG1	2.15	0.66
1:E:15:MSE:HE3	1:E:19:LEU:CG	2.20	0.65
1:F:11:ARG:HG2	1:F:88:GLU:HG2	1.78	0.64
1:F:1:MSE:HE3	1:F:3:VAL:CG2	2.30	0.61
1:F:15:MSE:HE3	1:F:19:LEU:CG	2.30	0.61
1:E:1:MSE:HE3	1:E:3:VAL:HG23	1.82	0.61
1:E:15:MSE:HE1	1:E:51:VAL:CG2	2.31	0.61
1:G:38:ILE:HG21	1:G:54:MSE:HE2	1.83	0.61
1:G:15:MSE:HE1	1:G:54:M5E:HE2 1:G:51:VAL:HG22	1.83	0.60
1:E:1:MSE:HE3	1:E:3:VAL:CG2	2.31	0.60
1:A:15:MSE:HE3	1:A:19:LEU:CD1	2.31	0.59
1:C:15:MSE:HE3	1:C:19:LEU:CD1	2.32	0.59
1:F:1:MSE:HE3	1:F:3:VAL:HG23	2.33	0.59
1:G:1:MSE:HE3	1:F:3:VAL:HG23	1.84	0.59
1:C:15:MSE:HE1	1:C:51:VAL:HG12	1.84	0.58
1:D:11:ARG:HB2	3:D:131:HOH:O	2.02	0.58
1:D:11:ARG:HB2 1:D:15:MSE:CE	1:D:19:LEU:HG		
1:H:38:ILE:HG21	1:H:54:MSE:HE2	$\frac{2.35}{1.85}$	0.57
1:E:11:ARG:CG	1:E:88:GLU:HG2	2.32	0.57
1:E:1:MSE:HE2	1:E:97:PRO:HG2		
		1.88	0.56
1:A:15:MSE:HE3 1:F:15:MSE:HE1	1:A:19:LEU:CG 1:F:51:VAL:HG12	2.37	0.55
1:D:15:MSE:HE3	1:F:51:VAL:HG12 1:D:19:LEU:HG	<u>1.91</u> 1.92	0.52
1:B:1:MSE:HE3	1:B:3:VAL:HG23	$\frac{1.92}{1.91}$	0.52
1:C:15:MSE:HE3	1:C:19:LEU:HG		0.51
1:D:53:HIS:HD2	1:D:55:TRP:HE1	1.58	0.51
1:C:15:MSE:HE3	1:C:19:LEU:HD11	1.92	0.50
1:C:15:MSE:CE	1:C:42:VAL:HG22	2.42	0.50
1:C:54:MSE:SE	1:D:54:MSE:SE	3.29	0.50
1:H:15:MSE:CE	1:H:19:LEU:HD21	2.41	0.50
1:F:15:MSE:HE2	1:F:42:VAL:HG22	1.94	0.49
1:C:1:MSE:HE3	1:C:3:VAL:CG2	2.42	0.49
1:G:3:VAL:HG11	1:G:54:MSE:HE3	1.94	0.49
1:C:1:MSE:HE3	1:C:3:VAL:HG23	1.94	0.48
1:A:1:MSE:HE3	1:A:3:VAL:HG23	1.95	0.48
1:E:15:MSE:HE1	1:E:51:VAL:HG22	1.95	0.48
1:F:31:ALA:HB3	1:F:32:PRO:HD3	1.97	0.47
1:G:15:MSE:CE	1:G:19:LEU:HD21	2.45	0.47



Continued from pr	evious page	Interatomic	Clash
Atom-1	Atom-2	distance (Å)	overlap (Å)
1:G:15:MSE:HE2	1:G:42:VAL:CG2	2.45	0.47
1:F:15:MSE:HE2	1:G:42:VAL:CG2 1:F:42:VAL:CG2	$\frac{2.43}{2.44}$	0.47
1:G:1:MSE:HE3	1:G:3:VAL:CG2	2.44	0.40
1:A:15:MSE:HE3	1:A:19:LEU:HG	1.97	0.40
1:E:38:ILE:CG2	1:E:54:MSE:HE2	2.45	0.40
1:C:15:MSE:HE3	1:C:19:LEU:CD1	$\frac{2.43}{2.45}$	0.40
1:D:15:MSE:HE2	1:D:19:LEU:CD1	$\frac{2.43}{2.45}$	0.40
1:A:15:MSE:CE	1:A:42:VAL:HG22	$\frac{2.43}{2.46}$	0.45
1:F:78:ALA:O	3:F:126:HOH:O	2.40	
			0.45
1:H:15:MSE:CE	1:H:19:LEU:HD11	2.46	0.45
1:E:15:MSE:HE2	1:E:42:VAL:HG22	1.98	0.45
1:G:15:MSE:HE1	1:G:51:VAL:CG2	2.47	0.45
1:A:31:ALA:HB3	1:A:32:PRO:HD3	1.98	0.45
1:E:15:MSE:HE3	1:E:19:LEU:CD1	2.47	0.44
1:E:38:ILE:HG21	1:E:54:MSE:HE2	1.99	0.44
1:B:27:ILE:HD12	1:B:27:ILE:HA	1.92	0.44
1:G:11:ARG:NE	1:G:88:GLU:OE1	2.51	0.44
1:D:15:MSE:HE2	1:D:19:LEU:HD11	2.01	0.43
1:B:57:TYR:CE2	1:B:63:ARG:HG3	2.53	0.43
1:E:15:MSE:HE2	1:E:42:VAL:CG2	2.48	0.43
1:H:1:MSE:HE3	1:H:3:VAL:CG2	2.48	0.42
1:A:15:MSE:HE1	1:A:51:VAL:HG13	1.98	0.42
1:D:62:ASP:OD2	1:D:66:ARG:HD2	2.19	0.42
1:H:53:HIS:CD2	1:H:55:TRP:HE1	2.38	0.42
1:A:41:PHE:HB3	1:B:95:LEU:HB3	2.00	0.42
1:D:94:ILE:HG12	1:G:45:ILE:HG21	2.01	0.42
1:E:15:MSE:HE3	1:E:19:LEU:HD11	2.00	0.42
1:D:57:TYR:CZ	1:D:63:ARG:HG3	2.55	0.42
1:H:15:MSE:HE3	1:H:19:LEU:CD1	2.49	0.42
1:E:95:LEU:HB3	1:F:41:PHE:HB3	2.01	0.41
1:C:15:MSE:HE2	1:C:42:VAL:HG22	2.02	0.41
1:D:15:MSE:HE2	1:D:19:LEU:HD21	2.02	0.41
1:D:27:ILE:HD11	1:D:37:LEU:HD22	2.02	0.41
1:D:53:HIS:CD2	1:D:55:TRP:HE1	2.37	0.41
1:A:15:MSE:HE2	1:A:42:VAL:CG2	2.50	0.41
1:A:95:LEU:HB3	1:B:41:PHE:HB3	2.03	0.41
1:H:1:MSE:HE3	1:H:3:VAL:HG23	2.01	0.41
1:C:15:MSE:HE2	1:C:42:VAL:CG2	2.50	0.41
1:G:15:MSE:HE3	1:G:19:LEU:CD2	2.51	0.41
1:H:75:ARG:HD2	3:H:127:HOH:O	2.20	0.41
1:A:76:TRP:CZ2	1:A:80:ILE:HD13	2.55	0.41



Atom-1	Atom-2	Interatomic distance (Å)	Clash overlap (Å)
1:G:41:PHE:HB3	1:H:95:LEU:HB3	2.02	0.41
1:D:18:TYR:CD2	1:D:83:LEU:HD11	2.56	0.40
1:A:15:MSE:HE2	1:A:42:VAL:HG22	2.03	0.40
1:E:76:TRP:CZ2	1:E:80:ILE:HD13	2.57	0.40
1:H:15:MSE:HE1	1:H:51:VAL:CG1	2.51	0.40
1:H:15:MSE:HE1	1:H:19:LEU:HD21	2.03	0.40

There are no symmetry-related clashes.

#### 5.3 Torsion angles (i)

#### 5.3.1 Protein backbone (i)

In the following table, the Percentiles column shows the percent Ramachandran outliers of the chain as a percentile score with respect to all X-ray entries followed by that with respect to entries of similar resolution.

The Analysed column shows the number of residues for which the backbone conformation was analysed, and the total number of residues.

Mol	Chain	Analysed	Favoured	Allowed	Outliers	Percentiles
1	А	103/116~(89%)	101 (98%)	2(2%)	0	100 100
1	В	112/116~(97%)	110 (98%)	2(2%)	0	100 100
1	С	103/116~(89%)	101 (98%)	2(2%)	0	100 100
1	D	102/116~(88%)	100 (98%)	2(2%)	0	100 100
1	Ε	102/116~(88%)	99~(97%)	3~(3%)	0	100 100
1	F	103/116~(89%)	$100 \ (97\%)$	2(2%)	1 (1%)	15 23
1	G	103/116~(89%)	101 (98%)	2(2%)	0	100 100
1	Н	103/116~(89%)	101 (98%)	2(2%)	0	100 100
All	All	831/928~(90%)	813 (98%)	17 (2%)	1 (0%)	51 68

All (1) Ramachandran outliers are listed below:

Mol	Chain	Res	Type
1	F	1	MSE



#### 5.3.2 Protein sidechains (i)

In the following table, the Percentiles column shows the percent sidechain outliers of the chain as a percentile score with respect to all X-ray entries followed by that with respect to entries of similar resolution.

The Analysed column shows the number of residues for which the side chain conformation was analysed, and the total number of residues.

Mol	Chain	Analysed	Rotameric Outliers		Percentiles		
1	А	86/97~(89%)	84~(98%)	2(2%)	50 70		
1	В	96/97~(99%)	94 (98%)	2(2%)	53 72		
1	С	86/97~(89%)	84 (98%)	2(2%)	50 70		
1	D	85/97~(88%)	84 (99%)	1 (1%)	71 85		
1	Ε	87/97~(90%)	85~(98%)	2(2%)	50 70		
1	F	87/97~(90%)	86 (99%)	1 (1%)	73 87		
1	G	89/97~(92%)	87~(98%)	2(2%)	52 71		
1	Н	84/97~(87%)	83~(99%)	1 (1%)	71 85		
All	All	700/776~(90%)	687~(98%)	13~(2%)	57 75		

All (13) residues with a non-rotameric sidechain are listed below:

Mol	Chain	Res	Type
1	А	40	TYR
1	А	53	HIS
1	В	40	TYR
1	В	49	SER
1	С	40	TYR
1	С	89	SER
1	D	40	TYR
1	Е	40	TYR
1	Е	49	SER
1	F	40	TYR
1	G	49	SER
1	G	88	GLU
1	Н	40	TYR

Sometimes side chains can be flipped to improve hydrogen bonding and reduce clashes. All (2) such side chains are listed below:

Mol	Chain	Res	Type
1	D	53	HIS
	a	7	



Continued from previous page...

Mol	Chain	Res	Type
1	Н	53	HIS

#### 5.3.3 RNA (i)

There are no RNA molecules in this entry.

#### 5.4 Non-standard residues in protein, DNA, RNA chains (i)

There are no non-standard protein/DNA/RNA residues in this entry.

#### 5.5 Carbohydrates (i)

There are no monosaccharides in this entry.

#### 5.6 Ligand geometry (i)

1 ligand is modelled in this entry.

In the following table, the Counts columns list the number of bonds (or angles) for which Mogul statistics could be retrieved, the number of bonds (or angles) that are observed in the model and the number of bonds (or angles) that are defined in the Chemical Component Dictionary. The Link column lists molecule types, if any, to which the group is linked. The Z score for a bond length (or angle) is the number of standard deviations the observed value is removed from the expected value. A bond length (or angle) with |Z| > 2 is considered an outlier worth inspection. RMSZ is the root-mean-square of all Z scores of the bond lengths (or angles).

Mol Type	Chain	Res Link	Bond lengths			Bond angles				
	туре	Unam			Counts	RMSZ	# Z >2	Counts	RMSZ	# Z >2
2	PO4	G	105	-	4,4,4	0.65	0	$6,\!6,\!6$	0.61	0

There are no bond length outliers.

There are no bond angle outliers.

There are no chirality outliers.

There are no torsion outliers.

There are no ring outliers.

No monomer is involved in short contacts.



## 5.7 Other polymers (i)

There are no such residues in this entry.

## 5.8 Polymer linkage issues (i)

There are no chain breaks in this entry.



## 6 Fit of model and data (i)

### 6.1 Protein, DNA and RNA chains (i)

In the following table, the column labelled '#RSRZ> 2' contains the number (and percentage) of RSRZ outliers, followed by percent RSRZ outliers for the chain as percentile scores relative to all X-ray entries and entries of similar resolution. The OWAB column contains the minimum, median,  $95^{th}$  percentile and maximum values of the occupancy-weighted average B-factor per residue. The column labelled 'Q< 0.9' lists the number of (and percentage) of residues with an average occupancy less than 0.9.

Mol	Chain	Analysed	$\langle RSRZ \rangle$	#RSRZ>2	$OWAB(A^2)$	$\mathbf{Q}{<}0.9$
1	А	102/116~(87%)	-0.07	1 (0%) 82 80	14, 20, 26, 36	0
1	В	111/116~(95%)	0.11	8 (7%) 15 14	15, 20, 38, 45	0
1	С	102/116~(87%)	-0.33	0 100 100	15, 20, 26, 38	0
1	D	101/116~(87%)	-0.34	1 (0%) 82 80	15, 20, 25, 33	0
1	Ε	101/116~(87%)	-0.14	0 100 100	15, 20, 26, 30	0
1	F	102/116~(87%)	-0.21	0 100 100	16, 20, 25, 38	0
1	G	102/116~(87%)	-0.05	2 (1%) 65 63	15, 20, 26, 44	0
1	Н	102/116~(87%)	-0.32	0 100 100	14, 20, 25, 38	0
All	All	823/928~(88%)	-0.17	12 (1%) 73 72	14, 20, 28, 45	0

All (12) RSRZ outliers are listed below:

Mol	Chain	Res	Type	RSRZ
1	В	-3	HIS	5.0
1	В	-4	HIS	4.0
1	G	0	HIS	3.8
1	G	61	ASP	3.3
1	В	-8	ASP	3.3
1	В	-1	HIS	2.9
1	В	-5	HIS	2.6
1	А	61	ASP	2.5
1	В	-2	HIS	2.4
1	В	0	HIS	2.3
1	D	74	GLN	2.1
1	В	-9	SER	2.0



#### 6.2 Non-standard residues in protein, DNA, RNA chains (i)

There are no non-standard protein/DNA/RNA residues in this entry.

#### 6.3 Carbohydrates (i)

There are no monosaccharides in this entry.

#### 6.4 Ligands (i)

In the following table, the Atoms column lists the number of modelled atoms in the group and the number defined in the chemical component dictionary. The B-factors column lists the minimum, median,  $95^{th}$  percentile and maximum values of B factors of atoms in the group. The column labelled 'Q< 0.9' lists the number of atoms with occupancy less than 0.9.

Mol	Type	Chain	Res	Atoms	RSCC	RSR	${f B} ext{-factors}({ m \AA}^2)$	Q < 0.9
2	PO4	G	105	5/5	0.78	0.36	44,46,48,61	0

### 6.5 Other polymers (i)

There are no such residues in this entry.

