

wwPDB X-ray Structure Validation Summary Report (i)

Nov 20, 2023 – 12:17 AM JST

PDB ID	:	7C8E
Title	:	Crystal Structure of 14-3-3 epsilon with 9J10 peptide
Authors	:	Mathivanan, S.; Sudhakar, S.; Bairy, S.; Kamariah, N.; Venkitaraman, A.
Deposited on		
Resolution	:	3.16 Å(reported)

This is a wwPDB X-ray Structure Validation Summary Report for a publicly released PDB entry.

We welcome your comments at validation@mail.wwpdb.org A user guide is available at https://www.wwpdb.org/validation/2017/XrayValidationReportHelp with specific help available everywhere you see the (i) symbol.

The types of validation reports are described at http://www.wwpdb.org/validation/2017/FAQs#types.

The following versions of software and data (see references (1)) were used in the production of this report:

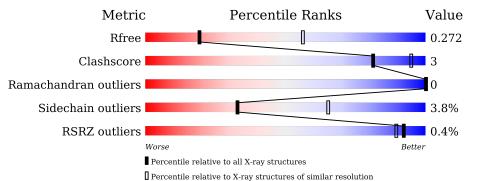
Xtriage (Phenix) EDS buster-report Percentile statistics Refmac CCP4 Ideal geometry (proteins)	:::::::::::::::::::::::::::::::::::::::	20191225.v01 (using entries in the PDB archive December 25th 2019) 5.8.0158 7.0.044 (Gargrove) Engh & Huber (2001)
Ideal geometry (DNA, RNA) Validation Pipeline (wwPDB-VP)		Parkinson et al. (1996) 2.36

1 Overall quality at a glance (i)

The following experimental techniques were used to determine the structure: $X\text{-}RAY \, DIFFRACTION$

The reported resolution of this entry is 3.16 Å.

Percentile scores (ranging between 0-100) for global validation metrics of the entry are shown in the following graphic. The table shows the number of entries on which the scores are based.



Metric	$\begin{array}{c} \textbf{Whole archive} \\ (\#\textbf{Entries}) \end{array}$	${f Similar\ resolution}\ (\#{ m Entries,\ resolution\ range}({ m \AA}))$
R _{free}	130704	1665 (3.20-3.12)
Clashscore	141614	1804 (3.20-3.12)
Ramachandran outliers	138981	1770 (3.20-3.12)
Sidechain outliers	138945	1769 (3.20-3.12)
RSRZ outliers	127900	1616 (3.20-3.12)

The table below summarises the geometric issues observed across the polymeric chains and their fit to the electron density. The red, orange, yellow and green segments of the lower bar indicate the fraction of residues that contain outliers for >=3, 2, 1 and 0 types of geometric quality criteria respectively. A grey segment represents the fraction of residues that are not modelled. The numeric value for each fraction is indicated below the corresponding segment, with a dot representing fractions <=5% The upper red bar (where present) indicates the fraction of residues that have poor fit to the electron density. The numeric value is given above the bar.

Mol	Chain	Length		Quality of chair	1
1	А	266		81%	6% 14%
1	В	266		77%	9% 14%
2	С	12	42%	8%	50%
2	D	12	50%	8%	42%



2 Entry composition (i)

There are 4 unique types of molecules in this entry. The entry contains 3735 atoms, of which 0 are hydrogens and 0 are deuteriums.

In the tables below, the ZeroOcc column contains the number of atoms modelled with zero occupancy, the AltConf column contains the number of residues with at least one atom in alternate conformation and the Trace column contains the number of residues modelled with at most 2 atoms.

• Molecule 1 is a protein called 14-3-3 protein epsilon.

Mol	Chain	Residues	Atoms				ZeroOcc	AltConf	Trace	
1	А	230	Total 1811	C 1140		O 356	S 11	0	1	0
1	В	230	Total 1763	C 1115		0 344	S 11	0	2	0

Chain	Residue	Modelled	Actual	Comment	Reference
А	-33	MET	-	initiating methionine	UNP P62258
А	-32	GLY	-	expression tag	UNP P62258
А	-31	SER	-	expression tag	UNP P62258
А	-30	SER	-	expression tag	UNP P62258
А	-29	HIS	-	expression tag	UNP P62258
А	-28	HIS	-	expression tag	UNP P62258
А	-27	HIS	-	expression tag	UNP P62258
А	-26	HIS	-	expression tag	UNP P62258
А	-25	HIS	-	expression tag	UNP P62258
А	-24	HIS	-	expression tag	UNP P62258
А	-23	SER	-	expression tag	UNP P62258
А	-22	SER	-	expression tag	UNP P62258
A	-21	GLY	-	expression tag	UNP P62258
А	-20	LEU	-	expression tag	UNP P62258
А	-19	VAL	-	expression tag	UNP P62258
А	-18	PRO	-	expression tag	UNP P62258
А	-17	ARG	-	expression tag	UNP P62258
A	-16	GLY	-	expression tag	UNP P62258
А	-15	SER	-	expression tag	UNP P62258
А	-14	HIS	-	expression tag	UNP P62258
А	-13	MET	-	expression tag	UNP P62258
А	-12	ALA	-	expression tag	UNP P62258
А	-11	SER	-	expression tag	UNP P62258
А	-10	MET	-	expression tag	UNP P62258
А	-9	THR	-	expression tag	UNP P62258

There are 68 discrepancies between the modelled and reference sequences:

Continued on next page...



7	റാററ	
- (COL	

ChainResidueModelledActualCommentReferenceA-8GLY-expression tagUNP P62258A-6GLN-expression tagUNP P62258A-5GLN-expression tagUNP P62258A-5GLN-expression tagUNP P62258A-4MET-expression tagUNP P62258A-3GLY-expression tagUNP P62258A-2ARG-expression tagUNP P62258A-1GLY-expression tagUNP P62258B-30SER-expression tagUNP P62258B-31SER-expression tagUNP P62258B-31SER-expression tagUNP P62258B-30SER-expression tagUNP P62258B-30SER-expression tagUNP P62258B-30SER-expression tagUNP P62258B-22HIS-expression tagUNP P62258B-26HIS-expression tagUNP P62258B-27HIS-expression tagUNP P62258B-28HIS-expression tagUNP P62258B-29SER-expression tagUNP P62258B-20LEU-expression tagUNP P62258B-21SER <td< th=""><th></th><th colspan="9">Continued from previous page</th></td<>		Continued from previous page								
$ \begin{array}{c ccccccccccccccccccccccccccccccccccc$	Chain	Residue	Modelled	Actual	Comment	Reference				
A-6GLN-expression tagUNP P62258A-5GLN-expression tagUNP P62258A-3GLY-expression tagUNP P62258A-2ARG-expression tagUNP P62258A-1GLY-expression tagUNP P62258A-1GLY-expression tagUNP P62258A-1GLY-expression tagUNP P62258B-33MET-initiating methionineUNP P62258B-32GLY-expression tagUNP P62258B-31SER-expression tagUNP P62258B-30SER-expression tagUNP P62258B-29HIS-expression tagUNP P62258B-29HIS-expression tagUNP P62258B-27HIS-expression tagUNP P62258B-26HIS-expression tagUNP P62258B-25HIS-expression tagUNP P62258B-24HIS-expression tagUNP P62258B-23SER-expression tagUNP P62258B-21GLY-expression tagUNP P62258B-21GLY-expression tagUNP P62258B-18PRO-expression tagUNP P62258B-19VAL	А	-8	GLY	-	expression tag	UNP P62258				
A-5GLN-expression tagUNP P62258A-4MET-expression tagUNP P62258A-3GLY-expression tagUNP P62258A-2ARG-expression tagUNP P62258A-1GLY-expression tagUNP P62258A0SER-expression tagUNP P62258B-33MET-initiating methionineUNP P62258B-32GLY-expression tagUNP P62258B-31SER-expression tagUNP P62258B-30SER-expression tagUNP P62258B-29HIS-expression tagUNP P62258B-29HIS-expression tagUNP P62258B-29HIS-expression tagUNP P62258B-27HIS-expression tagUNP P62258B-26HIS-expression tagUNP P62258B-23SER-expression tagUNP P62258B-21GLY-expression tagUNP P62258B-22SER-expression tagUNP P62258B-21GLY-expression tagUNP P62258B-11GLY-expression tagUNP P62258B-12ALA-expression tagUNP P62258B-13MET	А	-7	GLY	-	expression tag	UNP P62258				
A-4MET-expression tagUNP P62258A-3GLY-expression tagUNP P62258A-2ARG-expression tagUNP P62258A-1GLY-expression tagUNP P62258B-33MET-initiating methionineUNP P62258B-32GLY-expression tagUNP P62258B-31SER-expression tagUNP P62258B-30SER-expression tagUNP P62258B-29HIS-expression tagUNP P62258B-27HIS-expression tagUNP P62258B-26HIS-expression tagUNP P62258B-26HIS-expression tagUNP P62258B-26HIS-expression tagUNP P62258B-23SER-expression tagUNP P62258B-24HIS-expression tagUNP P62258B-22SER-expression tagUNP P62258B-21GLY-expression tagUNP P62258B-22SER-expression tagUNP P62258B-12GLY-expression tagUNP P62258B-13MET-expression tagUNP P62258B-16GLY-expression tagUNP P62258B-16GLY<	А	-6	GLN	-	expression tag	UNP P62258				
A-3GLY-expression tagUNP P62258A-2ARG-expression tagUNP P62258A-1GLY-expression tagUNP P62258B-33MET-initiating methionineUNP P62258B-32GLY-expression tagUNP P62258B-31SER-expression tagUNP P62258B-30SER-expression tagUNP P62258B-30SER-expression tagUNP P62258B-28HIS-expression tagUNP P62258B-27HIS-expression tagUNP P62258B-26HIS-expression tagUNP P62258B-25HIS-expression tagUNP P62258B-22HIS-expression tagUNP P62258B-23SER-expression tagUNP P62258B-22SER-expression tagUNP P62258B-21GLY-expression tagUNP P62258B-21GLY-expression tagUNP P62258B-16GLY-expression tagUNP P62258B-16GLY-expression tagUNP P62258B-11SER-expression tagUNP P62258B-12ALA-expression tagUNP P62258B-11SER	А	-5	GLN	-	expression tag	UNP P62258				
A-2ARG-expression tagUNP P62258A-1GLY-expression tagUNP P62258A0SER-expression tagUNP P62258B-33MET-initiating methionineUNP P62258B-32GLY-expression tagUNP P62258B-31SER-expression tagUNP P62258B-30SER-expression tagUNP P62258B-29HIS-expression tagUNP P62258B-27HIS-expression tagUNP P62258B-26HIS-expression tagUNP P62258B-27HIS-expression tagUNP P62258B-26HIS-expression tagUNP P62258B-21HIS-expression tagUNP P62258B-22SER-expression tagUNP P62258B-21GLY-expression tagUNP P62258B-21GLY-expression tagUNP P62258B-19VAL-expression tagUNP P62258B-19VAL-expression tagUNP P62258B-11ARG-expression tagUNP P62258B-16GLY-expression tagUNP P62258B-11ARG-expression tagUNP P62258B-12ALA<	А	-4	MET	-	expression tag	UNP P62258				
A-1 GIY -expression tagUNP P62258A0SER-expression tagUNP P62258B-33MET-initiating methionineUNP P62258B-31SER-expression tagUNP P62258B-31SER-expression tagUNP P62258B-30SER-expression tagUNP P62258B-29HIS-expression tagUNP P62258B-28HIS-expression tagUNP P62258B-27HIS-expression tagUNP P62258B-26HIS-expression tagUNP P62258B-25HIS-expression tagUNP P62258B-24HIS-expression tagUNP P62258B-23SER-expression tagUNP P62258B-21GLY-expression tagUNP P62258B-21GLY-expression tagUNP P62258B-21GLY-expression tagUNP P62258B-19VAL-expression tagUNP P62258B-19VAL-expression tagUNP P62258B-16GLY-expression tagUNP P62258B-16GLY-expression tagUNP P62258B-11SER-expression tagUNP P62258B-12ALA <td>А</td> <td>-3</td> <td>GLY</td> <td>-</td> <td>expression tag</td> <td>UNP P62258</td>	А	-3	GLY	-	expression tag	UNP P62258				
A0SER-expression tagUNP P62258B-33MET-initiating methionineUNP P62258B-32GLY-expression tagUNP P62258B-31SER-expression tagUNP P62258B-30SER-expression tagUNP P62258B-29HIS-expression tagUNP P62258B-29HIS-expression tagUNP P62258B-27HIS-expression tagUNP P62258B-26HIS-expression tagUNP P62258B-25HIS-expression tagUNP P62258B-24HIS-expression tagUNP P62258B-23SER-expression tagUNP P62258B-21GLY-expression tagUNP P62258B-22SER-expression tagUNP P62258B-21GLY-expression tagUNP P62258B-19VAL-expression tagUNP P62258B-18PRO-expression tagUNP P62258B-16GLY-expression tagUNP P62258B-16GLY-expression tagUNP P62258B-16GLY-expression tagUNP P62258B-11SER-expression tagUNP P62258B-11SER <td>А</td> <td>-2</td> <td>ARG</td> <td>-</td> <td>expression tag</td> <td>UNP P62258</td>	А	-2	ARG	-	expression tag	UNP P62258				
B-33MET-initiating methionineUNP P62258B-32GLY-expression tagUNP P62258B-31SER-expression tagUNP P62258B-30SER-expression tagUNP P62258B-29HIS-expression tagUNP P62258B-29HIS-expression tagUNP P62258B-28HIS-expression tagUNP P62258B-26HIS-expression tagUNP P62258B-25HIS-expression tagUNP P62258B-24HIS-expression tagUNP P62258B-23SER-expression tagUNP P62258B-21GLY-expression tagUNP P62258B-21GLY-expression tagUNP P62258B-21GLY-expression tagUNP P62258B-19VAL-expression tagUNP P62258B-18PRO-expression tagUNP P62258B-16GLY-expression tagUNP P62258B-16GLY-expression tagUNP P62258B-11SER-expression tagUNP P62258B-13MET-expression tagUNP P62258B-10MET-expression tagUNP P62258B-10MET </td <td>А</td> <td>-1</td> <td>GLY</td> <td>-</td> <td>expression tag</td> <td>UNP P62258</td>	А	-1	GLY	-	expression tag	UNP P62258				
B -32 GLY $-$ expression tagUNP P62258B -31 SER $-$ expression tagUNP P62258B -30 SER $-$ expression tagUNP P62258B -29 HIS $-$ expression tagUNP P62258B -29 HIS $-$ expression tagUNP P62258B -26 HIS $-$ expression tagUNP P62258B -22 HIS $-$ expression tagUNP P62258B -23 SER $-$ expression tagUNP P62258B -22 SER $-$ expression tagUNP P62258B -21 GLY $-$ expression tagUNP P62258B -10 VAL $-$ expression tagUNP P62258B -16 GLY $-$ expression tagUNP P62258B -16 GLY $-$ expression tagUNP P62258B -11 SER $-$ expression tagUNP P62258B -11 SER $-$ expression tagUNP P62258B -12 ALA $-$ expression tagUNP P62258B -10 MET $-$ <td< td=""><td>A</td><td>0</td><td>SER</td><td>-</td><td>expression tag</td><td>UNP P62258</td></td<>	A	0	SER	-	expression tag	UNP P62258				
$ \begin{array}{c c c c c c c c c c c c c c c c c c c $	В	-33	MET	-	initiating methionine	UNP P62258				
B-30SER-expression tagUNP P62258B-29HIS-expression tagUNP P62258B-28HIS-expression tagUNP P62258B-27HIS-expression tagUNP P62258B-26HIS-expression tagUNP P62258B-26HIS-expression tagUNP P62258B-25HIS-expression tagUNP P62258B-23SER-expression tagUNP P62258B-21GLY-expression tagUNP P62258B-22SER-expression tagUNP P62258B-20LEU-expression tagUNP P62258B-10VAL-expression tagUNP P62258B-16GLY-expression tagUNP P62258B-16GLY-expression tagUNP P62258B-16GLY-expression tagUNP P62258B-11SER-expression tagUNP P62258B-12ALA-expression tagUNP P62258B-11SER-expression tagUNP P62258B-11SER-expression tagUNP P62258B-12ALA-expression tagUNP P62258B-11SER-expression tagUNP P62258B-10MET	В	-32	GLY	-	expression tag	UNP P62258				
B-29HIS-expression tagUNP P62258B-28HIS-expression tagUNP P62258B-27HIS-expression tagUNP P62258B-26HIS-expression tagUNP P62258B-25HIS-expression tagUNP P62258B-23SER-expression tagUNP P62258B-22SER-expression tagUNP P62258B-21GLY-expression tagUNP P62258B-20LEU-expression tagUNP P62258B-19VAL-expression tagUNP P62258B-18PRO-expression tagUNP P62258B-16GLY-expression tagUNP P62258B-16GLY-expression tagUNP P62258B-11SER-expression tagUNP P62258B-12ALA-expression tagUNP P62258B-11SER-expression tagUNP P62258B-10MET-expression tagUNP P62258B-10MET-expression tagUNP P62258B-10MET-expression tagUNP P62258B-3GLY-expression tagUNP P62258B-3GLY-expression tagUNP P62258B-10MET-<	В	-31	SER	-	expression tag	UNP P62258				
B -28 HIS $-$ expression tagUNP P62258B -27 HIS $-$ expression tagUNP P62258B -26 HIS $-$ expression tagUNP P62258B -25 HIS $-$ expression tagUNP P62258B -23 SER $-$ expression tagUNP P62258B -23 SER $-$ expression tagUNP P62258B -22 SER $-$ expression tagUNP P62258B -22 SER $-$ expression tagUNP P62258B -21 GLY $-$ expression tagUNP P62258B -20 LEU $-$ expression tagUNP P62258B -19 VAL $-$ expression tagUNP P62258B -19 VAL $-$ expression tagUNP P62258B -16 GLY $-$ expression tagUNP P62258B -16 GLY $-$ expression tagUNP P62258B -16 GLY $-$ expression tagUNP P62258B -11 MET $-$ expression tagUNP P62258B -11 SER $-$ expression tagUNP P62258B -10 MET $-$ expression tagUNP P62258B -11 SER $-$ expression tagUNP P62258B -10 MET $-$ expression tagUNP P62258B -9 THR $-$ ex	В	-30	SER	-	expression tag	UNP P62258				
B -27 HIS $-$ expression tagUNP P62258B -26 HIS $-$ expression tagUNP P62258B -25 HIS $-$ expression tagUNP P62258B -23 SER $-$ expression tagUNP P62258B -22 SER $-$ expression tagUNP P62258B -22 SER $-$ expression tagUNP P62258B -22 SER $-$ expression tagUNP P62258B -21 GLY $-$ expression tagUNP P62258B -20 LEU $-$ expression tagUNP P62258B -19 VAL $-$ expression tagUNP P62258B -19 VAL $-$ expression tagUNP P62258B -16 GLY $-$ expression tagUNP P62258B -16 GLY $-$ expression tagUNP P62258B -16 GLY $-$ expression tagUNP P62258B -11 MET $-$ expression tagUNP P62258B -11 MET $-$ expression tagUNP P62258B -11 SER $-$ expression tagUNP P62258B -9 THR $-$ expression tagUNP P62258B -9 THR $-$ expression tagUNP P62258B -7 GLY $-$ expression tagUNP P62258B -6 GLN $-$ expre	В	-29	HIS	-	expression tag	UNP P62258				
B-26HIS-expression tagUNP P62258B-25HIS-expression tagUNP P62258B-23SER-expression tagUNP P62258B-23SER-expression tagUNP P62258B-22SER-expression tagUNP P62258B-21GLY-expression tagUNP P62258B-20LEU-expression tagUNP P62258B-19VAL-expression tagUNP P62258B-17ARG-expression tagUNP P62258B-16GLY-expression tagUNP P62258B-16GLY-expression tagUNP P62258B-11SER-expression tagUNP P62258B-12ALA-expression tagUNP P62258B-11SER-expression tagUNP P62258B-10MET-expression tagUNP P62258B-10MET-expression tagUNP P62258B-7GLY-expression tagUNP P62258B-7GLY-expression tagUNP P62258B-7GLY-expression tagUNP P62258B-3GLY-expression tagUNP P62258B-3GLY-expression tagUNP P62258B-6GLN-	В	-28	HIS	-	expression tag	UNP P62258				
B -25 HIS $-$ expression tagUNP P62258B -24 HIS $-$ expression tagUNP P62258B -23 SER $-$ expression tagUNP P62258B -22 SER $-$ expression tagUNP P62258B -21 GLY $-$ expression tagUNP P62258B -20 LEU $-$ expression tagUNP P62258B -19 VAL $-$ expression tagUNP P62258B -19 VAL $-$ expression tagUNP P62258B -16 GLY $-$ expression tagUNP P62258B -11 SER $-$ expression tagUNP P62258B -11 SER $-$ expression tagUNP P62258B -11 SER $-$ expression tagUNP P62258B -10 MET $-$ expression tagUNP P62258B -7 GLY $-$ expression tagUNP P62258B -7 GLY $-$ expression tagUNP P62258B -6 GLN $-$ expression tagUNP P62258B -5 GLN $-$ expression tagUNP P62258B -5 GLN $-$ expres	В	-27	HIS	-	expression tag	UNP P62258				
B -24 HIS $-$ expression tagUNP P62258B -23 SER $-$ expression tagUNP P62258B -22 SER $-$ expression tagUNP P62258B -21 GLY $-$ expression tagUNP P62258B -20 LEU $-$ expression tagUNP P62258B -19 VAL $-$ expression tagUNP P62258B -19 VAL $-$ expression tagUNP P62258B -16 GLY $-$ expression tagUNP P62258B -11 MET $-$ expression tagUNP P62258B -11 MET $-$ expression tagUNP P62258B -11 SER $-$ expression tagUNP P62258B -10 MET $-$ expression tagUNP P62258B -9 THR $-$ expression tagUNP P62258B -7 GLY $-$ expression tagUNP P62258B -6 GLN $-$ expression tagUNP P62258B -5 GLN $-$ expression tagUNP P62258B -3 GLY $-$ expres	В	-26	HIS	-	expression tag	UNP P62258				
B -23 SER $-$ expression tagUNP P62258B -22 SER $-$ expression tagUNP P62258B -21 GLY $-$ expression tagUNP P62258B -20 LEU $-$ expression tagUNP P62258B -19 VAL $-$ expression tagUNP P62258B -19 VAL $-$ expression tagUNP P62258B -17 ARG $-$ expression tagUNP P62258B -16 GLY $-$ expression tagUNP P62258B -16 GLY $-$ expression tagUNP P62258B -16 GLY $-$ expression tagUNP P62258B -11 SER $-$ expression tagUNP P62258B -11 MET $-$ expression tagUNP P62258B -11 SER $-$ expression tagUNP P62258B -11 SER $-$ expression tagUNP P62258B -11 SER $-$ expression tagUNP P62258B -10 MET $-$ expression tagUNP P62258B -10 MET $-$ expression tagUNP P62258B -7 GLY $-$ expression tagUNP P62258B -6 GLN $-$ expression tagUNP P62258B -5 GLN $-$ expression tagUNP P62258B -5 GLN $-$ expre	В	-25	HIS	-	expression tag	UNP P62258				
B -22 SER $-$ expression tagUNP P62258B -21 GLY $-$ expression tagUNP P62258B -20 LEU $-$ expression tagUNP P62258B -19 VAL $-$ expression tagUNP P62258B -19 VAL $-$ expression tagUNP P62258B -119 VAL $-$ expression tagUNP P62258B -16 GLY $-$ expression tagUNP P62258B -11 MET $-$ expression tagUNP P62258B -12 ALA $-$ expression tagUNP P62258B -11 SER $-$ expression tagUNP P62258B -11 SER $-$ expression tagUNP P62258B -10 MET $-$ expression tagUNP P62258B -9 THR $-$ expression tagUNP P62258B -7 GLY $-$ expression tagUNP P62258B -6 GLN $-$ expression tagUNP P62258B -5 GLN $-$ expression tagUNP P62258B -3 GLY $-$ expression tagUNP P62258B -3 GLN $-$ expres	В	-24	HIS	_	expression tag	UNP P62258				
B-21 GLY -expression tagUNP P62258B-20LEU-expression tagUNP P62258B-19VAL-expression tagUNP P62258B-18PRO-expression tagUNP P62258B-17ARG-expression tagUNP P62258B-16GLY-expression tagUNP P62258B-16GLY-expression tagUNP P62258B-15SER-expression tagUNP P62258B-13MET-expression tagUNP P62258B-11SER-expression tagUNP P62258B-11SER-expression tagUNP P62258B-10MET-expression tagUNP P62258B-10MET-expression tagUNP P62258B-10MET-expression tagUNP P62258B-10MET-expression tagUNP P62258B-5GLY-expression tagUNP P62258B-6GLN-expression tagUNP P62258B-5GLN-expression tagUNP P62258B-3GLY-expression tagUNP P62258B-3GLY-expression tagUNP P62258B-2ARG-expression tagUNP P62258	В	-23	SER	-	expression tag	UNP P62258				
B -20 LEU $-$ expression tagUNP P62258B -19 VAL $-$ expression tagUNP P62258B -18 PRO $-$ expression tagUNP P62258B -18 PRO $-$ expression tagUNP P62258B -17 ARG $-$ expression tagUNP P62258B -16 GLY $-$ expression tagUNP P62258B -16 GLY $-$ expression tagUNP P62258B -15 SER $-$ expression tagUNP P62258B -11 MET $-$ expression tagUNP P62258B -12 ALA $-$ expression tagUNP P62258B -11 SER $-$ expression tagUNP P62258B -10 MET $-$ expression tagUNP P62258B -9 THR $-$ expression tagUNP P62258B -9 THR $-$ expression tagUNP P62258B -7 GLY $-$ expression tagUNP P62258B -6 GLN $-$ expression tagUNP P62258B -6 GLN $-$ expression tagUNP P62258B -4 MET $-$ expression tagUNP P62258B -3 GLY $-$ expression tagUNP P62258B -3 GLY $-$ expression tagUNP P62258B -2 ARG $-$ expression	В	-22	SER	-	expression tag	UNP P62258				
B-19VAL-expression tagUNP P62258B-18PRO-expression tagUNP P62258B-17ARG-expression tagUNP P62258B-16GLY-expression tagUNP P62258B-15SER-expression tagUNP P62258B-14HIS-expression tagUNP P62258B-13MET-expression tagUNP P62258B-11SER-expression tagUNP P62258B-11SER-expression tagUNP P62258B-10MET-expression tagUNP P62258B-9THR-expression tagUNP P62258B-9THR-expression tagUNP P62258B-7GLY-expression tagUNP P62258B-7GLY-expression tagUNP P62258B-7GLN-expression tagUNP P62258B-6GLN-expression tagUNP P62258B-5GLN-expression tagUNP P62258B-3GLY-expression tagUNP P62258B-2ARG-expression tagUNP P62258	В	-21	GLY	_	expression tag	UNP P62258				
B-18PRO-expression tagUNP P62258B-17ARG-expression tagUNP P62258B-16GLY-expression tagUNP P62258B-15SER-expression tagUNP P62258B-14HIS-expression tagUNP P62258B-13MET-expression tagUNP P62258B-12ALA-expression tagUNP P62258B-11SER-expression tagUNP P62258B-10MET-expression tagUNP P62258B-10MET-expression tagUNP P62258B-10MET-expression tagUNP P62258B-10MET-expression tagUNP P62258B-10MET-expression tagUNP P62258B-3GLY-expression tagUNP P62258B-6GLN-expression tagUNP P62258B-5GLN-expression tagUNP P62258B-4MET-expression tagUNP P62258B-3GLY-expression tagUNP P62258B-2ARG-expression tagUNP P62258	В	-20	LEU	-	expression tag	UNP P62258				
B -17 ARG $-$ expression tagUNP P62258B -16 GLY $-$ expression tagUNP P62258B -15 SER $-$ expression tagUNP P62258B -14 HIS $-$ expression tagUNP P62258B -14 HIS $-$ expression tagUNP P62258B -14 HIS $-$ expression tagUNP P62258B -11 MET $-$ expression tagUNP P62258B -11 SER $-$ expression tagUNP P62258B -10 MET $-$ expression tagUNP P62258B -10 MET $-$ expression tagUNP P62258B -9 THR $-$ expression tagUNP P62258B -9 THR $-$ expression tagUNP P62258B -7 GLY $-$ expression tagUNP P62258B -6 GLN $-$ expression tagUNP P62258B -5 GLN $-$ expression tagUNP P62258B -3 GLY $-$ expression tagUNP P62258B -3 GLY $-$ expression tagUNP P62258B -3 GLY $-$ expression tagUNP P62258B -2 ARG $-$ expression tagUNP P62258	В	-19	VAL	-	expression tag	UNP P62258				
B -16 GLY $ expression tag$ $UNP P62258$ B -15 SER $ expression tag$ $UNP P62258$ B -14 HIS $ expression tag$ $UNP P62258$ B -13 MET $ expression tag$ $UNP P62258$ B -13 MET $ expression tag$ $UNP P62258$ B -12 ALA $ expression tag$ $UNP P62258$ B -11 SER $ expression tag$ $UNP P62258$ B -10 MET $ expression tag$ $UNP P62258$ B -9 THR $ expression tag$ $UNP P62258$ B -9 THR $ expression tag$ $UNP P62258$ B -9 THR $ expression tag$ $UNP P62258$ B -7 GLY $ expression tag$ $UNP P62258$ B -6 GLN $ expression tag$ $UNP P62258$ B -5 GLN $ expression tag$ $UNP P62258$ B -4 MET $ expression tag$ $UNP P62258$ B -3 GLY $ expression tag$ $UNP P62258$ B -3 GLY $ expression tag$ $UNP P62258$ B -2 ARG $ expression tag$ $UNP P62258$	В	-18	PRO	-	expression tag	UNP P62258				
B-15SER-expression tagUNP P62258B-14HIS-expression tagUNP P62258B-13MET-expression tagUNP P62258B-12ALA-expression tagUNP P62258B-11SER-expression tagUNP P62258B-10MET-expression tagUNP P62258B-10MET-expression tagUNP P62258B-9THR-expression tagUNP P62258B-9THR-expression tagUNP P62258B-7GLY-expression tagUNP P62258B-6GLN-expression tagUNP P62258B-5GLN-expression tagUNP P62258B-3GLY-expression tagUNP P62258B-3GLY-expres	В	-17	ARG	-	expression tag	UNP P62258				
B-14HIS-expression tagUNP P62258B-13MET-expression tagUNP P62258B-12ALA-expression tagUNP P62258B-11SER-expression tagUNP P62258B-10MET-expression tagUNP P62258B-9THR-expression tagUNP P62258B-9THR-expression tagUNP P62258B-7GLY-expression tagUNP P62258B-6GLN-expression tagUNP P62258B-5GLN-expression tagUNP P62258B-3GLY-expression tagUNP P62258B-2ARG-expression tagUNP P62258	В	-16	GLY	-	expression tag	UNP P62258				
B-13MET-expression tagUNP P62258B-12ALA-expression tagUNP P62258B-11SER-expression tagUNP P62258B-10MET-expression tagUNP P62258B-9THR-expression tagUNP P62258B-9THR-expression tagUNP P62258B-8GLY-expression tagUNP P62258B-7GLY-expression tagUNP P62258B-6GLN-expression tagUNP P62258B-5GLN-expression tagUNP P62258B-3GLY-expression tagUNP P62258B-2ARG-expression tagUNP P62258	В	-15	SER	-	expression tag	UNP P62258				
B-12ALA-expression tagUNP P62258B-11SER-expression tagUNP P62258B-10MET-expression tagUNP P62258B-9THR-expression tagUNP P62258B-9THR-expression tagUNP P62258B-8GLY-expression tagUNP P62258B-7GLY-expression tagUNP P62258B-6GLN-expression tagUNP P62258B-5GLN-expression tagUNP P62258B-3GLY-expression tagUNP P62258B-3GLY-expression tagUNP P62258B-3GLY-expression tagUNP P62258B-2ARG-expression tagUNP P62258	В	-14	HIS	-	expression tag	UNP P62258				
B-11SER-expression tagUNP P62258B-10MET-expression tagUNP P62258B-9THR-expression tagUNP P62258B-8GLY-expression tagUNP P62258B-7GLY-expression tagUNP P62258B-6GLN-expression tagUNP P62258B-5GLN-expression tagUNP P62258B-3GLY-expression tagUNP P62258B-3GLY-expression tagUNP P62258B-2ARG-expression tagUNP P62258	В	-13	MET	-	expression tag	UNP P62258				
B-10MET-expression tagUNP P62258B-9THR-expression tagUNP P62258B-8GLY-expression tagUNP P62258B-7GLY-expression tagUNP P62258B-6GLN-expression tagUNP P62258B-5GLN-expression tagUNP P62258B-3GLY-expression tagUNP P62258B-3GLY-expression tagUNP P62258B-3GLY-expression tagUNP P62258B-2ARG-expression tagUNP P62258	В	-12	ALA	-	expression tag	UNP P62258				
B-10MET-expression tagUNP P62258B-9THR-expression tagUNP P62258B-8GLY-expression tagUNP P62258B-7GLY-expression tagUNP P62258B-6GLN-expression tagUNP P62258B-5GLN-expression tagUNP P62258B-5GLN-expression tagUNP P62258B-3GLY-expression tagUNP P62258B-3GLY-expression tagUNP P62258B-2ARG-expression tagUNP P62258	В	-11	SER	-		UNP P62258				
B-8GLY-expression tagUNP P62258B-7GLY-expression tagUNP P62258B-6GLN-expression tagUNP P62258B-5GLN-expression tagUNP P62258B-4MET-expression tagUNP P62258B-3GLY-expression tagUNP P62258B-2ARG-expression tagUNP P62258	В	-10	MET	-	expression tag	UNP P62258				
B-7GLY-expression tagUNP P62258B-6GLN-expression tagUNP P62258B-5GLN-expression tagUNP P62258B-4MET-expression tagUNP P62258B-3GLY-expression tagUNP P62258B-2ARG-expression tagUNP P62258	В	-9	THR	-	expression tag	UNP P62258				
B-7GLY-expression tagUNP P62258B-6GLN-expression tagUNP P62258B-5GLN-expression tagUNP P62258B-4MET-expression tagUNP P62258B-3GLY-expression tagUNP P62258B-2ARG-expression tagUNP P62258	В	-8	GLY	-	- 0	UNP P62258				
B-5GLN-expression tagUNP P62258B-4MET-expression tagUNP P62258B-3GLY-expression tagUNP P62258B-2ARG-expression tagUNP P62258	В	-7	GLY	-	expression tag	UNP P62258				
B-4MET-expression tagUNP P62258B-3GLY-expression tagUNP P62258B-2ARG-expression tagUNP P62258	В	-6	GLN	-	expression tag	UNP P62258				
B-4MET-expression tagUNP P62258B-3GLY-expression tagUNP P62258B-2ARG-expression tagUNP P62258	В	-5	GLN	-	expression tag	UNP P62258				
B-3GLY-expression tagUNP P62258B-2ARG-expression tagUNP P62258	В	-4	MET	-		UNP P62258				
B -2 ARG - expression tag UNP P62258	В	-3		-		UNP P62258				
	В	-2	ARG	-		UNP P62258				
	В	-1		-	• •	UNP P62258				

Continued from previous page...

Continued on next page...



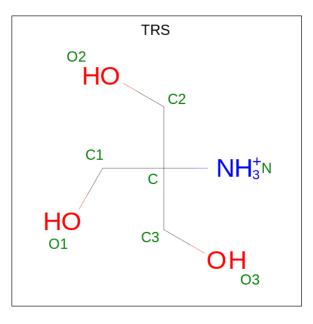
Continued from previous page...

Chain	Residue	Modelled	Actual	Comment	Reference
В	0	SER	-	expression tag	UNP P62258

• Molecule 2 is a protein called 9J10.

Mol	Chain	Residues	Atoms			ZeroOcc	AltConf	Trace		
0	C	6	Total	С	Ν	Ο	Р	0	0	0
	U	0	60	29	17	13	1	0	0	0
0	р	7	Total	С	Ν	Ο	Р	0	0	0
		1	64	31	18	14	1	0	U	U

• Molecule 3 is 2-AMINO-2-HYDROXYMETHYL-PROPANE-1,3-DIOL (three-letter code: TRS) (formula: $C_4H_{12}NO_3$) (labeled as "Ligand of Interest" by depositor).



Mo	l Chair	Residues	A	tor	ns		ZeroOcc	AltConf
3	В	1	Total 8	C 4	N 1	O 3	0	0

• Molecule 4 is water.

Mol	Chain	Residues	Atoms	ZeroOcc	AltConf
4	А	17	Total O 17 17	0	0
4	В	8	Total O 8 8	0	0
4	С	2	Total O 2 2	0	0

Continued on next page...



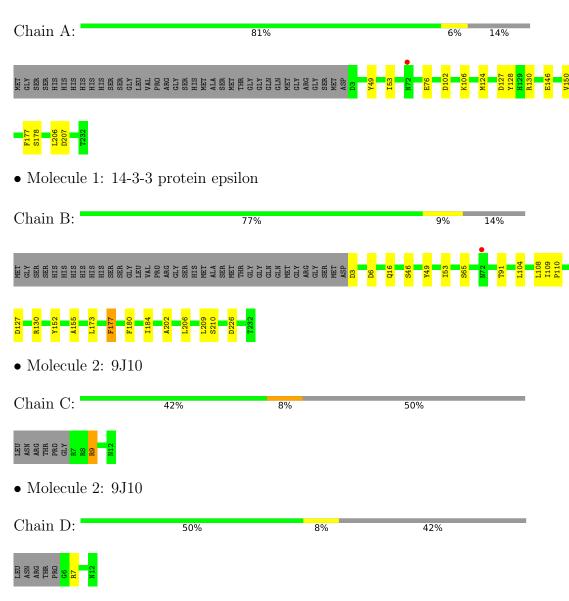
Continued from previous page...

Mol	Chain	Residues	Atoms	ZeroOcc	AltConf
4	D	2	Total O 2 2	0	0



3 Residue-property plots (i)

These plots are drawn for all protein, RNA, DNA and oligosaccharide chains in the entry. The first graphic for a chain summarises the proportions of the various outlier classes displayed in the second graphic. The second graphic shows the sequence view annotated by issues in geometry and electron density. Residues are color-coded according to the number of geometric quality criteria for which they contain at least one outlier: green = 0, yellow = 1, orange = 2 and red = 3 or more. A red dot above a residue indicates a poor fit to the electron density (RSRZ > 2). Stretches of 2 or more consecutive residues without any outlier are shown as a green connector. Residues present in the sample, but not in the model, are shown in grey.



• Molecule 1: 14-3-3 protein epsilon



4 Data and refinement statistics (i)

Property	Value	Source
Space group	P 21 21 21	Depositor
Cell constants	59.47Å 83.35Å 118.81Å	Depositor
a, b, c, α , β , γ	90.00° 90.00° 90.00°	Depositor
Resolution (Å)	30.00 - 3.16	Depositor
Resolution (A)	59.41 - 3.16	EDS
% Data completeness	99.8 (30.00-3.16)	Depositor
(in resolution range)	99.9 (59.41-3.16)	EDS
R _{merge}	(Not available)	Depositor
R _{sym}	0.14	Depositor
$< I/\sigma(I) > 1$	$1.80 (at 3.13 \text{\AA})$	Xtriage
Refinement program	REFMAC 5.8.0257	Depositor
D D.	0.222 , 0.271	Depositor
R, R_{free}	0.226 , 0.272	DCC
R_{free} test set	523 reflections $(4.91%)$	wwPDB-VP
Wilson B-factor $(Å^2)$	67.2	Xtriage
Anisotropy	0.338	Xtriage
Bulk solvent $k_{sol}(e/Å^3)$, $B_{sol}(Å^2)$	0.37, 59.2	EDS
L-test for twinning ²	$ < L >=0.46, < L^2>=0.29$	Xtriage
Estimated twinning fraction	No twinning to report.	Xtriage
F_o, F_c correlation	0.92	EDS
Total number of atoms	3735	wwPDB-VP
Average B, all atoms $(Å^2)$	69.0	wwPDB-VP

Xtriage's analysis on translational NCS is as follows: The largest off-origin peak in the Patterson function is 5.88% of the height of the origin peak. No significant pseudotranslation is detected.

²Theoretical values of $\langle |L| \rangle$, $\langle L^2 \rangle$ for acentric reflections are 0.5, 0.333 respectively for untwinned datasets, and 0.375, 0.2 for perfectly twinned datasets.



¹Intensities estimated from amplitudes.

5 Model quality (i)

5.1 Standard geometry (i)

Bond lengths and bond angles in the following residue types are not validated in this section: TRS, SEP

The Z score for a bond length (or angle) is the number of standard deviations the observed value is removed from the expected value. A bond length (or angle) with |Z| > 5 is considered an outlier worth inspection. RMSZ is the root-mean-square of all Z scores of the bond lengths (or angles).

Mol	Mol Chain		lengths	Bond angles	
	Unam	RMSZ	# Z > 5	RMSZ	# Z > 5
1	А	0.67	0/1843	0.74	0/2491
1	В	0.69	0/1801	0.73	0/2447
2	С	0.56	0/48	0.87	0/58
2	D	0.65	0/52	0.93	0/63
All	All	0.68	0/3744	0.74	0/5059

There are no bond length outliers.

There are no bond angle outliers.

There are no chirality outliers.

There are no planarity outliers.

5.2 Too-close contacts (i)

In the following table, the Non-H and H(model) columns list the number of non-hydrogen atoms and hydrogen atoms in the chain respectively. The H(added) column lists the number of hydrogen atoms added and optimized by MolProbity. The Clashes column lists the number of clashes within the asymmetric unit, whereas Symm-Clashes lists symmetry-related clashes.

Mol	Chain	Non-H	H(model)	H(added)	Clashes	Symm-Clashes
1	А	1811	0	1762	5	0
1	В	1763	0	1661	13	0
2	С	60	0	53	1	0
2	D	64	0	56	0	0
3	В	8	0	12	0	0
4	А	17	0	0	0	0
4	В	8	0	0	0	0
4	С	2	0	0	0	0
4	D	2	0	0	0	0
All	All	3735	0	3544	19	0



The all-atom clashscore is defined as the number of clashes found per 1000 atoms (including hydrogen atoms). The all-atom clashscore for this structure is 3.

The worst 5 of 19 close contacts within the same asymmetric unit are listed below, sorted by their clash magnitude.

Atom-1	Atom-2	Interatomic distance (Å)	Clash overlap (Å)
1:B:202:ALA:O	1:B:206:LEU:HD12	2.02	0.60
1:B:127:ASP:O	1:B:130:ARG:HB3	2.11	0.50
2:C:9:ARG:O	2:C:9:ARG:NE	2.46	0.48
1:B:109:ILE:HB	1:B:110:PRO:HD3	1.98	0.46
1:B:49:TYR:O	1:B:53:ILE:HG22	2.15	0.46

There are no symmetry-related clashes.

5.3 Torsion angles (i)

5.3.1 Protein backbone (i)

In the following table, the Percentiles column shows the percent Ramachandran outliers of the chain as a percentile score with respect to all X-ray entries followed by that with respect to entries of similar resolution.

The Analysed column shows the number of residues for which the backbone conformation was analysed, and the total number of residues.

Mol	Chain	Analysed	Favoured	Allowed	Outliers	Percentiles
1	А	229/266~(86%)	214 (93%)	15~(7%)	0	100 100
1	В	230/266~(86%)	220 (96%)	10 (4%)	0	100 100
2	С	3/12~(25%)	2~(67%)	1 (33%)	0	100 100
2	D	4/12~(33%)	3~(75%)	1 (25%)	0	100 100
All	All	466/556~(84%)	439~(94%)	27~(6%)	0	100 100

There are no Ramachandran outliers to report.

5.3.2 Protein sidechains (i)

In the following table, the Percentiles column shows the percent side chain outliers of the chain as a percentile score with respect to all X-ray entries followed by that with respect to entries of similar resolution.

The Analysed column shows the number of residues for which the sidechain conformation was analysed, and the total number of residues.



Mol	Chain	Analysed	d Rotameric Outliers		Percentiles		
1	А	189/226~(84%)	184 (97%)	5(3%)	46	74	
1	В	175/226 (77%)	168 (96%)	7 (4%)	31	64	
2	С	5/10~(50%)	4 (80%)	1 (20%)	1	6	
2	D	5/10~(50%)	4 (80%)	1 (20%)	1	6	
All	All	374/472~(79%)	360~(96%)	14 (4%)	33	66	

5 of 14 residues with a non-rotameric side chain are listed below:

Mol	Chain	Res	Type
1	В	91	THR
1	В	177	PHE
2	D	7	ARG
1	В	226	ASP
2	С	9	ARG

Sometimes sidechains can be flipped to improve hydrogen bonding and reduce clashes. All (4) such sidechains are listed below:

Mol	Chain	Res	Type
1	А	147	ASN
1	В	16	GLN
1	В	51	ASN
2	D	10	ASN

5.3.3 RNA (i)

There are no RNA molecules in this entry.

5.4 Non-standard residues in protein, DNA, RNA chains (i)

2 non-standard protein/DNA/RNA residues are modelled in this entry.

In the following table, the Counts columns list the number of bonds (or angles) for which Mogul statistics could be retrieved, the number of bonds (or angles) that are observed in the model and the number of bonds (or angles) that are defined in the Chemical Component Dictionary. The Link column lists molecule types, if any, to which the group is linked. The Z score for a bond length (or angle) is the number of standard deviations the observed value is removed from the expected value. A bond length (or angle) with |Z| > 2 is considered an outlier worth inspection. RMSZ is the root-mean-square of all Z scores of the bond lengths (or angles).



Mol	Type	Chain	Res	Link	B	ond leng	$_{ m gths}$	B	ond ang	gles
IVIOI	туре	Unam	nes	LIIIK	Counts	RMSZ	# Z > 2	Counts	RMSZ	# Z >2
2	SEP	D	11	2	8,9,10	0.59	0	8,12,14	0.67	0
2	SEP	С	11	2	8,9,10	0.67	0	8,12,14	0.61	0

In the following table, the Chirals column lists the number of chiral outliers, the number of chiral centers analysed, the number of these observed in the model and the number defined in the Chemical Component Dictionary. Similar counts are reported in the Torsion and Rings columns. '-' means no outliers of that kind were identified.

Mol	Type	Chain	Res	Link	Chirals	Torsions	Rings
2	SEP	D	11	2	-	3/5/8/10	-
2	SEP	С	11	2	-	2/5/8/10	-

There are no bond length outliers.

There are no bond angle outliers.

There are no chirality outliers.

All (5) torsion outliers are listed below:

Mol	Chain	Res	Type	Atoms
2	D	11	SEP	CB-OG-P-O1P
2	D	11	SEP	CB-OG-P-O2P
2	D	11	SEP	CB-OG-P-O3P
2	С	11	SEP	N-CA-CB-OG
2	С	11	SEP	CB-OG-P-O2P

There are no ring outliers.

No monomer is involved in short contacts.

5.5 Carbohydrates (i)

There are no monosaccharides in this entry.

5.6 Ligand geometry (i)

1 ligand is modelled in this entry.

In the following table, the Counts columns list the number of bonds (or angles) for which Mogul statistics could be retrieved, the number of bonds (or angles) that are observed in the model and the number of bonds (or angles) that are defined in the Chemical Component Dictionary. The Link column lists molecule types, if any, to which the group is linked. The Z score for a bond



length (or angle) is the number of standard deviations the observed value is removed from the expected value. A bond length (or angle) with |Z| > 2 is considered an outlier worth inspection. RMSZ is the root-mean-square of all Z scores of the bond lengths (or angles).

Mol	Type	Chain	Res	es Link	Bond lengths			Bond angles		
WIOI			nes		Counts	RMSZ	# Z >2	Counts	RMSZ	# Z > 2
3	TRS	В	301	-	7,7,7	0.19	0	$9,\!9,\!9$	0.29	0

In the following table, the Chirals column lists the number of chiral outliers, the number of chiral centers analysed, the number of these observed in the model and the number defined in the Chemical Component Dictionary. Similar counts are reported in the Torsion and Rings columns. '-' means no outliers of that kind were identified.

Mol	Type	Chain	Res	Link	Chirals	Torsions	Rings
3	TRS	В	301	-	-	6/9/9/9	-

There are no bond length outliers.

There are no bond angle outliers.

There are no chirality outliers.

5 of 6 torsion outliers are listed below:

Mol	Chain	Res	Type	Atoms
3	В	301	TRS	C1-C-C2-O2
3	В	301	TRS	C3-C-C2-O2
3	В	301	TRS	N-C-C2-O2
3	В	301	TRS	C2-C-C3-O3
3	В	301	TRS	C1-C-C3-O3

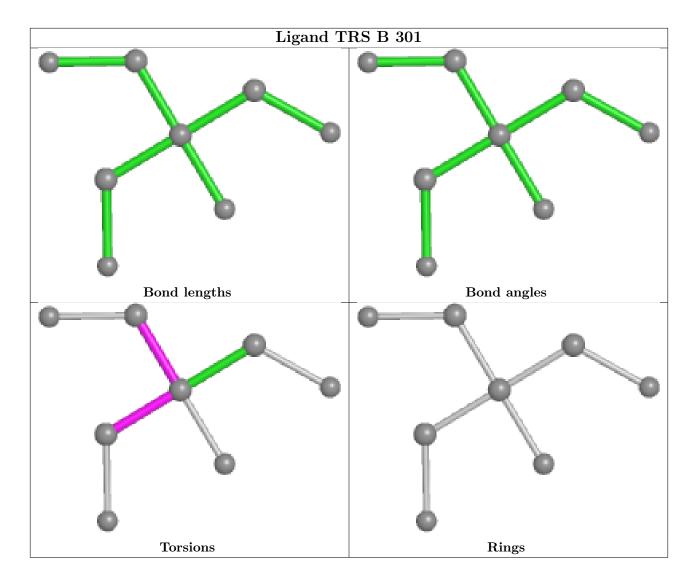
There are no ring outliers.

No monomer is involved in short contacts.

The following is a two-dimensional graphical depiction of Mogul quality analysis of bond lengths, bond angles, torsion angles, and ring geometry for all instances of the Ligand of Interest. In addition, ligands with molecular weight > 250 and outliers as shown on the validation Tables will also be included. For torsion angles, if less then 5% of the Mogul distribution of torsion angles is within 10 degrees of the torsion angle in question, then that torsion angle is considered an outlier. Any bond that is central to one or more torsion angles identified as an outlier by Mogul will be highlighted in the graph. For rings, the root-mean-square deviation (RMSD) between the ring in question and similar rings identified by Mogul is calculated over all ring torsion angles. If the average RMSD is greater than 60 degrees and the minimal RMSD between the ring in question and any Mogul-identified rings is also greater than 60 degrees, then that ring is considered an outlier. The outliers are highlighted in purple. The color gray indicates Mogul did not find sufficient equivalents in the CSD to analyse the geometry.







5.7 Other polymers (i)

There are no such residues in this entry.

5.8 Polymer linkage issues (i)

There are no chain breaks in this entry.



6 Fit of model and data (i)

6.1 Protein, DNA and RNA chains (i)

In the following table, the column labelled '#RSRZ> 2' contains the number (and percentage) of RSRZ outliers, followed by percent RSRZ outliers for the chain as percentile scores relative to all X-ray entries and entries of similar resolution. The OWAB column contains the minimum, median, 95^{th} percentile and maximum values of the occupancy-weighted average B-factor per residue. The column labelled 'Q< 0.9' lists the number of (and percentage) of residues with an average occupancy less than 0.9.

Mol	Chain	Analysed	<RSRZ $>$	# RSRZ > 2	$OWAB(Å^2)$	Q < 0.9
1	А	230/266~(86%)	0.12	1 (0%) 92 89	41, 63, 100, 124	0
1	В	230/266~(86%)	0.05	1 (0%) 92 89	46, 71, 103, 116	0
2	С	5/12~(41%)	0.61	0 100 100	53, 61, 69, 90	0
2	D	6/12~(50%)	0.14	0 100 100	49, 64, 81, 87	0
All	All	471/556~(84%)	0.09	2 (0%) 92 89	41, 67, 103, 124	0

All (2) RSRZ outliers are listed below:

Mol	Chain	Res	Type	RSRZ
1	А	72	ASN	4.8
1	В	72	ASN	3.4

6.2 Non-standard residues in protein, DNA, RNA chains (i)

In the following table, the Atoms column lists the number of modelled atoms in the group and the number defined in the chemical component dictionary. The B-factors column lists the minimum, median, 95^{th} percentile and maximum values of B factors of atoms in the group. The column labelled 'Q< 0.9' lists the number of atoms with occupancy less than 0.9.

Mol	Type	Chain	Res	Atoms	RSCC	RSR	B-factors(Å ²)	Q < 0.9
2	SEP	С	11	10/11	0.95	0.14	45,48,53,53	0
2	SEP	D	11	10/11	0.95	0.17	$53,\!56,\!59,\!59$	0

6.3 Carbohydrates (i)

There are no monosaccharides in this entry.

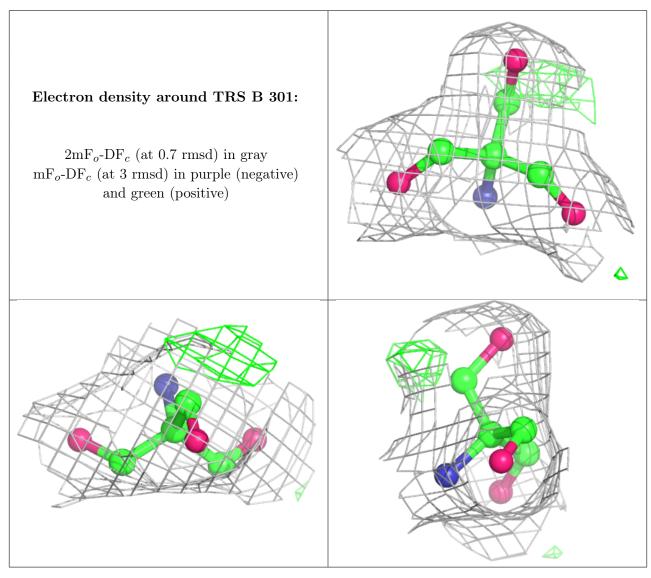


6.4 Ligands (i)

In the following table, the Atoms column lists the number of modelled atoms in the group and the number defined in the chemical component dictionary. The B-factors column lists the minimum, median, 95^{th} percentile and maximum values of B factors of atoms in the group. The column labelled 'Q< 0.9' lists the number of atoms with occupancy less than 0.9.

Mol	Type	Chain	Res	Atoms	RSCC	RSR	$\mathbf{B} ext{-factors}(\mathrm{\AA}^2)$	Q<0.9
3	TRS	В	301	8/8	0.85	0.26	74,78,80,80	0

The following is a graphical depiction of the model fit to experimental electron density of all instances of the Ligand of Interest. In addition, ligands with molecular weight > 250 and outliers as shown on the geometry validation Tables will also be included. Each fit is shown from different orientation to approximate a three-dimensional view.





6.5 Other polymers (i)

There are no such residues in this entry.

